2024 - 2025 Annual Budget Forsyth County, North Carolina

BOARD OF COUNTY COMMISSIONERS



Don L. Martin, Chairman Tobaccoville, N.C.

Gloria D. Whisenhunt, Vice Chair Winston-Salem, N.C.

Dan Besse

Winston-Salem, N.C.

Richard V. Linville Kernersville, N.C.

Tonya D. McDaniel Winston-Salem, N.C.

David R. Plyler Kernersville, N.C. Malishai L. Woodbury Winston-Salem, N.C.

COUNTY OFFICIALS:

J. Dudley Watts, Jr., County Manager Damon L. Sanders-Pratt, Sr., Deputy County Manager Shontell Robinson, Deputy County Manager Ashleigh B. Matthews, Clerk to Board Terri M. Goodman, Chief Financial Officer Bobby F. Kimbrough, Jr., Sheriff Lynne Johnson, Register of Deeds B. Gordon Watkins, III, County Attorney

BUDGET & MANAGEMENT STAFF: Kyle W. Wolf, Director Kimberly A. Busse, Senior Analyst Casey A. Balser, Analyst Iesha L. Carter, Analyst Will H. Fulbright, Analyst Michala S. Westbrook, Analyst

G.F.O.A. DISTINGUISHED BUDGET PRESENTATION AWARD

The Government Finance Officers Association of the United States and Canada (GFOA) presented an Award for Distinguished Budget Presentation to Forsyth County for its annual budget for the fiscal year beginning July 1, 2023.

In order to receive this award, a governmental unit must publish a budget document that meets program criteria as a policy document, as an operating guide, as a financial plan, and as a communications device.

The award is valid for a period of one year only. We believe our current budget continues to conform to program requirements, and we are submitting it to GFOA to determine its eligibility for another award.

This award, along with the Certificate of Achievement for Excellence in Financial Reporting (CAFR), helps Forsyth County present a quality image to bond rating agencies and their outside organizations.



GOVERNMENT FINANCE OFFICERS ASSOCIATION

Distinguished Budget Presentation Award

PRESENTED TO

Forsyth County North Carolina

For the Fiscal Year Beginning

July 01, 2023

Executive Director

Christopher P. Morrill

Table of Contents

READER'S GUIDE

GLOSSARY

BUDGET PREPARATION CALENDAR

BUDGET PROCESS

MANAGER'S MESSAGE

POLICIES AND GOALS	<u>1</u>
MISSION STATEMENT	2
VISION STATEMENT	3
OPERATING POLICES & GOALS	4
FINANCIAL POLICIES AND GOALS	5
FUND BALANCE POLICY	5
REVENUE SPENDING POLICY	6
BASIS OF BUDGETING AND BUDGETARY AMENDMENTS	8
DEBT MANAGEMENT POLICY	9
BALANCED BUDGET POLICY	9
FINANCIAL	10
OVERVIEW OF CHANGES IN REVENUES, EXPENDITURES, & COUNTY DOLLARS	10
SUMMARY OF FY23-24 BUDGET CHANGES	
Revenue Changes	
Expenditure Changes	
FUTURE BUDGET PROJECTIONS	39
ASSUMPTIONS FOR FUTURE BUDGET PROJECTIONS	41
SUMMARY OF ANNUALLY BUDGETED FUNDS	45
STATEMENT OF CHANGES – ALL FUNDS	46
STATEMENT OF CHANGES – GENERAL FUND	47
STATEMENT OF CHANGES – LAW ENFORCEMENT EQUITABLE DISTRIBUTION FUND	50
STATEMENT OF CHANGES – SPECIAL FIRE TAX DISTRICTS	51
STATEMENT OF CHANGES — MOSER BEQUEST FOR THE ELDERLY FUND	52
STATEMENT OF CHANGES – EMERGENCY TELEPHONE SYSTEM FUND	53
GENERAL FUND REVENUE SOURCES & EXPENDITURE USES	54
GENERAL FUND EXPENDITURE BY PARENT LEVEL 2/DEPARTMENT	55
GENERAL FUND REVENUE BY PARENT LEVEL 2/DEPARTMENT	60
GENERAL FUND	62
ORGANIZATIONAL CHART	63
PERSONNEL POSITIONS BY SERVICE AREA	64
Public Safety	68
EMERGENCY MANAGEMENT	69
EMERGENCY SERVICES	70
Sheriff's Office	79

Table of Contents

FAMILY JUSTICE CENTER	82
ENVIRONMENTAL MANAGEMENT	84
Environmental Assistance & Protection	85
Inspections	88
HEALTH SERVICES	89
Animal Shelter	90
Youth Services	92
HEALTH AND HUMAN SERVICES	94
DEPARTMENT OF SOCIAL SERVICES	95
Public Health	98
BEHAVIORAL HEALTH SERVICES	101
EDUCATION	104
FORSYTH TECHNICAL COMMUNITY COLLEGE	105
WINSTON-SALEM/FORSYTH COUNTY SCHOOLS	107
N.C. COOPERATIVE EXTENSION SERVICE	109
CULTURE & RECREATION	111
FORSYTH COUNTY PUBLIC LIBRARIES	112
Parks	114
COMMUNITY & ECONOMIC DEVELOPMENT	117
AIRPORT	118
COMMUNITY AND ECONOMIC DEVELOPMENT	121
CITY/COUNTY PLANNING & DEVELOPMENT	125
ADMINISTRATION & SUPPORT	126
BUDGET & MANAGEMENT	127
FINANCE	129
GENERAL SERVICES	131
Human Resources	134
MIS	136
MapForsyth	138
Purchasing	140
ATTORNEY	141
COUNTY COMMISSIONERS & MANAGER	143
COMMUNICATIONS	145
GENERAL GOVERNMENT	147
BOARD OF ELECTIONS	148
REGISTER OF DEEDS	150
Tax Administration	152
Non-Departmental	154
COMMUNITY GRANTS	156
DEBT SERVICE	158
SPECIAL REVENUE FUNDS	161
PANDEMIC RESPONSE SPECIAL REVENUE FUND	162
EMERGENCY TELEPHONE SYSTEM SPECIAL REVENUE FUND	164
LAW ENFORCEMENT EQUITABLE DISTRIBUTION FUND	166
MOSER BEQUEST FOR CARE OF THE ELDERLY FUND	168
NC OPIOID SETTLEMENT FUND	170
STATE PUBLIC SCHOOL BUILDING CAPITAL FUND	172
SPECIAL FIRE TAX DISTRICT FUND	173
SPECIAL FIRE TAX DISTRICT FUND	173
HOUSING GRANT PROJECT ORDINANCES	174

Table of Contents

CAPITAL PROJECT ORDINANCES	179
2011 LIBRARY BOND CPO	180
2016 KALEIDEUM MUSEUM CPO	181
2016 Schools CPO	182
2016 FTCC CPO	183
2016 PARKS FACILITIES CPO	184
2017 COURT FACILITIES BONDS CPO	185
2017 TANGLEWOOD BUSINESS PARK CPO	186
2018 SMITH REYNOLDS AIRPORT CPO	187
2019 PAY-GO CPO	188
2020 2/3RDS BONDS CPO	189
2020 WS/FC Schools Capital Maintenance 2/3rds Bonds CPO	190
2020 RADIO SYSTEM UPGRADE	191
2020 PAY-GO CPO	192
2021 PAY-GO CPO	193
2022 BELEWS LAKE PARK CPO	194
2022 PAY-GO CPO	195
2023 PAY-Go CPO	196
CAPITAL IMPROVEMENT PLAN	197
Policies & Financial Strategies	197
FINANCING OPTIONS	197
PROPOSED PLAN	198
SUMMARY OF ALL PROJECTS CONSIDERED	200
APPENDICES	201
A Brief History of Forsyth County	201
COUNTY OWNED/LEASED FACILITIES	202
DEMOGRAPHIC STATISTICS	204
PRINCIPAL TAXPAYERS	205
PRINCIPAL EMPLOYERS	206
RATIOS OF OUTSTANDING DEBT BY TYPE	207
DIRECT & OVERLAPPING GOVERNMENTAL ACTIVITIES DEBT	208
PROPERTY ASSESSED VALUES	209
ASSESSED VALUE OF ALL TAXABLE PROPERTY	210
PROPERTY TAX RATES	211
TAX RATE HISTORY	212
PRIVILEGE LICENSES	213
ALTERNATE SERVICE LEVEL OVERVIEW	214
ALTERNATE SERVICE LEVEL REQUESTS	218
FEE SCHEDULE	315
MAP OF FORSYTH COUNTY, NC	336
BUDGET ORDINANCE	

READER'S GUIDE

The Annual Budget Document for Forsyth County is grouped into ten sections, each with a specific theme and purpose. Taken together they comprise a document designed to meet the information needs of all users - from the casual reader to those appraising the financial stability of the County. This Reader's Guide includes a glossary of terms and acronyms used throughout the document.

Manager's Message

The Manager's message describes the objectives for the County based on priorities previously agreed upon by the Board of Commissioners. It covers important issues such as tax rate, budget issues and objectives, changes to the budget, changes in services, fund balance, personnel, schools, and other operating improvements and capital improvements when they are incorporated into the annual budget. Also included are future considerations for issues to be addressed in subsequent budget years.

Policies and Goals

In this section the reader will find the following:

- Policies, Goals and Basis for Future General Fund Budget Projections
- Summary Sheet and Detailed Data for Future General Fund Budget Projections
- County's Mission Statement
- Information on County Government in North Carolina
- County's Vision Statement
- Overall County Goals
- Guiding Principles of WeCare
- Operating Policies and Goals
- Financial Policies and Goals
- Fund Balance Definition
- Basis of Budgeting and Budgetary Amendments
- Debt Management Policies
- Balanced Budget Definition

Financial Section

This section starts with an Overview of Changes in Revenues, Expenditures, and County Dollars for the new fiscal year that focuses primarily on the General Fund. After the overview of changes, readers will find a Summary of Annually Budgeted Funds, followed by a combined summary of all funds. In addition to the General Fund, the County has four annually budgeted special revenue funds.

The Summary of Annually Budgeted Funds provides summary totals for expenditures, revenues and fund balances appropriated for the upcoming budget year. The combined summary of all funds shows revenues by source, expenditures by service area and total commitments and fund balances. This summary sheet is followed by separate sheets for each fund in the same format as the summary.

The next section begins with a one-page summary of revenue sources and expenditure uses. It is followed by descriptions of revenue sources that show history, trends, and projections for the upcoming fiscal year. This is followed by descriptions and trends for expenditure uses.

In order to ensure a consistent format, and to provide a crosswalk between revenues and expenditures, the following reports are also included in this section:

- 1. General Fund expenditures and revenues by Service Area/Department
- 2. General Fund expenditures and revenues by Object Level 1/Department

General Fund

An organization chart shows the relationships between the Board of Commissioners, other related Boards, the County Manager and operating departments in the General Fund.

READER'S GUIDE

Data on personnel positions by service area follows trends in staffing from Prior Year Actual through the Adopted Budget for the new fiscal year.

Summary sheets are included at the beginning of each service area (for example, Public Safety) that show the relative costs for the function compared to the total budget. Overall goals and objectives for the service area are also shown. Service area organization charts and personnel position data are also shown in the summaries.

Sheets are then provided for each County department and joint City-County department. There are separate sheets for thirty-one County departments/cost centers, four joint City-County departments administered by the City of Winston-Salem (Emergency Management, Inspections, Planning, and Purchasing), Forsyth Technical Community College, and Winston-Salem/Forsyth County Schools. The sheets for each department include: a mission statement, budget highlights, performance and workload measures, a program summary, expenditure and revenue data and (with the exception of joint City-County departments) trends for budgeted positions from Prior Year Actual through Adopted.

Special Revenue Funds

The Emergency Telephone System Special Revenue Fund is used to account for the sixty-five cents per month E911 surcharge. The funds are to be used exclusively for costs associated with the Emergency Telephone System.

The **Law Enforcement Equitable Distribution Fund** is used to provide funds from drug seizure revenue for the eradication of drug trafficking in Forsyth County. These monies are to be used exclusively for equipment, personnel, and training as designated by the Sheriff in accordance with Federal law.

One of the County's multi-year special revenue funds is school-related. The sheets for these funds show the projected flow of state and county funds for these projects. The County's match for the **State Public School Building Capital Fund** comes from bond funds and ADM funds rather than the General Fund.

The **Housing GPOs** include transfers from the General Fund for local matching funds, plus expenditures and revenues from various grant-funded housing programs.

The **Special Fire Tax District Fund** is used to account for property tax collections and other revenue sources for distribution to the County's twenty-two fire tax districts and three service districts as well as the County Overlay District. Information is included for each district on the appropriation, fund balance, and tax rate for the current year; the requested and recommended tax rate; and the tax rate revenue, fund balance appropriation, and total appropriation for the new fiscal year.

The **O. Moser Special Revenue Fund** was provided from the estate of Odis Moser to provide assistance and special requests for the elderly population of Forsyth County.

The **North Carolina Opioid Settlement Special Revenue Fund** was adopted by the Board of Commissioners to account for the distribution of proceeds the County will receive as part of a nationwide settlement with opioid manufacturers and pharmaceutical distribution companies to hold them accountable for the opioid epidemic.

Capital Project Ordinances

These are described in detail, showing all revenue sources, the original and current budgets and projected activity for the current year, upcoming year and further into the future. This section concludes the currently established funds in our document. The next section describes projects that are in the planning stages.

<u>Capital Improvements Plan</u>

This section describes projects that are in the **planning** stage. The Capital Improvements Plan is the result of an ongoing process by County officials to assess the need for major capital expenditures, assess the feasibility

READER'S GUIDE

of funding these projects, and establish an orderly plan for implementation. Operating expenses for the General Fund are also shown by project and year on the Annual General Fund Requirements by project and Annual General Fund Requirements by Department sheets.

Projects are distributed through the multi-year plan based on need, and in keeping with the County's debt-ceiling policy. As mentioned above, this section describes projects that are in the **planning** stages while the previous sections describe **established** funds.

Appendices

Historic, financial, demographic and statistical information is included in this section to allow the reader to become more familiar with the assets of Forsyth County. Glossary and Acronyms are included at the end of the Reader's Guide.

Budget Ordinance

The adopted budget ordinance for the County includes revenue and expenditure information for the General Fund, and the annually-budgeted special revenue funds. The ordinance also delineates the authority of the County Manager and Clerk to the Board to enter into certain agreements and perform other specific functions related to the annual budget.

The Ordinance establishes the ad valorem tax levy and license tax levies. Other provisions cover restrictions on contingency funds, compensation/allowances of the County Commissioners, and concerns/restrictions related to Contingency and grantee agencies.

THE BUDGET PROCESS

November/December

The Budget and Management Department prepares budget guidelines and the preparation package that is sent to the departments. The packages are sent to the departments in December and include:

- 1. Cover letter describing the fiscal climate, priorities, major funding issues and budget guidelines for the coming year;
- 2. Percentage changes for utility and telephone costs;
- 3. Longevity and Fringe Benefit information;
- 4. Vehicle mileage rates;
- 5. Schedule showing the dates by which the estimated and requested figures are to be entered into the budget system;
- 6. Space costs for Hall of Justice and Forsyth County Government Center.

January

Departments prepare their requests for new positions and other additional resources and submit these requests to the Budget and Management Department. A position listing is sent to the departments and is updated to show any changes in the distribution of salaries among the department's cost centers. Requested new positions are given position control numbers (PCN) and are added to the requested version of the position listing, only if they will be a part of the Continuation budget.

Budget and Management staff reviews the requests from their assigned departments, asks for additional information as needed, and begins the preliminary recommendation process. Staff frequently does statistical analysis independent of the departments to clarify the need for the additional resources.

The Budget System is updated to show the six month's amended budget, and six month's actual to date figures. The departments run reports with the updated figures and begin the process of entering their estimates into the Budget system.

The Capital Improvement Plan is prepared for the Winter Work Session with the Board of County Commissioners. Forms are requested from the departments for major improvements/additions to their facilities or equipment. These requests are discussed by management staff, and if approved, are put in priority order. The projects are then included in the Capital Improvements Plan by year, along with anticipated operating costs and potential debt service implications, if applicable.

February - March

Current Year Estimates (through 6/30) and Budget Requests (Continuation and Alternate Service Level) are entered into the Budget system by the departments. Supplemental data detailing descriptions and amounts for each Object are submitted to the Budget and Management Department.

The Winter Work Session is held with the County Commissioners, County Manager and management staff. Expenditure and revenue projections and the Capital Improvements Plan are presented for consideration by the Board. Major factors driving the budget are discussed. The Commissioners provide feedback and direction to the County Manager and Staff related to the Board's priorities and preferences for the upcoming budget.

The Budget and Management staff checks the estimates provided by their assigned departments and makes adjustments as needed. Staff enters estimates and requests for Non-Departmental, Special Appropriations, Debt Service, Youth Services, Behavioral Health Services, joint County/City departments and other outside agencies.

Budget requests are discussed with the departments, and Budget staff begins to formulate and enter preliminary recommendations into the Budget System.

Community agencies submit application for county funding. These are due by the end of January.

THE BUDGET PROCESS

March/April

Budget and Management staff completes preliminary recommendations for their assigned departments. Document sheets, an explanation of issues and selected reports and back up material are sent to the County Manager, the Deputy County Manager assigned to the affected department, the Budget Director and the Department Manager in preparation for scheduled budget meetings. Meetings are then held with the County Manager, Deputy County Manager, the Department Manager and key staff, the Budget Director and the Budget Analyst responsible for the given department's preliminary budget recommendations. Issues are discussed and changes made by the County Manager are entered into the system by Budget Staff.

April/May

Winston-Salem/Forsyth County Schools and Forsyth Technical Community College make their budget presentations to the Board of County Commissioners. Detail is provided on their requested funding levels and programs and both respond to questions from the Commissioners on any issues that need clarification.

Final decisions are made for the Continuation Recommended budget and the Manager makes recommendations regarding Alternate Service Level requests. Revenue sources and expenditures are rechecked for accuracy. The recommended tax rate is calculated for the upcoming year. The budget is balanced. Pages for the document are updated through the Continuation Recommend column. Sheets with supporting data are finalized and the Preliminary document is sent to the Print Shop.

May

The Preliminary and Alternate Service Level Documents are formally presented to the Board of Commissioners at their regularly scheduled Thursday afternoon Briefing. The County Manager highlights the Recommended Budget and responds to questions by the Commissioners. Budget Staff attends this meeting to provide backup information if necessary.

A notice for the Public Hearing on the Recommended Budget is printed in local newspapers showing the date, time and location for the meeting.

The Preliminary Budget and Alternate Service Level Documents are placed on the County's website for the public and departments. All Library locations will have access to online or print versions of the document for public viewing.

A Public Hearing is held on a Monday (or Tuesday if a holiday) at a specially scheduled meeting of the County Commissioners for public comment on the upcoming budget. Agencies and individuals express their concerns on issues related to the budget. The Commissioners do not respond to questions or debate the issues at this meeting but listen to the input provided by the community. The Commissioners continue this meeting to the following Thursday in order to adopt the budget.

Workshops are held with the County Commissioners, County Manager, Management Staff, and Budget Staff to discuss the recommended budget. These workshops are on the Tuesday and Wednesday (or Wednesday/Thursday morning if the Memorial Day holiday disrupts the schedule) following the Public Hearing. The Commissioners make their desired adjustments and these changes are entered into the budget system. A new tax rate is calculated and the adopted budget is balanced. A Budget Ordinance is prepared for adoption by the Commissioners at their continued meeting.

June

The adopted Budget Document is finalized, printed, and distributed.

ABC Funds

County share of "profits" received from the local Alcoholic Beverage Control Commission.

Ad Valorem Tax

A tax levied on the assessed value of real estate or personal property also known as the "property tax"

Accounts

County expenditure accounts listed on departmental sheets:

Salaries & Wages

(FT, PT and temporary salaries; overtime; longevity; general adjustments; step adjustments, reclassifications)

Employee Benefits

(life/health/dental insurance; retirement; FICA; separation allowance contribution, employer share of 401K and deferred compensation; unemployment; retiree hospitalization; LEO separation allowance)

Professional Fees

(medical fees; autopsies; laboratory fees; physical, speech & occupational therapist fees; legal, audit and engineering fees; security service & veterinary fees; temporary help-outside agency fees)

Maintenance Service

(elevator maintenance; janitorial, linen/laundry and exterminating service; solid waste disposal; equipment and auto repair; software and communication equipment maintenance)

Rent

(space, equipment, auto and software rental)

Utility Services

(water and sewer)

Construction Services

(contracted buildings and building improvements)

Communications

(telephone and teleprocessing; communication circuits)

Travel

(training & conference; registration & course fees; required travel; personal mileage and parking)

Other Purchased Services

(contract printing; collection costs and book processing; ordinance codification; food services; software licensing fees food stamp and bank service charges; inmate housing; towing charges; advertising; client transportation)

General Supplies

(miscellaneous office supplies; postage; small equipment; janitorial supplies; construction supplies; uniforms; books and subscriptions)

Energy

(electricity; fuel oil; natural gas; gasoline)

Operating Supplies

(auto repair parts; tires; library books and periodicals; audio-visual, software, medical and microfilm supplies)

Inventory Purchases

(merchandise for resale and pharmacy inventory)

Support & Assistance

(public assistance such as Food & Nutrition Services; Work First Assistance; aid to the blind; family planning medical services; adoption assistance payments; emergency assistance; food stamp refunds; court ordered payments; pauper burials; special service expense; JOBS training, support, work-related expense & transportation; foster care payments; special service expense; adult day care; Work First transportation and vendor payments; KBR Trust & Title XX vendor payments; crisis intervention energy assistance

Other General & Administration

(memberships & dues; refunds & releases; informants pay; survivor benefits; legal and costs; rewards and incentives; tuition reimbursement; housing acquisition, construction, deferred payment loans & rehabilitation costs; assessments and property tax; document recording costs; interlibrary loan costs; non-employee expense reimbursements; deferred payment loans; fines & penalties; LSCA, Kiger Fund, Chatham Fund & special gift budget-only accounts)

Vehicles

(trucks & autos; emergency vehicles; motive equipment)

Accounts (Contd.)

Equipment

(equipment and computer software)

Acronyms

ABC - Alcoholic Beverage Control

ACA - Affordable Care Act

ACE - Adult Continuing Education

ADA - Americans with Disabilities Act

ADM - Average Daily Membership

AHEC-NC - Area Health Education Center-North Carolina

AIDS - Acquired Immune Deficiency Syndrome

AOC - Administrative Office of the Courts

ARCA - Addiction Recovery Care Association

ARPA - American Rescue Plan Act

AVL - Automated Vehicle Locator

BABs- Build America Bonds

BCCCP - Breast & Cervical Cancer Control Program

BOCC - Board of County Commissioners

CAD - Computer Aided Dispatch

CANVAS - Community Animal Nuisance Viable Abatement Services

CBA - Community Based Alternatives

CCDF - Child Care Development Fund

CDBG - Community Development Block Grant

CDC - Center for Disease Control

CFR - Crash/Fire/Rescue

CHDLP - Courthouse Debt Leveling Plan

CIP - Capital Improvements Program

COLA - Cost of Living Adjustment

COPS - Certificates of Participation/ or Community Oriented Policing Services

CPI - Consumer Price Index

CPO - Capital Projects Ordinance

CRP - Capital Repair Plan

CPS - Child Protective Services

CRS - Community Rating System

CSHS - Children's Special Health Services

CYO - Current Year Original

DA - District Attorney

DEA - Drug Enforcement Agency

DENR - Department of Environment & Natural Resources

DOJ - Department of Justice

DOT - Department of Transportation

DP - Data Processing

DSS - Department of Social Services

EAP - Environmental Assistance and Protection

EDLP - Education Debt Leveling Plan

EDTAP - Elderly and Disabled Transportation Assistance Program

EMS - Emergency Medical Services

EMT - Emergency Medical Technician

EPA - Environmental Protection Act

ERAP - Emergency Rental Assistance Program

ERP - Enterprise Resource Planning

ESC - Employment Security Commission

FAIR - Feline Assistance Initiatives Response

Acronyms (Contd.)

FAMIS - Financial and Management Information System

FDIC - Federal Deposit Insurance Corporation

FLSA - Fair Labor Standards Act

FT - Full time

FTCC - Forsyth Technical Community College

FY - Fiscal Year

GCC - Governor's Crime Commission

GFOA - Government Finance Officers Association

GHSP - Governor's Highway Safety Program

GIS - Geographic Information System

GPO - Grant Projects Ordinance

GS - General Statute

HAVA - Help America Vote Act

HAZMAT - Hazardous Material

HCCBG - Home and Community Care Block Grant

HCFA - Health Care Financing Agency

HOJ - Hall of Justice

HUD - Housing and Urban Development

HVAC - Heating, Ventilating and Air Conditioning

IDA - Individual Development Account

INS - Immigration & Naturalization Services

IV-D - Child Support

IV-E - Public Assistance Eligible

JAG - Justice Assistance Grant

JCP - Juvenile Crime Prevention

K - Thousand

KBR - Kate Bitting Reynolds Foundation

KVL - Kernersville

LDLP - Library Debt Leveling Plan

LEAF - Let's End Animal Fighting

LEDC - Law Enforcement Detention Center

LEED - Law Enforcement Equitable Distribution Fund

LIEAP - Low Income Energy Assistance Program

LLEBG - Local Law Enforcement Block Grant

LSCA - Library Services Construction Act

LSTA - Library Services Technology Act

LT - Long Term

M/WBE - Minority/Women Based Enterprises

MIS - Management Information Services

MOE – Maintenance of Effort

NACO - National Association of Counties

NC - North Carolina

NC A&T - North Carolina Agriculture & Technical State University

NC DOT W/F - North Carolina Department of Transportation Work First

NCACC - North Carolina Association of County Commissioners

NCEM WMD - North Carolina Emergency Management Weapons of Mass Destruction

NCGS - North Carolina General Statutes

NCHFA - North Carolina Housing Finance Agency

NCPTS - NCACC Collaborative Property Tax System

NCVTS - North Carolina Vehicle Tax System

NESHAP - National Emission Standards for Hazardous Air Pollution

PART - Piedmont Area Regional Transportation

PTRC - Piedmont Triad Regional Council

OPEB - Other Post Employee Benefits

Acronyms (Contd.)

OSHA - Occupational Safety and Health Administration

OVW - Office of Violence Against Women

PC - Personal Computer

PIDLP - Public Improvement Debt Leveling Plan

PT - Part time

PYA - Prior Year Actual

QSCBs - Qualified School Construction Bonds

ROAP - Rural Operating Assistance Program

RJR - R.J. Reynolds Tobacco Company

SCIF - State Capital Infrastructure Fund

SLFRF - State and Local Fiscal Recovery Funds

SMCP State Misdemeanant Confinement Program

SORT - Special Operations Response Team

SOS - Safe on Seven

SSA - Social Services Administration

STD - Sexually Transmitted Disease

SWCD - Soil and Water Conservation District

T/O - "To outside" as in payments to outside agencies

TANF - Temporary Assistance to Needy Families

TANF/WFFA - Temporary Assistance to Needy Families/Work First Family Assistance

TB - Tuberculosis

TFR - Transfer

UCC - Uniform Commercial Code

USDA - United States Department of Agriculture

WFU - Wake Forest University

WIC - Women, Infants & Children Program

W-S - Winston-Salem

WS/FC - Winston-Salem/Forsyth County

WSSU - Winston-Salem State University

YWCA - Young Women's Christian Association

Budget-Related Terms

Appropriation

The legal authorization made by the Board of County Commissioners to departments and agencies of the County to expend certain funds and incur obligations for specific purposes. The appropriations are set for specific time limits in which fund may be expended.

Assessed Valuation

An estimated value placed upon real and personal property by the County Tax Assessing Office as the basis for levying property taxes.

Arbitrage

The ability to invest proceeds from the sale of tax-exempt securities in high yielding taxable securities which results in interest revenue in excess of interest costs.

Budget Calendar

The schedule of key dates or milestones which the County follows in the preparation and adoption of the budget.

Budget Implementation

Adopted budget is rolled into the financial system so that appropriations are in place for the departments to conduct their operations.

Budget Message

The opening section of the budget document which provides the Board of County Commissioners and the public with a general summary of the most important aspects of the budget, changes from the current and previous fiscal years, and the views and recommendations of the County Manager.

Budget Ordinance

The official enactment by the Board of County Commissioners that makes appropriations and levies taxes for the budget year. The ordinance may be in any form that the Board considers most efficient in enabling it to make the fiscal policy decisions embodied therein, but it shall make appropriations by department, functions, or project and show revenues by major source. The Board shall adopt a budget ordinance no earlier than 10 days after the day the budget is presented to the Board and no later than July 1. (See Interim Budget)

Budget Preparation Package

The set of instructions and forms sent by the Budget & Management Office to the departments & agencies of the County for them to prepare their operating budget requests for the upcoming year.

Capital Improvement Program (CIP)

A plan for capital expenditures to be incurred each year over a fixed period of years that sets forth for each capital project; the total estimated cost, the expected beginning and ending date, the amount to be expended in each year, and the method of financing those expenditures, if appropriate. The Plan also provides for any related increased/decreased General Fund operating expenses which may be incurred as a result of implementing the project.

Capital Assets

Assets with an initial, individual cost of \$20,000 or more for buildings, building improvement and improvements other than buildings; and \$5,000 or more and an estimated useful life of more than three years for all other assets.

Capital Outlay

The cost for acquisition, construction, improvement, replacement, or renovation of land, structures and improvements thereon. (Expenditures to replace parts or otherwise to restore assets to their previously efficient operating condition, are regarded as repairs.) Equipment is physical property, other than land and buildings, having a useful life of more than three years and a cost of \$5,000 or more.

Contingency

A budgetary account set aside for emergencies or unforeseen expenditures.

Cost Sharing Data

Cost Sharing Data is used as a management tool to capture the value of labor, materials and overhead for services that are provided to County departments by other County departments. Examples are grounds maintenance & management information services. These entries do not constitute actual appropriations of funds. Contra Expenses are the negative or offsetting entries that are included in the budget of the department that provides the service. Cost Sharing Expenses are the entries shown in the budgets of the departments that receive the service, and are offset by negative entries in the provider department's budget as described above.

Current Year Estimates

Projected Estimates for amounts to be expended by the end of the fiscal year (June 30) made as of March 30.

Debt Service

The County's obligation to pay the principal, interest, and related fees on the indebtedness of the County for existing bonds, notes, or installment purchases according to a pre-determined payment schedule.

Encumbrance

An amount of money committed and set aside, but not yet expended, for the purchase of a specific good or service.

Fund Balance

The equity (excess of assets over liabilities) in a governmental fund.

General Fund

The fund used to account for all activities of a government except those required to be accounted for in another fund. It is the general operating fund of the County.

Grant

A contribution of assets (usually cash) by one governmental unit or other organization to another. Typically, these contributions are made to local governments from the State and Federal governments or local foundations. Grants are usually made for specified purposes.

Intangible Taxes

Taxes that were levied and collected by the State on certain personal property on behalf of local governments. The proceeds were distributed to the County and all municipalities within the County. Since the tax was repealed, the State payments in lieu of the taxes are shown.

Interfund Transfers

Amounts transferred from one fund to another.

Interim Budget

If the adoption of the budget ordinance is delayed until after July 1, the governing board shall make interim appropriation for the purpose of paying salaries, debt service, and the usual and ordinary expenses of the local government for the interval between the beginning of the budget year and the adoption of the budget ordinance.

Modified Accrual

The County follows the modified accrual basis of accounting for all funds, under which revenues are recorded as the amount becomes susceptible to accrual by becoming measurable and available to pay current period liabilities. Expenditures, other than interest on general long-term obligations and vacation pay are recorded when the liability is incurred, if measurable. Interest on general long-term obligations is recorded when due. In applying the susceptible to accrual concept to intergovernmental revenues, the legal and contractual requirements of the numerous individual programs are used as guidance. There are, however, essentially two types of these revenues. In one, monies must be expended on the specific purpose or project before any amount will be reimbursed to the County; therefore, revenues are recognized based upon the expenditures recorded. In the other, monies are virtually unrestricted as to purpose of expenditure & are usually revocable only for failure to comply with prescribed compliance requirements. These resources are reflected as revenues at the time of receipt or earlier if the susceptible to accrual criteria are met.

Charges for services (other than health-related) and intangibles and sales taxes are recorded as revenues when received in cash because they are generally not measurable until actually received. Interest on investments is recorded as earned since it is both measurable and available.

Occupancy Tax

A percentage tax levied by the Board of Commissioners on certain accommodations, the proceeds of which are appropriated to the Tourism Development Authority.

OPEB - Other Post Employment Benefit

Trust fund that accumulates resources to pay other post-employment benefits for qualified retired County employees, primarily healthcare benefits. Forsyth County budgets \$1.6 million per year to transfer to this fund.

Preliminary Budget

The proposed recommended County budget is submitted by the County Manager to the Board of County Commissioners in late May each year.

Prior Year Encumbrance

Funds budgeted in the current fiscal year for items/services budgeted for and encumbered but not purchased in the previous fiscal year.

Property Tax

Property taxes are levied on both real and personal property according to the property's valuation and the tax rate.

Service Area

The major categories of County government: Public Safety, Environmental Management, Health, Social Services, Education, Community & Economic Development, Administration & Support, and General Government.

Source of Revenue

Revenues are classified according to their source or point of origin.

Special Revenue Fund

Accounts for the proceeds of specific revenue sources (other than expendable trusts or for major capital projects) that are legally restricted to expenditure for specific purposes.

Tax Collection Rate

The percentage of the tax levy that is expected to be collected in a fiscal year. The budgeted collection rate cannot exceed the actual collection rate for the previous year.

Tax Levy

The total amount to be raised by general property taxes for operating and debt service purposes specified in the annual budget ordinance.

Tax Rate

The amount of tax levied for each \$100 of assessed valuation.

FORSYTH COUNTY, NORTH CAROLINA 2024-2025 ADOPTED BUDGET

July 2024

Dear Chairman Martin, Vice Chair Whisenhunt, Commissioner Besse, Commissioner Linville, Commissioner McDaniel, Commissioner Plyler, and Commissioner Woodberry:

I am pleased to present the FY 2024-2025 Adopted Budget for Forsyth County. The Manager's Recommended Budget was presented on May 30th, a Detailed Presentation on the budget was held on June 6th, a Public Hearing was held on June 10th, and Budget Deliberations were held on June 11th, June 12th, and June 13th. The Budget Ordinance was adopted on June 13, 2024, on a 4-3 vote. This document reflects all adjustments made to the Manager's Recommended Budget during budget deliberations and are adopted in the formal Budget Ordinance.

The Adopted Property Tax Rate for FY 2024-2025 is 67.78¢, the same rate as FY 2023-2024. Of the 67.78¢ Adopted Tax Rate, a total of 11.5¢ is dedicated to four debt leveling plans - 4.3¢ for the 2006 and 2008 Education Debt Leveling Plans; 0.55¢ for the Library Debt Leveling Plan; 5.45¢ for the 2016 Public Improvement Bonds for Winston-Salem/Forsyth County Schools, Forsyth Tech, and Parks; and 1.2¢ for the Court Facilities project.

Section 9 of the Budget Ordinance includes the Property Tax Rates for the Fire and Fire/Rescue Protection Districts. Districts that were adjusted include Clemmons, Griffith, Lewisville, Old Richmond, South Fork, and West Bend.

Section 19 of the Budget Ordinance outlines Board-directed initiatives to be completed during FY 2024-2025:

- 1. Conduct a fire study to determine the adequacy of the fire tax and service districts to create a more equitable level of fire and rescue service across the system.
- In light of dramatically increasing property valuations throughout the County, which will be recognized in the 2025 property tax revaluation, communicate with the Volunteer Fire Departments regarding the potential for revenue-neutral fire district tax rate adjustments in Fiscal Year 2025-2026.
- 3. Facilitate a Board discussion and provide proposed criteria and a process for community grants.
- 4. Facilitate a Board discussion and provide proposed criteria and a process for pay-go projects.
- 5. Communicate with Winston-Salem/Forsyth County Schools leadership regarding the \$500,000 allocated in a budget reserve until the Board of Education can provide a comprehensive compensation/classification recommendation for classified salaries, including an estimate of the implementation costs.

On the following page, a summary of the adjustments to the Manager's Recommended Budget made by the Board of Commissioners is provided. Collectively, this budget represents hours of work on the part of many people, particularly the Board, and my deepest appreciation is extended to each of you. I look forward to working with everyone on implementing the FY 2024-2025 Adopted Budget for Forsyth County.

Sincerely,

J. Dudley Watts, Jr.

1. Dully wach, 72

County Manager

Manager's Recommended FY 2024-2025 Budget		
	Expenditure	Revenue
County Manager's FY25 Continuation Budget	580,957,093	580,957,093
Adjustments Post-Budget Presentation		
AppropriateGrant from NCDPS to Emergency Management	65,000	65,000
Reduce Comp/Class funding to account for vacancies	(110,000)	-
Appropriate Remaining funds from LEOSSA Fund	=	176,786
TOTAL AMOUNT OF ADJUSTMENTS	(45,000)	241,786
Manager's Adjusted Recommended Continuation Budget	580,912,093	581,198,879
BOCC Adjustments to Manager's Budget	Expenditures	Revenues
Sheriff's Office - Rural Hall Community Policing Program	115,210	73,115
Soil and Water - Convert PT Position to FT	37,222	-
WSFCS - allow funds in Prelim Budget to be used for Pre-K and Social Workers	1,645,716	-
Public Health - Five School Nurses	425,284	
Sheriff's Office - JIIT Team Continuation	330,000	-
CED - Chamber of Commerce ED Position to be contracted	50,000	-
General Services - Security Enhancements at Health and Human Services Campus	94,500	-
HARRY - Veteran Services	75,000	
Kaleideum	275,000	-
Downtown Winston-Salem Partnership	20,000	-
Kernersville Chamber of Commerce	5,200	-
ABC of North Carolina	25,000	-
Arts Council	100,000	-
Children's Law Center	50,000	-
Crisis Control Ministry	25,000	-
Eliza's Helping Hands	15,000	-
Experiment in Self-Reliance - IDA	50,000	-
Experiment in Self-Reliance - Operating		-
Friendship Resource Center	40,000 25,000	_
Memorial Industrial CDC	5,000	
Neighborhood's Hands	100,000	-
Old Salem	125,000	_
RiverRun Film Festival	15,000	_
Union Community Development Corporation	100,000	_
Center for Creative Economy	25,000	_
Piedmont Triad Film Commission	30,000	_
Senior Services	385,000	_
Shepherd's Center of Winston-Salem	35,000	_
Shepherd's Center of Kernersville	24,000	_
Family Services Capital Campaign - Domestic Violence Center	100,000	_
Miracles in Sight Capital Campaign	50,000	_
MUSE Winston-Salem Capital Campaign	50,000	_
YMCA Reach Center	50,000	_
Horizons	50,000	
Reduce Payments to Other Agencies Reserve in Special Appropriations	(1,740,585)	_
Reduce Tax Rate to FY24 Rate of .6778	(±,7,70,000)	(2,059,536)
Appropriate Inflation Contingency from 2022 Pay-Go CPO		713,990
Adjust Fund Balance		3,792,192
TOTAL AMOUNT OF BOCC ADJUSTMENTS	2,806,547	2,519,761
Forsyth County Fiscal Year 2024-2025 Budget	583,718,640	583,718,640
ordyth dounty risout rour 2024 2020 buugot	000,7 10,040	000,710,040

May 30, 2024

Forsyth County Board of Commissioners Forsyth County Government Center Winston-Salem, North Carolina

Dear Chairman Martin, Vice Chairwoman Whisenhunt, Commissioner Besse, Commissioner Linville, Commissioner McDaniel, Commissioner Plyler and Commissioner Woodbury:

I am honored to submit the County Manager's recommended budget for the fiscal year beginning July 1, 2024, and ending June 30, 2025, for your consideration as required by N.C.G.S. 159 and the Local Government Budget and Fiscal Control Act. The incoming County Manager, Mrs. Shontell Robinson, has been integrally involved in the preparation of this budget, having met with all department and agency managers and being part of the many decisions regarding the proposed spending plan. The organization will benefit from the early decision by the Board in selecting this remarkable public servant as your next County Manager.

The recommended budget is balanced and prepared in accordance with the policies and procedures outlined in the Local Government Budget and Fiscal Control Act and will be submitted to the Government Finance Officers Association for peer review. The County has been awarded this honor over 30 consecutive years.

The recommended budget supports our mission – to cooperatively support and maintain a community which is safe and healthy, convenient and pleasant to live in, with educational, cultural, and economic opportunity for all. We partner with many public agencies and community organizations in this mission. We provide certain services and functions, which are the responsibility of all county governments, and other services, which the Board of Commissioners has determined to be necessary and appropriate. The Board is committed to providing quality services, efficiently and effectively, with courteous attention to the opinions and needs of individual citizens

The budget document includes a detailed discussion of all funds – general, special revenue, and capital project funds. Because the general fund accounts for the significant majority of the annual operating costs of this organization, most of the discussion that follows will focus on the general fund. The other funds are special purpose funds that support the governmental services accounted for in the general fund.

As in the past, two major sections comprise the budget. The first, and most comprehensive, section is the continuation budget necessary to provide services at the current level. This section contains both the financial information and narrative descriptions of each program currently funded by the Board.

The second section contains detailed information on 38 alternate service level requests (not including the requests from outside agencies) that, if approved, would increase the budget by \$19,990,239 and would require an additional tax increase of 4.4 cents. The Alternate Service Levels are "new and different" activities that expand the current level of service to Forsyth County citizens and taxpayers. While the recommended budget does not include these additional services, they are presented to you so that you see every request that has been made to you by

departments, agencies and organizations in our community. As in the past the final approved budget is likely to include some of these enhanced service levels.

This document also includes strategic workload and performance measures, and capital planning documents as communication tools. We hope it conveys to you as policy makers and to our citizens our commitment to provide critical governmental services effectively and efficiently.

Economic Considerations for the FY 24-25 Budget

Local government budgets are created within the context of the larger economy (in our case with particular focus on North Carolina and the Triad) and it is essential to consider the local spending plan in this context. Jeffrey H. Dorfman, NC State Economist wrote the following in his January/February 2024 newsletter

- "The economy of 2023 was characterized by its exhibition of continued job growth, slowly slowing inflation, falling to flat real wages, consumers running out of the free pandemic money, and a manufacturing sector that declined all year, even in the face of national efforts to re-shore industrial production to the U.S. Overall, however, the economy in 2023 was much better than predicted by most economists and the much forecasted post-covid-stimulus recession is still yet to materialize."
- In his outlook for 2024, Dr. Dorfman suggests that the economy will "muddle along in 2024, with either slower growth or an outright recession". He does not predict a severe recession "since businesses are so reluctant to lay off workers." He predicts that "inflation will continue a gradual decline back towards the Federal Reserve's 2% per year target".

In many regards, the fiscal year 2024-25 budget embodies the shift to more normalcy that local government managers, economists and elected officials have been waiting on. Local government entities, particularly counties, have experienced the influx of federal and state money to address the economic implications of the pandemic while expecting and planning for a recession that did not occur. This created an unsustainable revenue stream with significant funding for one-time expenditures. The Forsyth County Commissioners recognized this early and took policy measures to ensure that County operations did not become overly dependent on short-term resources.

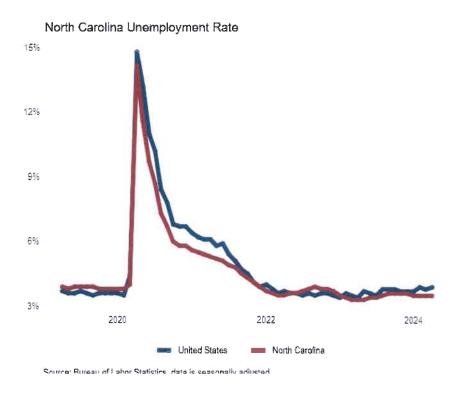
Developing the FY 2024-25 Budget

In many ways the Board of Commissioners have been constructing this spending plan throughout the year. The addition of bi-monthly morning sessions to the routine of briefing sessions and formal meetings created an opportunity to delve deeply into issues of County responsibility. Significant time and energy have been spent on economic development, support for the K-12 school system and community college, health and human services issues and the myriad of capital projects. This proposed budget includes the following decisions and guidance that you provided over the last few months.

On May 2, 2024, Commissioners approved proposals and funding recommendations for behavioral health maintenance of effort (MOE) funds. These are annually budgeted funds for the FY 25 budget and are earmarked for programs to address substance abuse disorder and supports for people with mental health and intellectual and developmental disabilities. The County partners with the State and many community non-profits and agencies to address these critical needs in the community. The Commissioners approved a total amount not to exceed \$4,492,915, consisting of an amount not to exceed \$4,026,677 from the Behavioral Health Allocation and a one-time amount not to exceed \$466,238 from the Behavioral Health Maintenance of Effort Fund Balance. These programs and projects are embedded in the manager's recommended spending plan.

- Through national legal settlements involving opioids, the County will receive \$35.7 million over an 18-year period which began FY 2023. Funds are to be used to support prevention, education and treatment programs for addiction. On May 2, 2024, the Commissioners approved spending a total not to exceed \$3,323,965 to fund various projects that align with prioritized strategies. These projects are embedded in this proposed manager's recommended spending plan.
- Throughout the year the Commissioners took actions related to the \$74 million in direct ARPA funding that was made available to address the COVID pandemic. ARPA funding has supported many innovative programs administered both by County agencies and community non-profits. While most of these are accounted for in the ARPA Multi-year project ordinance, a portion of these funds are transferred to the General Fund for support of County direct services. The General Fund impact in this proposed budget is \$3,235,351.
- Each year the Budget Ordinance includes a section entitled "Pay-go Projects" that identifies appropriations to be considered if sufficient pay-funds are available. This determination is made after the Annual Audit is completed and the Board's 14% Fund Balance Policy is applied. This year the delay in the completion of the annual audit due to the FC Connect system pushed back the Board's consideration such that it was concurrent with the preparation of the FY 2025 budget. On May 2, 2024, the Board approved funding for 23 Pay-go projects totaling \$23,052,900. Eleven of these projects were identified in the FY 2024 Budget Ordinance and twelve addressed inflationary impacts of existing projects or had been identified as needs in the process of developing the FY 2025 budget. This action is reflected in the Capital Project Ordinance section of this document.
- On April 18, 2024, the Board discussed the funding level for the Countywide Overlay District that supports the supplemental volunteer firefighter staffing program. Two revenue sources pay for this program, sales taxes generated by the individual fire tax district levies and the Countywide Fire overlay district tax. Because sales tax revenues were so strong, the Board was in the position to eliminate the overlay tax district or retain it to strategically address tax and service level equity issues. Based on the discussion and comments, the tax level for the Countywide Fire Tax Overlay District will remain unchanged for FY 2025, and the Board will consider how to use the projected surplus that is generated from the Overlay during the coming year. The current rate of 0.39 cents is included in the manager's recommended budget document.
- On March 14th and May 2nd Budget and Management staff presented the Board with detailed summaries of the requests from the community for grants and special appropriations. This process has been formalized and \$1,740,585 is set aside in a reserve for these purposes.
- Throughout the year the Board grappled with the difficult labor market. Staffing continues
 to be competitive and challenging as the unemployment rate remains below what is
 considered full employment. Additionally, the educational and training programs that

supply local governments with paramedics, firefighters, law enforcement personnel, telecommunicators, environmental health inspectors, social workers and nurses also struggle to develop, recruit and retain staff. As a result, critical jobs remain vacant and innovative strategies, such as outsourcing or the creation of internal training programs, have been implemented. The chart below shows how the labor market has remained tight, particularly in North Carolina.



In the case of law enforcement and detention, the situation has been untenable. In September of 2023, after many discussions with the Sheriff about compensation, recruitment incentives, shift scheduling and other conditions, the Board approved an adjustment to the pay plan that significantly impacted the salaries of law enforcement and detention center personnel. The Board adjusted most sworn law enforcement personnel by three pay grades and LEDC personnel by two pay grades. The Sheriff took a multifaceted approach to address employee concerns, moved towards permanent shift assignments, and changed leadership.

- September 1, 2023
 - Detention Officer Vacancies: 112
 - Deputy Sheriff Vacancies: 26
- o May 22, 2024
 - Detention Officer Vacancies: 49
 - Deputy Sheriff Vacancies: 23

The improvement noted above suggests that this strategy has been effective since the Board increased salaries last September. The total annualized cost was approximately \$3.8 million and required \$1,000,000 from fund balance and the elimination of eight vacant

Detention Officer I positions. Both the reduction in positions and the additional funding are carried over into the FY 25 proposed spending plan.

The proposed spending plan provides funding to ensure our compensation and classification plan remains competitive. The budget includes \$2,000,000 for maintenance of the plan to ensure our ranges are comparable and \$2,795,781 for performance-based pay adjustments for all eligible employees.

Revenue Growth Moderating – Throughout the year, staff has been closely monitoring the property and sales tax revenue receipts. We rely on property taxes as our primary revenue source, comprising 54% of the General Fund revenue. Growth for the coming fiscal year is 2.1%, which is stable and reflects the new construction that you can see as you travel across the County. Of the \$11.4 million in new total revenue from all sources, property taxes account for \$7.4 million.

While sales taxes are just 19% of revenues, they are the most responsive to our local economy and have been a source of revenue growth over the last few years. Sales tax growth for FY 25 is slower, only adding 1.8% year over year, generating \$1.8 million in new revenue. Sales taxes not only provide funds for general operating expenses, the Article 46 quarter cent sales taxes are earmarked to support supplements to the State's teacher pay as an incentive for the best and brightest to work in our community.

A bright spot in the proposed spending plan is an expected increase of \$2,000,000 from interest earnings on idle funds. At the same time, the County shifted away from variable rate debt several years ago, locking in fixed rates for almost all of the County's debt at historic lows.

- Loss of Medicaid Hold Harmless Revenue In March 2024, we received notice of a reduction in Medicaid Hold Harmless Revenue for both the current and projected fiscal year. This is directly related to the slowing sales tax revenue. The increase in sales tax revenues over the last few years generated sufficient revenues to trigger a hold harmless payment from the state. This payment was a part of the Medicaid/Article 44 sales tax swap that the NCGA approved in the mid 2000s. The County received \$6.35 million in FY 23 and expects to receive \$403,462 in FY24. This proposed budget includes \$500,000.
- Throughout the year the WSFC School's leadership provided updates on progress with bond projects and implementation of the Article 46 sales taxes that are earmarked for teacher supplements. his recommended budget includes \$6,697,435 in additional funding for the schools that aligns with the County's statutory authority - \$4,990,630 of this increase will be considered part of their continuation budget moving forward.
- Stabilization of FC Connect Over the last two years, the County transitioned to a new enterprise management system to support our critical finance, budgeting and human resource management systems. This process required maintaining the current systems while evaluating, designing, troubleshooting and implementing the new system. Every administrative process from check writing to performance evaluation to on-boarding new employees was evaluated and programmed into this new system. The effort across departments was immense, and I am so appreciative of the dedication shown by County staff. Change is always difficult, and this tested us as an organization. The new tools and functionality in the FC Connect system will be realized over the coming years. The focus

can shift from responding to the disruption of the transition to refining our use of the new system.

Summary

I am pleased to present the proposed spending plan for FY 2024-25. The Financial Section of this document provides a detailed overview of changes in general fund revenues and expenditures and identifies the impact on net County dollars. The bullets below encompass a high-level overview of the major drivers and management considerations in the recommended budget:

- In summary, the Budget is balanced as required by N.C.G.S. 159 and the Local Government Budget and Fiscal Control Act. Revenues and offsetting expenditures in the General Fund are \$580,957,093 This reflects an increase of \$11,401,829, or 2.0% over the current year.
- The recommended countywide ad-valorem tax rate for FY 2024 is 68.23 cents, which
 includes 11.5 cents dedicated to paying debt service. This is an increase from the current
 rate of \$67.78 of .45 cents.
- The primary revenue sources, property and sales taxes, comprise 73.1% of the total general fund revenue that supports County services. This is slightly higher than FY 2024 and still clearly demonstrates the importance and dependency on locally generated sources of revenue.
- With the slightly increased tax rate, budgeted revenue and expenditures in the continuation budget are balanced. Funding for alternate service levels will require either expenditure reductions or a further increase to the tax rate.
- This proposed spending plan continues the current services into FY 2024-25. It holds the
 line on expenditures and maintains current service levels. The budget includes a net
 increase of nine full-time positions with both additions and reduction across departments.
 The goal of the position reductions and additions are to ensure compliance or address
 service level issues as the workloads change.
- The property tax penny equivalent is \$4,577,669, up only slightly from \$4,497,354 in the current year.
- Fund Balance Appropriated equals \$17,448,511, which is \$2,417,240 more than the amount included in the FY 2024 Adopted Budget. The proposed budget also continues to rely on ARPA revenue loss to support a reduction in the tax rate equivalent to \$6,064,715. This is the final year and will shift to local support in FY 2025-26.

The proposed budget and work program for Fiscal Year 2024-2025 is presented for your consideration, discussion, modification, and eventual adoption. I look forward to the detailed review and examination that ensures that the budget, as a policy document, reflects your goals for this community.

Putting together a budget is a tremendous effort. I need to thank all of the department and agency managers. We are so fortunate to have an amazing team of leaders who care deeply about public service and this community.

Sheriff Kimbrough and his staff have been terrific. The Register of Deeds, Lynne Johnson, continues her steady leadership and focus on continuing to provide excellent service. Across all departments and functional areas, we asked many questions, and departments responded in a timely and professional manner in every case.

I want to thank Kyle Wolf, Budget and Management Director, for an outstanding effort in leading the development of this year's budget. The budget staff of Kimberly Busse, lesha Carter, Michala Westbrook, Casey Balser and Will Fulbright worked as an effective team throughout the process. I cannot thank each of you enough for your dedication and commitment. Your work is outstanding, and I appreciate each of your contributions in getting this monumental task completed.

To our CFO Terri Goodman, Deputy Managers Damon Sanders-Pratt and Shontell Robinson, and County Attorney Gordon Watkins, thanks for the wise counsel and the honest and frank discussions about Forsyth County Government. You provide strong leadership to this organization, and I thank you for generously sharing your expertise and experience.

To Ashleigh Matthews and Rosalyn Covington, thanks for treating every person who walks in the door with kindness and compassion. Thank you for the teamwork and can-do attitude that makes the demands of public service manageable.

Thank you for the opportunity you have given me to work for this great organization.

Respectfully submitted,

1 Duly war

J. Dudley Watts, Jr. County Manager



Policies, Goals, and Basis for Future General Fund Budget Projections

The financial policies for Forsyth County include:

- 1. The total debt service for long-term obligations should not exceed 18% of the total annually adopted budgets as shown in the Budget Ordinance.
- 2. Fund Balance available for appropriation in the General Fund should be at least 14% of the subsequent year's budget. For Fiscal Year 2024-2025, 14% equals \$81,720,610.
- 3. Projections of revenues, expenditures and fund balances for the next five years should be updated annually. Longer-range projections should be developed as appropriate.
- 4. The Board of Commissioners prefers to limit the growth of the annual operating budget to an amount which can be accommodated by growth in the tax base as well as other local, state and federal revenues, without a tax rate increase, whenever possible.

In keeping with these policies, the Future General Fund Budget Projections sheet is prepared each year. Allowable growth in operating expenses is considered within the framework of anticipated growth in the revenues, and the County's overall financial policies.

This sheet also summarizes the future tax rates, per penny equivalent, long term debt including capital improvement projects, long term debt as a percentage of the budget including the CIP, and debt capacity. Careful attention to these trends helps the County to stay within policy guidelines, and to make corrections as needed.

Mission Statement

The mission of Forsyth County Government is to cooperatively support and maintain a community which is safe and healthy, convenient and pleasant to live in, with educational, cultural and economic opportunities for all. We provide certain services which the Board of Commissioners has determined to be necessary and appropriate to advance this mission.

County Government in North Carolina

The Constitution of North Carolina allows the General Assembly (our State legislature) to create counties, cities and towns; to determine their boundaries; and to establish their power and duties.

In many ways, county governments are simply convenient administrative subdivisions of the State. They have been established to provide certain public services and functions, which need to be available to everyone. For example, all 100 counties in North Carolina must provide for:

 Financial support for the public schools;
 The office of Sheriff and the jail;
 Facilities for the courts;
 Certain public health services;
 Administration of the State program of social services;
 Voter registration and elections;
 The Register of Deeds;
 Youth detention; and,
 Building, plumbing, and electrical inspections.

Counties are also authorized to provide many other services and functions which the County Board of Commissioners may find to be necessary and appropriate for the community. Most counties in North Carolina (including Forsyth) also provide for:

 Emergency management;
 Emergency medical services;
 Rural fire protection and rescue squads;
 Animal services;
 Libraries;
 Cooperative Extension; and,
 Solid waste collection and disposal.

Many counties (including Forsyth) also provide for:

 Land use planning and regulation of development;
 Water and sewer utilities;
 Economic development programs;
 Funding for the Area Mental Health Authority;
 Funding for the local Community College;
 Projects to provide low and moderate income housing; and
 Purchasing.

Park and recreation facilities and programs;

Although State requirements determine what many of the services and functions of the County must be, the County does have considerable discretion about how to provide these services and at what level to fund them. Some services and functions are provided directly by the County. Others are provided through contracts with the City of Winston-Salem or contracts with other providers.

The County also makes grants to other community organizations, which provide human services, arts and cultural programs, and supportive services for the justice system.

Vision Statement

To provide responsive and innovative services, guided by integrity, professionalism, and compassion to the people of Forsyth County that enhance the quality of life and sense of community.

Countywide Management Goals

- Manage all systems effectively
- Maintain a culture of cooperation and service to the community
- Be a great place to work

The Guiding Principles of WeCare

Everything we do at Forsyth County Government is driven by our Shared Principles, known as WeCare. These principles are a uniting force, connecting us across departments, divisions, and functional areas. These values shape the organization's culture at Forsyth County Government. Our Shared Principles enable us to make a positive difference throughout our workplace and community. The WeCare principles are: Integrity, Awareness, Accountability, Respect and Excellence.

<u>Integrity</u>	<u>Awareness</u>	Accountability	<u>Respect</u>	<u>Excellence</u>
We do what's right.	We strive to gain	We take personal	We treat all people	We encourage
Integrity is the	an understanding	responsibility. We	with dignity and	forward thinking.
impartial and	of how each	hold each other	respect. We value	We strive to find
honest standard by	department fits	accountable for	diversity and	new ways to
which we make	into the big picture	our actions. We	inclusion	innovate and
decisions and take	to make a	learn and grow to	throughout our	improve service to
actions, large and	difference for our	develop skills to	workplace.	our citizens.
small, every day. In	employees and this	better serve the		
our practices,	community.	community.		
integrity is a				
mandatory				
standard.				

Operating Policies and Goals

The following four operating policies and goals address Forsyth County's mission and vision. In the General Fund section of this document, each department page includes goals and initiatives that work toward achieving success with these goals.

1) Create a community that is safe.

The Emergency Management, Emergency Services, Sheriff, Animal Shelter, Social Services, Youth Services, and Family Justice Center departments include funds to meet this goal. It will be accomplished by:

- a) Meeting the law enforcement needs of the unincorporated areas of the County, as well as several municipalities, through the Sheriff's Office which patrols, investigates crime, executes court orders, serves papers and eviction notices, and collects judgments.
- b) Conducting medical examinations and autopsies of deaths, as specified by State Law.
- c) Providing School Resource Officers in middle and high schools throughout Forsyth County (except for Kernersville provided by Kernersville Police Department).
- d) Aiding the community before, during, and after disasters.
- e) Meeting space needs for detention facilities for the County.
- f) Providing adequate facilities for the State-administered Court system.
- g) Providing responsive and professional fire protection to unincorporated areas of the County.
- h) Providing assistance related to animal services through picking up strays, unwanted, sick or injured animals, and dangerous and aggressive animals.
- i) Providing safe, humane housing for strays, abandoned, abused, and impounded animals, as well as providing euthanasia for unadoptable animals.
- j) Enforcing state and local laws concerning animals and investigating animal bites and reports of animal cruelty.
- k) Providing child welfare programs including Child Protective Services, foster care, and adoptions.
- I) Providing special financial support to endeavors of the state administered District Attorney's office.

2) Create a community that is healthy.

The Behavioral Health Services, Public Health, NC Cooperative Extension Service, Environmental Assistance and Protection, Emergency Services, and Animal Shelter departments include funds to meet this goal. It will be accomplished by:

- a) Providing services for the treatment of mental illness, developmental disabilities, and alcohol and drug abuse.
- b) Supporting strategies that reduce teen pregnancy, infant mortality, HIV and other sexually transmitted diseases, substance abuse, dental disease, and other health issues in the community.
- c) Starting and/or continuing programs which are relevant and comprehensive of Forsyth County community health needs, as determined by the Health and Human Services Board and the Health Director.
- d) Providing nutrition counseling, dental hygiene, and speech/hearing services.
- e) Providing nutrition education and food vouchers to breast-feeding and pregnant women, as well as infants and children.
- f) Supporting strategies that will ensure clean air and water, sanitary food handling establishments, hotels, motels, and other institutions as specified by state law.
- g) Providing adult health services, maternal and child health services, and communicable disease services.
- h) Maintaining responsive and professional emergency ambulance services throughout all areas of the County both incorporated and unincorporated.
- i) Providing a rabies quarantine program.

3) Create a community in which to live that is convenient and pleasant.

The Library, Parks, Animal Shelter, Inspections, and Environmental Assistance and Protection departments include funds to meet this goal. It will be accomplished by:

- a) Providing recreation programs at all County Parks.
- b) Providing recreation programs at school sites and other County locations throughout the year.
- c) Enforcing the Zoning and Erosion Control Ordinances.

- d) Providing a variety of materials, through the main Library and nine (9) branch libraries and Outreach programs, including research, genealogy, pleasure reading, audio-video, children's, career, education and job related, as well as public access computers and typewriters.
- e) Administering programs related to animals, including responsible adoption program, lost and found program, and microchip ID program.
- f) Providing awards to local farmers for the installation of "Best Management Practices".
- g) Preserving farmland through the purchase of development rights.
- 4) Create a community with educational and economic opportunities for everyone.

The Winston-Salem/Forsyth County Schools, Forsyth Technical Community College, Social Services, NC Cooperative Extension Service, Planning, and Community and Economic Development departments include funds to meet this goal. It will be accomplished by:

- a) Providing facilities that are conducive to learning for the Winston-Salem/Forsyth County School System and the Forsyth Technical Community College.
- b) Providing additional teachers beyond the number that the State of North Carolina provides for the elementary, middle, and high school environments.
- c) Providing supplements to salaries of teachers and other personnel in the Winston-Salem/Forsyth County School System and Forsyth Technical Community College.
- d) Providing medical, food, and daycare services, as well as cash assistance for families to help them become gainfully employed.
- e) Providing training and advice to improve farm and agri-business profitability, environmental quality, and urban horticulture.
- f) Administering the 4-H Program which teaches science and technology, and their application, to young people.
- g) Assisting and expanding existing businesses, as well as recruiting targeted new industry to Forsyth County.
- h) Providing affordable housing for low and moderate-income residents.

Financial Policies and Goals

These financial policies and goals are the basis for all of our budgeting, accounting and financial reporting:

- Tax Rate The Board of Commissioners strives to limit the growth of the annual operating budget to an
 amount which can be accommodated by growth in the tax base as well as other local, state and federal
 revenues, without a tax increase, whenever possible. The Fiscal Year 2024-2025 Adopted Tax rate is 0.6778.
- 2. <u>Balanced Budget</u> According to North Carolina General Statute, local governments are required to operate under an annual balanced budget ordinance. A budget ordinance is balanced when the sum of estimated net revenues and appropriated fund balances is equal to appropriations.
- 3. <u>Debt Policy</u> Forsyth County recognizes that a formally adopted debt policy is fundamental to sound financial management. The total annual debt service shall not exceed 18% of the appropriations in the annually adopted budgets as shown in the Budget Ordinance. This policy of keeping debt service at less than a specified percentage of the budget greatly influences the timing and/or amount of funding for a project, as well as the method of financing. For Fiscal Year 2024-2025, Debt Service will be 14.9% of the General Fund budget based on expenditures of \$86,707,689.
- 4. **Bond Rating** Maintain the County's Aaa/AAA bond ratings (Moody's Investors Service and Standard & Poor's).
- 5. <u>Fund Balance Policy</u> Available fund balance in the General Fund should be at least 14% of the subsequent year's budget. Fund balance is defined as the cumulative difference of all revenues and expenditures from the government's creation. Fund balance is defined as the equity (excess) of assets over liabilities in a governmental fund. For Internal Service and Special Revenue funds, fund balance is uncommitted cash or other liquid/cash convertible assets in excess of fund liabilities.

In North Carolina, the Local Government Commission requires a minimum fund balance of 8% for cash flow purposes, since receipt of cash does not coincide with needed cash disbursements. For Forsyth County, fund balance in the fund financial statements is composed of four classifications designed to disclose the hierarchy of constraints placed on how fund balance can be spent.

The four categories of fund balance are:

- a) <u>Non-spendable</u> amounts that cannot be spent because they are either not in spendable form or legally or contractually required to be maintained intact.
 - Prepaid items the portion of fund balance that is not an available resource because it represents the year-end balance of prepaid items, which are not spendable resources.
- b) Restricted includes revenue sources that are statutorily restricted for specific purposes, or restricted for specific purposes by grantors or creditors. Forsyth County has ten restricted categories of fund balance:

 1) Restricted for Stabilization by State Statute this amount is usually comprised of receivable balances that are not offset by deferred revenues and encumbrances related to purchase orders and contracts outstanding at year end that will be honored by the County in the next fiscal year; 2) Restricted for Register of Deeds this represents the unspent portion of Register of Deeds fees whose use is restricted by State statute for expenditure on computer and imaging technology in the office of the Register of Deeds; 3) Restricted for Capital Projects; 4) Restricted for Fire Protection; 5) Restricted for Law Enforcement; 6) Restricted for Emergency Telephone System; 7) Restricted for Other the portion of fund balance restricted by revenue source for soil & water conservation, social services, and library purposes; 8) Restricted for Human Services; and 9) Restricted for Community and Economic Development and Community Redevelopment; and 10) Restricted for Airport.
- c) Committed includes amounts that can only be used for specific purposes imposed by majority vote of the governing board. Any changes or removal of specific purposes requires majority action by the governing board. Forsyth County has five committed categories of fund balance: 1) Committed for Education Debt Leveling Plan – in the General Fund, unspent revenue generated by four point three cents (4.3¢) of the ad valorem tax rate and interest on the unspent portions thereof are designated for retirement of general obligation education debt authorized by the November 2006 and November 2008 referendum; 2) Committed for Capital Projects – the portion of fund balance formatted by action of the governing board for certain school and County capital expenditures. 3) Committed for Library Debt Leveling Plan – in the General Fund, unspent revenue generated by zero point fifty-five cents (0.55¢) of the ad valorem tax rate and interest on the unspent portions thereof are designated for retirement of general obligation library debt authorized by the November 2010 referendum; 4) Committed for 2017 Public Improvement Bonds Debt Leveling Plan - in the General Fund, unspent revenue generated by five point five cents (5.45¢) of the ad valorem tax rate and interest on the unspent portion thereof are designated for the retirement of general obligation debt authorized by the November 2016 referendum; and 5) Committed for Court Facilities Debt Leveling Plan - in the General Fund, unspent revenue generated by one point twenty-five cents (1.2¢) of the ad valorem tax rate and interest on the unspent portion thereof are designated for the retirement of limited obligation debt authorized by the Board of Commissioners for Court Facilities.
- d) <u>Unassigned</u> this portion of fund balance has not been restricted, committed, or assigned to specific purposes or other funds.
- 6. Revenue Spending Policy the County has a revenue spending policy that provides guidance for programs with multiple revenue sources. The Chief Financial Officer will use resources in the following order: debt proceeds, Federal funds, State funds, local non-County funds, and County funds. For purposes of fund balance classification, expenditures are to be spent from restricted fund balance first, followed in-order by committed fund balance, assigned fund balance, and lastly unassigned fund balance. The Chief Financial Officer has the authority to deviate from this policy if it is in the best interest of the County.

- 7. <u>Multi-Year Budget Approach</u> Projections of revenues, expenditures and fund balances for at least the next five years are updated annually. Longer-range projections are developed as appropriate.
- 8. <u>Capital Improvement Planning</u> The Capital Improvement Plan which includes anticipated capital projects and related debt service and operating costs for the subsequent six years, is updated annually. The annual impact on the General Fund is delineated on pages located within the Capital Improvements Plan tab.
- 9. <u>Citizen Support</u> The County does not expect to undertake any major new programs, projects or expansion of services without substantial public support for both the services and the tax rate increase, if necessary, to support them.
- 10. <u>GFOA/Peer Review</u> We should evidence the quality of our Comprehensive Annual Financial Report and our Annual Budget by receiving the Government Finance Officers Association Certificate of Achievement for Excellence in Financial Reporting and the Distinguished Budget Presentation Award.
- 11. Investment Policy The Board of Commissioners has adopted an investment policy with the objectives of safety, liquidity and yield, in that order. That policy and the relevant state law place emphasis on credit quality and maturity. Under the authority of North Carolina General Statute 159-30, the County invests in obligations of the United States or obligations fully guaranteed both as to principal and interest by the United States; obligations of the State of North Carolina; bonds and notes of any North Carolina local government or public authority; obligations of certain non-guaranteed federal agencies; certain high quality issues of commercial paper and bankers' acceptances; and the North Carolina Capital Management Trust (NCCMT).
- 12. <u>Internal Audit</u> Internal Audit has the objective of auditing each department on a four-year cycle and providing a written report to the Board of Commissioners.
- 13. <u>Financial and Operations Reporting</u> Management provides financial and operating reports to the Board of Commissioners on a monthly basis.
- 14. <u>Risk Management</u> The County maintains aggressive safety and risk management programs to protect employees and minimize financial exposure to the County.
- 15. <u>Transparency</u> The County is committed to simplicity in its financial accounting and reporting and therefore levies property tax and accounts for all of its on-going operations in the General Fund.

Basis of Budgeting and Budgetary Amendments

In accordance with North Carolina General Statutes, Forsyth County uses the modified accrual basis for budgeting and for the audited financial statements. The modified accrual basis requires the recognition of certain revenue when it becomes measurable and available to meet the operation of the current period. Therefore, for financial reporting purposes, revenue under certain programs will be recognized prior to being received in cash.

As required by North Carolina law, the County adopts an annual budget for the General Fund, four Special Revenue Funds (the Special Fire Tax Districts Fund, the Law Enforcement Equitable Distribution Fund, the Emergency Telephone System Fund, and the Moser Bequest for Care of Elderly Fund), the Capital Reserve Fund and the Debt Service Fund. All annual appropriations lapse at fiscal year end. Funds authorized by project ordinance continue until the projects are closed. The agency funds do not require annual budgets.

The County Manager is authorized to transfer budgeted amounts within any fund or financial plan and report such transfers to the Board of Commissioners; however, any revisions that alter the total expenditures of any fund must be approved by the Board of Commissioners.

Generally, budget amendments fall into one of three categories: 1) amendments made to adjust the estimates that are used to prepare the original budget ordinance once exact information is available; 2) amendments made to recognize new funding amounts from external sources, such as Federal and State grants; and 3) increases in appropriations that become necessary to maintain services.

Amendments may be initiated by the affected department, the County Manager's Department or by administrative departments such as Budget or Finance when the need becomes apparent. Details describing the amount and nature of the amendment are entered on standard Ordinance Amendment Cover Sheet and Board Appropriation forms.

These forms are submitted to the County Manager by the requesting department. The forms are entered onto a log, and are circulated to staff departments (Budget, Finance, Attorney and sometimes Human Resources). Each staff department reviews the item, and indicates either agreement or disagreement, with supplemental notes if needed. The item is then returned to the County Manager and is discussed during bi-weekly staff meetings. Dates are set during the staff meetings for presentation of the item to the Board of Commissioners.

Agenda items are generally reviewed by the Board of Commissioners at two Thursday afternoon briefings before being voted on at a bi-monthly Thursday afternoon Commissioners' meeting. When the item is approved by the Board of Commissioners, Finance Department staff enters the data into the accounting system to complete the process.

There are three categories of budget revisions that do not require formal prior approval by the Board of Commissioners:

- Transfers between departments. These transfers are approved by the County Manager and reported to the Board of Commissioners at their regularly scheduled meetings. A standard form is initiated by the requesting department or the Budget & Management Department describing the reason for the transfer and listing the amounts being transferred into or out of specific accounts. The transfer is circulated to the staff departments for signature and is then sent to the Manager for approval. When the transfer is approved by the Manager, the Finance Department makes the needed changes in the accounting system.
- **Transfers within a department requiring the Manager's approval.** Certain types of transfers go through the circulation and approval process described above but are not formally approved by or reported to the Board of Commissioners. They include:
 - a. Transfers into or out of Personal Services
 - b. Transfers into (but not out of) Capital Outlay
 - c. Transfers into (but not out of) Training & Conference

POLICIES AND GOALS

- d. Transfers into or out of Claims and Insurance Premiums
- e. Transfers between accounts in grant funded programs when allowed by grantor
- f. Transfers between accounts in Capital and Grant Project Ordinances
- **Transfers at discretion of department.** Departments have the discretion to transfer funds within expenditure lines in their adopted budgets with the exception of the areas described above. A standard form used to describe the reason and amount of the transfer is sent to the Finance Department by the requesting department. Finance enters the requested changes into the financial system.

The County follows the modified accrual basis of accounting for the General Fund, the special revenue funds, and the project ordinances. The accrual basis is used for agency funds and the Pension Trust Fund. The Pension Trust Fund has a flow of economic resources measurement focus. All of these funds are accounted for using a current financial resources measurement focus except the agency funds which are custodial in nature and do not involve measurement of results of operations.

Debt Management

Debt Service is now reflected in transfers from the General Fund to the Capital Reserve Fund and a transfer from the Capital Reserve Fund to the Debt Service Fund.

General obligation bonds are backed by the full faith, credit and taxing power of the County. Installment purchase obligations are secured by the real or personal property acquired in the transaction. Principal and interest requirements for general obligation bonds and installment purchase obligations are appropriated in the Debt Service Fund when due.

The Board of Commissioners adopted a debt policy limiting the total debt service for long-term obligations to 18% of the total annually adopted budget.

Annual requirements to amortize general obligation bonds and installment purchase obligations, including interest (total outstanding debt) are presented in the Debt Service Fund section.

Balanced Budget

North Carolina General Statute 159-8 states that each local government and public authority shall operate under an annual <u>balanced</u> budget ordinance. A balanced budget is defined as follows: A budget ordinance is balanced when the sum of estimated net revenues and appropriated fund balances is equal to appropriations.



General Profile of the County Government

Budget information is best understood in context of the specific environment within which it operates. Forsyth County provides a broad range of services that includes public safety, environmental protection, health and social services, cultural and recreational programs, community and economic development, general government and administration, and education.

Forsyth County is located in the northwestern piedmont section of North Carolina and includes the City of Winston-Salem, which is the County seat and the fifth most populous city in the State. Created in 1849 by Act of the North Carolina General Assembly, Forsyth County operates under a Commissioner-Manager form of government with seven publicly elected Commissioners who comprise the governing body. The County is divided into two districts for election purposes. Commissioners are elected on a staggered basis to four-year terms. Two Commissioners are elected from one district (District A), four from the second district (District B), and one at-large. The Board of Commissioners meets every other Thursday to hold weekly briefings to review agenda items for consideration that affect local regulations and ordinances, establish policies, or set the level of services provided to County residents. Agenda items are typically briefed at least two times to provide an opportunity for staff to review the items in detail and answer any questions Board members may have prior to voting. There is a regular Board meeting on the first and third Thursday each month in which these items are approved or denied. After this regular meeting, the next cycle of briefings begins with the first briefing of the next cycle.

Forsyth County is empowered by State statute to levy a property tax on both real and personal properties located within its boundaries. The Board of Commissioners annually adopts a balanced budget and establishes a tax rate to support County programs and services. The County's annual budget allocates resources for the health, education, welfare, and protection of its citizens.

The County Manager is appointed by and serves at the pleasure of the Board of Commissioners. The manager, administrative staff, and all departments must administer the County programs in accordance with the policies and annual budget ordinance adopted by the Board of Commissioners. Attesting to the sound financial management of the Board of Commissioners, Forsyth County continues to maintain our AAA-rated status, as ranked by Standard & Poor's and Moody's Investor Services.

The mission of Forsyth County government is to cooperatively support and maintain a community which is safe and healthy, convenient and pleasant to live in, with educational, cultural, and economic opportunity for all. We partner with many public agencies and community organizations in this mission. We provide certain services and functions, which are the responsibility of all county governments, and other services, which the Board of Commissioners has determined to be necessary and appropriate. The Board is committed to providing quality services, efficiently and effectively, with courteous attention to the opinions and needs of individual citizens. This report encompasses the County's activities in maintaining these services and includes its financial support to certain separate agencies, boards, and commissions to assist their efforts in serving citizens. Among these are the Winston-Salem/Forsyth County Schools, Forsyth Technical Community College, and Partners Health Management.

The Fiscal Year 2024-2025 budget focuses on Board of Commissioner policies which form the fiscal foundation of the County: 1) the cap of 18% annual debt service to annual appropriations policy, 2) the 14% fund balance policy, and 3) the Debt Leveling Plans for debt service payments for various bond referendums and debt issuances. Additionally, the capital maintenance plans for general County projects, schools and the community college utilizing two-thirds bonds every other year provide resources to keep facilities safe, sound, and usable. It allows for maintenance planning over the life of the facilities to be factored into the adopted budget.

The County provides all statutory services and a variety of other services not required by statute which have strong public support. The County does not expect to undertake any major new programs, projects, or expansion of

services without substantial public support for both the services and the tax rate increase, if necessary, to support them.

The annual budget serves as the foundation for Forsyth County's financial planning and control. Each year all County departments are required to submit requests for appropriations to the County Manager, who then develops a proposed budget and presents it to the Board of Commissioners for review. The Board is required to hold a public hearing on the proposed budget and to adopt a final budget by July 1 of the fiscal year, or the Board must adopt an interim budget that covers the time until the annual ordinance is approved. The annual budget ordinance includes appropriations for the General Fund (the County's primary operating fund) and annually budgeted special revenue funds. Because the General Fund is the primary operating fund for the County, greater emphasis and attention is given to it.

Factors Affecting Financial Condition

Located midway between Washington, D.C. and Atlanta, Georgia, Forsyth County is in the heart of North Carolina's Piedmont Triad region, a 12-county area with more than 1.65 million people. Three cities comprise the Triad: Winston-Salem, Greensboro, and High Point with each city having its own character, heritage, and industrial base. However, the area's commercial and cultural growth transcends geographic boundaries with the strengths of each city combining to form a vibrant economic hub.

With a 2022 State demographer certified population estimate of 390,541 and a workforce of more than 180,000, Forsyth County plays a vital role in the Triad's economy. With a diversified core of manufacturing companies, health care, biotechnology, financial services, tourism, and educational sectors, the County serves as a major employment center for the counties, which comprise northwest North Carolina and portions of southwest Virginia. The County's unemployment rate as of March 2024 was 3.8% and the County's per capita income is \$35,600.

The financial condition of Forsyth County is stable. From a revenue perspective, the development of the Fiscal Year 2024-2025 budget was challenged due to several factors. While the County's tax base grew year over year, the amount of growth necessary to provide significant revenue growth was not realized. After several years of expressing caution in regard to sales tax revenue, it does appear that the year over year growth from this revenue source will be much lower for next year.

FY 2024-2025 Adopted Budget

The Fiscal Year 2024-2025 Adopted Budget is \$583,718 640, an increase of \$14,163,376, or 2.5%, over the Fiscal Year 2023-2024 Adopted Budget. The drivers of the Fiscal Year 2024-2025 budget continue to be Personal Services, Education (Winston-Salem/Forsyth County Schools and Forsyth Technical Community College), and Debt. Personal Services — expenses for employees such as Salaries and Wages and Employee Benefits — accounts for \$202,395,724, or 34.7% of the Fiscal Year 2024-2025 Adopted Budget. Payments to Winston-Salem/Forsyth County Schools and Forsyth Technical Community College are budgeted at \$189,592,826, or 32.5% of the Fiscal Year 2024-2025 Adopted Budget. Debt Service expenditures are projected to be \$86,707,689, or 14.9% of the Fiscal Year 2024-2025 Adopted Budget.

The Fiscal Year 2024-2025 Adopted Budget is funded largely by property taxes and sales taxes. The tax rate is adopted at 67.78¢, the same rate as the FY24 Adopted Budget. During budget workshops, the Board of Commissioners decided to reduce the slight increase included in the recommended budget to maintain the same rate. The County's tax rate is actually comprised of several tax rates – the rate necessary to fund general operations and four debt leveling tax rates designated for debt resulting from Education bond referendums approved in November 2006 and November 2008, debt resulting from the 2010 Library bond referendum, the debt resulting from the 2016 Public Improvement bond referendums for Winston-Salem/Forsyth County Schools, Forsyth Technical Community College, and Parks, and lastly, debt issued for the Court Facilities project. The debt leveling

plans are designed to mitigate the need to increase the tax rate on a year-to-year basis. Chart 1 demonstrates the Budget-to-Budget change.

Chart 1 – Budget to Budget Change

Fiscal Year 2024-2025 Adopted Budget	\$583,718,640
Fiscal Year 2023-2024 Adopted Budget	\$569,555,264
Budget-to-Budget \$ Change	<u>\$14,163,376</u>
Budget-to-Budget % Change	2.5%

Summary of Fiscal Year 2024-2025 Budget Changes

A summary of changes in revenues and expenditures is provided in the following section to provide additional detail and context to the data and numbers found throughout the budget document. *Chart 2* provides a look at the overall County dollar changes from the Fiscal Year 2023-2024 Adopted Budget to the Fiscal Year 2024-2025 Adopted Budget.

Chart 2 – County Dollar Changes Fiscal Year 2023-2024 to Fiscal Year 2024-2025

Department	Change in Expenditures	Change in Revenues	Change in Net County Dollars	
Winston-Salem/Forsyth County Schools	6,697,435	-	6,697,435	
Sheriff	5,299,405	679,114	4,620,291	
Social Services	4,198,372	2,889,569	1,308,803	
Special Appropriations	810,835	-	810,835	
Behavioral Health	(6,097,803)	(6,889,473)	791,670	
General Services	903,291	165,292	737,999	
Board of Elections	455,928	(126,733)	582,661	
Management Information Services	518,153	-	518,153	
Tax Administration	492,009	1,241	490,768	
Forsyth Technical Community College	340,680	-	340,680	
Public Health	(1,012,442)	(1,256,175)	243,733	
Library	131,168	(105,895)	237,063	
Animal Shelter	118,191	(71,000)	189,191	
Planning	171,990	-	171,990	
Youth Services	150,000	-	150,000	
Inspections	(27,210)	(144,660)	117,450	
Health and Human Services	39,610	-	39,610	
Emergency Management	30,410	-	30,410	
NC Cooperative Extension Service	949,572	920,939	28,633	
Attorney	26,831	-	26,831	
Budget and Management	26,554	-	26,554	
Environmental Assistance and Protectection	54,861	28,786	26,075	
MapForsyth	49,644	24,811	24,833	

Chart 2 continued

Department	Change in Expenditures	Change in Revenues	Change in Net County Dollars
Airport	(114,885)	(114,885)	-
Family Justice Center	(7,518)	-	(7,518)
Communications	(8,329)	-	(8,329)
Purchasing	(22,840)	-	(22,840)
Human Resources	(28,606)	-	(28,606)
County Commissioners and Manager	(30,216)	-	(30,216)
Community and Economic Development	(828,508)	(792,413)	(36,095)
Finance	66,219	149,122	(82,903)
Parks	310,483	494,552	(184,069)
Register of Deeds	149,865	415,000	(265,135)
Aging Services	(431,500)	-	(431,500)
Emergency Services	731,966	1,464,211	(732,245)
Debt	(643,330)	235,184	(878,514)
Non-Departmental	(2,068,456)	13,435,242	(15,503,698)

In reviewing Chart 2, the largest increase in net County dollars is the Winston-Salem/Forsyth County School System. The request from the Winston-Salem/Forsyth County Board of Education was \$184,144,565, an increase of \$20,148,036 over the Fiscal Year 2023-2024 Adopted Budget. The drivers of the requested increase included \$2,490,630 for salary and benefit increases as a result of increases from the State budget; \$6.5 million for additional supplements, and additional pay for classified positions; \$6,686,396 for social work and nursing positions, Pre-K, and a computer refresh that had been funded with ESSR funds; \$2,764,205 for an increase in custodial services, and \$1,706,805 for radio upgrades in buses and schools. The Fiscal Year 2024-2025 Adopted Budget reflects an increase of \$8,343,151 which will provide funds for increases in salaries and benefits resulting from the State budget, additional funds for classified pay, social workers and Pre-K programming that were funded with ESSR funds, and \$2,000,000 for the computer refresh with a recommendation that the school system use a portion of their fund balance for the computer refresh as well. While the \$1,706,805 is provided for radio upgrades, these funds will be transferred to the County's radio system upgrade project and the County will provide these radios to the school system. While not reflected in the allocation to the school system, the Fiscal Year 2024-2025 Adopted Budget also includes funding for five school nurses in the Public Health department. These positions were previously Winston-Salem/Forsyth County Schools positions and funded with ESSR funds, but will now be County positions.

The second largest increase in net County dollars is the Sheriff's Office, with an increase of \$4,992,386 over Fiscal Year 2023-2024. The driver of this increase is in Personal Services as a result of the Board of Commissioners efforts to remain competitive with other jurisdictions. In September 2023, the Board of Commissioners amended the Forsyth County Pay Plan to increase hourly pay for Detention Officers and Deputies at an annualized cost of \$4.2 million. Adjustments to the Fiscal Year 2024-2025 Recommended Budget include the addition of one Deputy for Rural Hall as part of the County's Community Policing program and funding to continue the Juvenile Intervention and Investigation Team that was originally funded with American Rescue Plan Act funds. Personal Services for the Sheriff's Office is increasing \$4,754,127 for Fiscal Year 2024-2025.

The third largest increase in net County dollars is the Department of Social Services with an overall increase of \$1,308,803, due to an increase of \$4,198,372 in expenditures, offset by an increase of \$2,889,569 in revenue. The driver of the increase for the Department of Social Services in expenditures is in Personal Services, which is increasing \$3,720,887. The Fiscal Year 2023-2024 Adopted Budget included funds set aside in a reserve for Medicaid Expansion but did not allocate the funds for positions as there was uncertainty around when Medicaid Expansion

would officially start. The Board of Commissioners approved 11 new positions in August 2023 and an additional 22 new positions in October 2023 once the North Carolina Department of Health and Human Services announced the start date of December 1, 2023. As mentioned, revenue is increasing \$2,889,569, driven by an increase in Intergovernmental revenue of \$2,393,828.

The fourth largest increase is Community Grants with an increase of \$919,450, but this is misleading as this also includes funding that had previously been budgeted in Aging Services and Community and Economic Development. The increase in Community Grants that were not budgeted in other department is only \$110,250. A Board Directed Initiative was included in the Fiscal Year 2024-2025 Budget Ordinance for staff to facilitate a Board discussion and provide criteria and process for community grants.

The fifth largest increase in net County dollars is General Services with an increase of \$832,499, driven by expenditures of \$18,676,227 and revenues of \$1,323,692. The increase in General Services is related to increases in Personal Services of \$442,024, or 5.6%, along with an increase in Purchased Services related to the contract with Genuine Parts Company-NAPA Integrated Business Solutions for an onsite fleet-related inventory management service and additional funding provided by the Board of Commissioners for additional security at the Health and Human Services campus.

There is more detailed information on what is driving the net County dollar changes in each department in this Overview of Changes as each service area is discussed below. Additional information can be found in the General Fund section of the budget document on the departmental pages.

Chart 3 below provides the changes in General Fund revenues for Fiscal Year 2024-2025. As shown in the chart below, Fund Balance accounts for the largest dollar increase from the Fiscal Year 2023-2024 Adopted Budget to the Fiscal Year 2024-2025 Adopted Budget and is the result of using fund balance that had been reserved for the Law Enforcement Officer Special Separation Allowance with funds building up over the past several years. The target for reversions for Fiscal Year 2024-2025 will be \$19,795,160 which is higher than previous years.

Property Taxes is the second largest change in revenue driven by an increase in the tax base as the tax rate remains the same as Fiscal Year 2023-2024. While the Fiscal Year 2024-2025 Recommended Budget included an increase in the property tax rate, the Board of Commissioners reduced the tax rate to the current rate and appropriated additional fund balance.

Charges for Services is the third largest change in terms of dollars with an increase of \$3,289,305. This is driven primarily by Emergency Services and Public Health. Charges for Services in Emergency Services is largely the reimbursement received by the County for Emergency Medical Services and ambulance transports. In Public Health, there is a significant increase based on inoculation services and Medicaid.

The fourth largest increase in revenue is Interest Earnings driven by higher interest rates.

Chart 3- Summary of General Fund Revenue Sources

				Budget to I	Budget	
Total By Revenue Source	<u>F`</u>	Y24 Adopted	<u>F\</u>	/25 Adopted	\$ Change	% Change
Fund Balance	\$	25,852,663	\$	33,338,802	\$ 7,486,139	36.6%
Property Taxes	\$	306,880,680	\$	312,261,912	\$ 5,381,232	1.8%
Charges for Services	\$	32,596,047	\$	35,885,352	\$ 3,289,305	11.1%
Earnings on Investments	\$	5,251,500	\$	7,251,000	\$ 1,999,500	199.7%
Other Financing Sources	\$	13,884,344	\$	15,773,859	\$ 1,889,515	14.0%
Sales Taxes	\$	108,339,384	\$	110,184,461	\$ 1,845,077	1.8%
Other Revenues	\$	12,803,114	\$	13,546,486	\$ 743,372	6.1%
Licenses & Permits	\$	792,450	\$	823,191	\$ 30,741	4.1%
Other Taxes	\$	1,420,000	\$	1,420,000	\$ -	0.0%
Intergovernmental	\$	61,735,082	\$	53,233,076	\$ (8,502,006)	-15.6%
Total Changes	<u>\$</u>	569,555,264	<u>\$</u>	583,718,139	\$ 14,162,875	<u>2.5%</u>

Chart 4 reflects General Fund expenditure changes at the Object Level 1 level across all departments.

Chart 4 - Summary of General Fund Expenditure Changes

			Budget to Budget		
Accounting Category	FY24 Adopted	FY25 Adopted		\$ Change	% Change
Personal Services	191,454,239	202,395,724	\$	10,941,485	6.0%
Payments to Other Agencies	190,289,873	196,937,250	\$	6,647,377	3.7%
Other Financing Uses	4,716,589	5,931,485	\$	1,214,896	33.1%
Professional & Technical Services	13,724,297	14,911,068	\$	1,186,771	9.1%
Purchased Services	32,943,498	33,903,583	\$	960,085	3.0%
Other Operating Costs	13,892,165	14,522,925	\$	630,760	4.7%
Training & Conference	1,127,938	1,191,958	\$	64,020	7.0%
PY Encumbrances	1,800,000	1,800,000	\$	-	0.0%
Capital Outlay	1,903,041	1,357,264	\$	(545,777)	-40.3%
Materials & Supplies	16,934,886	16,103,704	\$	(831,182)	-5.1%
Existing/Committed Debt Service	87,804,443	86,707,689	\$	(1,096,754)	-1.3%
Contingency	12,964,295	7,955,955	\$	(5,008,340)	-80.3%
Total Changes	<u>\$ 569,555,264</u>	\$ 583,718,605	\$	14,163,341	<u>2.5%</u>

Personal Services is the largest expenditure increase for Fiscal Year 2024-2025, based on an increase of \$10,941,485. This increase is based on annualized performance increases year over year, compensation and classification adjustments, an increase in employer contributions to the Local Governmental Employees' Retirement System, health insurance premium increases, and performance increases based on a range of 1-6% - the same level of increases as Fiscal Year 2023-2024. The departments with the most significant increase in Personal Services are the Sheriff's Office, due to compensation and classification increases approved by the Board of Commissioners in September 2023 as well as the approval of funding for an additional Deputy in Rural Hall and the continued funding of the Juvenile Intervention and Investigation Team and the Department of Social Services, due to an increase in positions related to Medicaid Expansion in Fiscal Year 2023-2024 and several positions included in the Fiscal Year 2024-2025 Adopted Budget to address issues with meeting timeliness standards in Food and Nutrition Services and increased workloads.

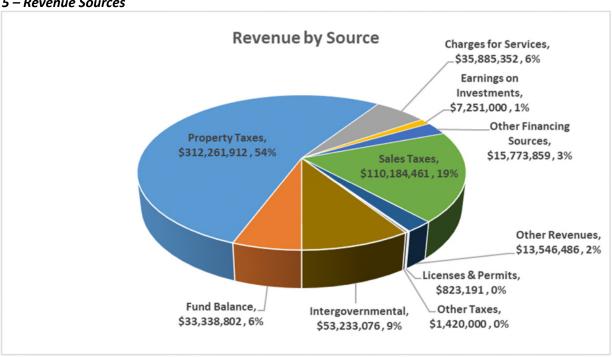
Payments to Other Agencies is the second largest expenditure increase and is mostly related to the increased expenditures for Winston-Salem/Forsyth County Schools - \$5,065,346 compared to the overall expenditure increase of \$6,647,377. While the increase in expenditures for WSFCS is actually \$8,343,151, a portion of this increase will be a transfer to the County Facilities Capital Projects Fund for the Radio System Upgrade. The second largest increase in Payments to Other Agencies is in Behavioral Health Services and this is essentially a shift from Other Contractual Services for contracts with various providers.

Other Financing Uses is the third largest increase in terms of expenditure categories and this can be found in the Winston-Salem/Forsyth County Schools due to the inclusion of \$1,706,805 for the radios request, as mentioned above. Rather than send these funds to the school system, these funds will be transferred to the Radio System Upgrade project that is managed by the County.

Professional and Technical Services is the fourth largest increase in terms of expenditure categories. The department driving this increase is the Sheriff's Office as a result of an increase in the Jail Medical contract with Naphcare.

Purchased Services is the fifth largest expenditure increase, based on an increase of \$960,085, or 3.0%. Significant increases in Other Purchased Services are in N.C. Cooperative Extension Service related to a grant from the North Carolina Department of Agriculture and in General Services due to a new agreement entered into in December 2023 with Genuine Parts Company-NAPA Integrated Business Solutions to provide onsite fleet-related inventory management service.

<u>REVENUE CHANGES</u> Chart 5 – Revenue Sources



Property Taxes and Sales Taxes continue to make up the majority of revenue for the overall county budget. While both sources of revenue are increasing year over year, the percent increase is lower than prior years. There are other revenue challenges as well. For example, another source of revenue the past few years has been the Medicaid Hold Harmless payment from the State and after four years of unexpected revenue, the projection for Fiscal Year 2024-2025 is much lower, resulting in a loss of \$3.5 million. Lastly, over the past three years, the County has included \$6,064,715 as part of a revenue loss calculation from the American Rescue Plan Act that allowed the County to claim \$18,194,145 in lost revenue as a result of the COVID-19 pandemic. Additional rules from the U.S. Treasury

allow the County to claim more in lost revenue but the remaining balance had already been allocated to outside agencies and other County projects. However, through reversions and the ability to claim interest earnings, the Fiscal Year 2024-2025 budget does include \$3,235,351 from the Pandemic Response Special Revenue Fund, leaving a balance of \$2,829,364. This is funded by using unallocated funds from the 2023 Pay-Go CPO as well as some inflation contingency funds from the 2022 Pay-Go CPO.

Interest income continues to result in revenue growth and while it is included in the Adopted budget for Fiscal Year 2024-2025, it is not prudent to continue to expect such high levels of returns moving forward.

Sales Taxes

- Over the past several years, Forsyth County has received sales taxes from three (3) statutory Articles: 39, 40, and 42 under Chapter 105 of the North Carolina General Statutes. These Articles are levied by all 100 counties in North Carolina and the total local sales tax levied for these three Articles is 2%. In March 2020, Forsyth County voters approved a referendum authorizing the Board of Commissioners to levy an additional sales tax Article 46 which is a one-quarter cent sales tax, meaning the total local sales tax levied in Forsyth County is now 2.25%.
- The resolution directing the Board of Elections to place the Article 46 referendum on the March 2020 ballot indicated the desire of the Board of Commissioners that teacher supplements strive to be at the level of the top five school systems in North Carolina.
- For Fiscal Year 2024-2025, local option sales taxes are projected to generate \$110,184,461, an increase of \$1,845,077, or 1.7% as demonstrated in the table below:

Chart 6 - Sales Tax Projection by Article

SALES TAX REVENUE	FY24 Adopted	FY25 County Projection	\$Δ from CY Adopted	% Δ from CY Adopted
Article 39	38,731,039	40,124,367	1,393,328	3.6%
Article 40	24,228,185	24,618,343	390,158	1.6%
Article 42	25,097,763	24,878,521	(219,242)	-0.9%
Article 46	20,282,397	20,563,231	280,834	1.4%
TOTAL	108,339,384	110,184,461	1,845,077	1.7%
TOTAL (not including Article 46)	88,056,987	89,621,230	1,564,243	1.8%

- Sales Tax revenue can be volatile and difficult to project due to the lag in time between when this revenue is collected and when it is distributed to the County. When the COVID-19 pandemic started in March 2020, many economists projected a significant decrease in Sales Tax revenue which did not happen. Over the past couple of years, the growth in this source of revenue has been difficult to explain with other economic news predicting a recession. While Sales Tax revenue is increasing for Fiscal Year 2024-2025, it does appear that the significant growth in this revenue source is slowing down to more normal growth.
- For Fiscal Year 2024-2025, Sales Taxes account for 18.9% of total General Fund revenues slightly lower than the percentage in Fiscal Year 2023-2024 (19.0%).
- Another area of concern when forecasting Sales Tax revenue relates to sales tax refunds. As demonstrated in *Chart 7*, over the past nine years, refunds averaged 9.9% of gross collections for the County. For Fiscal Year 2022-2023, the percentage of refunds to gross sales tax collections in *Chart 6* are for the full fiscal year. For Fiscal Year 2023-2024, the percentage is through February 2024.

 Refunds are difficult to predict and they do impact actual revenue received by the County on a monthly and annual basis due to two large non-profit hospital systems being eligible for refunds.

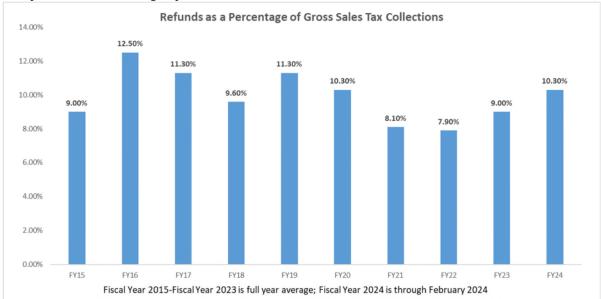
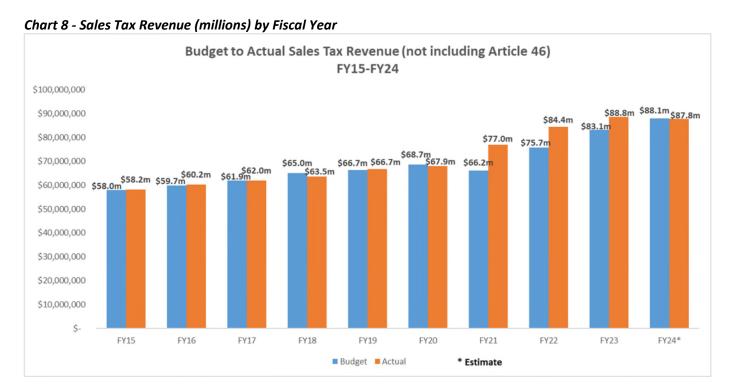


Chart 7 - Refunds as a Percentage of Gross Sales Tax Collections

Chart 8 illustrates Budgeted to Actual Sales Tax revenue over the past ten years. The chart also illustrates how sales tax revenue can be impacted by the economy as evidenced by the lower sales tax numbers during the Great Recession years.

Chart 8 also demonstrates how difficult it can be to predict Sales Tax revenue as the County has realized excess Sales Tax revenue compared to Budget five of the past ten years and received less revenue than budgeted four of the past ten years. Fiscal Year 2023-2024 is an estimate based on revenue received through February and again, it appears the County will receive excess sales tax revenue.



Ad Valorem Taxes

- Ad Valorem taxes account for 53.5% of the County's General Fund revenue, compared to 53.9% in the Fiscal Year 2023-2024 Adopted Budget. For the Fiscal Year 2024-2025 Adopted Budget, the total taxable value used is \$46.076 billion compared to \$45.268 billion used in the Fiscal Year 2023-2024 Adopted Budget.
- The collection percentage used in the Fiscal Year 2024-2025 Adopted Budget is 99.33% compared to 99.35% used in the Fiscal Year 2023-2024 Adopted Budget. North Carolina General Statute 159-13(6) allows counties to use the collection rate that was realized as of the most recently completed full year (Fiscal Year 2023).
- The revenue generated by the Ad Valorem Property Tax is projected to be \$310,211,913 based on a tax rate
 of 67.78¢ and the collection rate of 99.33%. Chart 8 provides the property tax revenue calculation for Fiscal
 Year 2024-2025.

Chart 9 - Property Tax Revenue Calculation

FY25 Values - 5/1/24		\$46,076,180,588
Total Property Tax Levy 2024-2025		\$312,304,352
Total Property Tax Levy @ 99.33%		\$310,211,913
	1¢ Equivalent =	\$4,577,669

- Again, the Fiscal Year 2024-2025 Adopted Budget includes an Ad Valorem Property Tax Rate of 67.78¢, the same rate as the Fiscal Year 2023-2024 Adopted Budget.
- As mentioned previously, the County's Ad Valorem Property Tax Rate is essentially comprised of five (5) different rates: 1) 56.28¢ the rate to provide County services; 2) 4.30¢ the rate for the 2006 and 2008 Education Debt Leveling Plans (EDLP) implemented to pay debt service on \$250 million of 2006 voterapproved Education bonds and \$62.5 million of 2008 voter-approved debt; 3) 0.55¢ the rate for the Library Debt Leveling Plan (LDLP) established to pay debt service on the 2010 Library Bonds; 4) 5.45¢ the rate for the November 2016 Bond Referenda for Public Improvement bonds for WSFCS, FTCC, and Parks; and 5) 1.20¢ the rate for the new Court Facility that is being built to replace the current Hall of Justice. The chart on the following page provides an overview of the history of the Ad Valorem Property Tax Rate in Forsyth County over the past ten years.

Property Tax History FY16-FY25 0.8000 Increase of .020¢ for Court Decrease of .010¢ due to Increase of .029¢ for 2016 Facility and .010¢ for Teacher Successful Article 46 Library Debt Bond Referendum; Supplements Decrease due to Referendum **Leveling Plan Tax** Overall Tax Rate Decrease Revaluation for all tax rates, Rate (formalized in due to Revaluation except Public Improvement 0.7535 Debt Leveling, which was a 0.7500 0.7435 planned increase: 0.0200 Commissioners decrease 0.7310 0.7310 0.0200 0.7235 0.7235 tax rate by additional .01¢ 0.0290 0.0290 0.0290 0.0290 0.7000 0.0451 0.6778 0.6778 0.6778 0.6778 0.0120 0.6500 0.6000 0.0430 0.0430 0.5500 0.5000

Chart 10 - Property Tax History by Fiscal Year

 Based on the per penny equivalent of \$4,577,669, the Ad Valorem Property Tax Rate for County Services (56.28¢) is generating \$257,579,322 compared to \$253,111,083 generated in Fiscal Year 2023-2024, an increase of \$4,468,217, or 1.8%.

* Revaluation

FY21

FY22*

■ Public Improvement Debt Leveling

FY23

FY24

■ Courthouse Debt Leveling

FY20

■ Library Debt Leveling

FY25

Debt Leveling, Lottery Funds, and Debt Service Revenue

FY18*

■ Education Debt Leveling

FY19

0.4500

FY16

FY17

Operating

- Debt leveling is a concept by which the County dedicates a portion of the tax rate to apply to debt service
 for a particular purpose. The County has four debt leveling plans in place: the 2006 Education Debt Leveling
 Plan (EDLP) and 2008 Education Debt Leveling Plans are merged together at 4.30¢, the 2015 Library Debt
 Leveling Plan at 0.55¢, the 2016 Public Improvement Bond Debt Leveling Plan at 5.45¢, and the Court
 Facilities Debt Leveling Plan at 1.20¢.
- The Fiscal Year 2024-2025 Adopted Budget anticipates \$3,650,000 in lottery funds through a transfer from
 the State Public School Building Capital Fund (if lottery funds were distributed based on the statutory
 allocation when the General Assembly approved the lottery, the County would be projected to receive over
 \$7 million).
- The final revenue source with Debt Service is Intergovernmental Revenue from the Qualified School Construction Bond Federal credits and a payment from the City of Winston-Salem for their portion of the debt service cost for the First and Chestnut Parking Deck.

Fund Balance Appropriated

- The Fiscal Year 2024-2025 Adopted Budget includes \$19,795,160 of Unreserved Fund Balance and will be the target for reversions from departments at the end of the fiscal year.
- The Board of Commissioners set a policy that requires the County to maintain undesignated fund balance equal to 14% of expenditures of the subsequent year's budget. With the Fiscal Year 2024-2025 Adopted Budget totaling \$583,718,640, the County will require \$81,720,610 to be reserved in fund balance.

EXPENDITURE AND COUNTY DOLLAR CHANGES

Personal Services (salaries and benefits) affect almost all departments of Forsyth County government. The Fiscal Year 2024-2025 Adopted Budget includes significant increases in this area due to comp and class adjustments made during the current fiscal year, Performance Pay increases, increases in retirement, and potential comp and class adjustments.

Employee Compensation Adjustment

- Employee Benefits
 - O Health Insurance is increasing 2.0% while Dental costs are not projected to increase in Fiscal Year 2024-2025. Included in the employee health and dental plans are Retirees who may remain on the County's health plan and are treated like an employee until they reach the age of 65 if they have 20 years of service. Revenue from Retirees reflects the employee share of the health plan paid by retirees.
- Performance Adjustments
 - The Fiscal Year 2024-2025 Adopted Budget assumes average performance adjustments of approximately 3.63%, with a range of 1% 6%, which is the same adjustment included in the current year budget. The percentage for performance adjustments is based upon employee ratings from the annual performance reviews. This percentage is applied to the market rate of an employee's position class. The total budgeted amount for Performance Adjustments plus benefits is \$2,795,781.
- Compensation/Classification Adjustments
 - The Fiscal Year 2024-2025 Adopted Budget also includes \$1,890,000 for compensation and classification adjustments for positions across all County departments, which is a decrease of \$910,000 from Fiscal Year 2023-2024 Adopted Budget.
- 401(k) for Non-Law Enforcement Employees
 - The Fiscal Year 2024-2025 Adopted Budget continues to fund the 2.5% 401(k) contribution for all non-law enforcement employees. The benefits of the 401k plan include transferability, interest accrual, employee contribution of pre-tax dollars, the ability to roll other retirement plans into a 401(k), and retirement planning. Sworn law enforcement employees receive a statutorily required 5% employer 401(k) contribution.

EXPENDITURES BY SERVICE AREA

The following section of the Overview of Changes provides information on the different service areas of Forsyth County and how they make up the Fiscal Year 2024-2025 Adopted Budget. As evidenced in the chart below, Education, Public Safety, and Debt Service are the largest service areas in terms of expenditures. Social Services and Health, two critical components of County government, are the next two largest services areas.

General Fund Expenditures by Service Area Community and Economic Culture and Recreation, Development, 10,137,053, 20,150,944,3.5% 1.7% Administration and Support, 39,297,627,6.7% General Government. 26,984,466,4.6% Debt Service, 88,758,055, Community Grants, 15.2% 2,217,250,0.4% Public Safety, 104,714,750 Education, 191,829,896,32.9% Health and Human Services, 95,982,084,16.4% Environmental Management, 3,646,515,0.6%

Chart 11 - Expenditures by Service Area

Public Safety Service Area

One of the goals of the County is to provide a safe community for the public. Each department within this service area plays a key role in the County meeting this objective.

The Public Safety Service Area includes the Emergency Management, the Sheriff's Office, Emergency Services, and the Family Justice Center. The Adopted budget for this service area is 17.9% of the General Fund budget or \$104,714,750. The Sheriff's Office and Emergency Services account for the majority of expenses and revenues in the Public Safety Service Area.

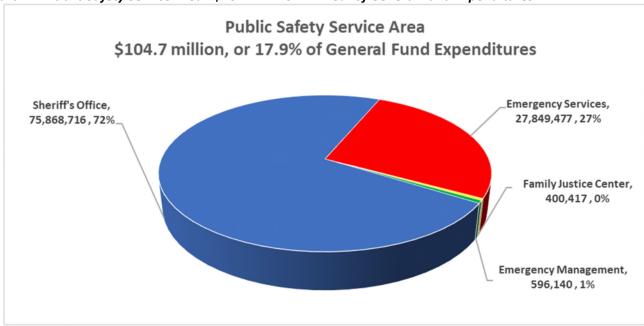


Chart 12 - Public Safety Service Area - \$104.7 million - 17.9% of General Fund Expenditures

Sheriff's Office

- The Sheriff's Office makes up 72.5% of the Service Area. The Fiscal Year 2024-2025 Adopted Budget for the Sheriff's Office reflects a \$4,992,386 increase in net County dollars compared to the Fiscal Year 2023-2024 Adopted Budget.
- As mentioned above, the significant driver affecting the Sheriff's Office Fiscal Year 2024-2025 Adopted Budget is the increase in compensation for law enforcement and detention officers approved by the Board of Commissioners in September 2023. Personal Services in the Sheriff's Office is increasing \$4,754,127.
- In addition to the increase in Personal Services, there are increases related to the Law Enforcement Detention Center including the jail medical contract with Naphcare that is up \$592,307 and the food service agreement with Aramark that is up \$159,520.
- The Sheriff's Office submitted several Alternate Service Level requests, which can be found in the appendices. The Alternate Service Level requests for the expansion of the Community Policing contract in Rural Hall and continued funding for the Juvenile Intervention and Investigation Team were included in the Fiscal Year 2024-2025 Adopted Budget. For the Juvenile Intervention and Investigation Team request, \$330,000 was approved by the Board of Commissioners and the Sheriff's Office is eliminating ten vacant Detention Officer positions in the Law Enforcement Detention Center in order for nine positions to continue to be funded.

Emergency Services

- The Emergency Services department consists of Fire, 911 Communications, Interagency Communications, Emergency Medical Services, and Medical Examiner and makes up 26.6% of the Service Area.
- The Fiscal Year 2024-2025 Adopted Budget for Emergency Services reflects a \$582,303, or 4.9% decrease in net County dollars. The decrease in net County dollars is driven by increased revenue, primarily related to Emergency Medical Services.
- Expenditures are increasing \$731,966 over the Fiscal Year 2023-2024 Adopted Budget, largely due to increases in Personal Services, Professional and Technical Fees, and Materials and Supplies. However, revenue is increasing \$1,464,211, based on increased Charges for Services, which reduces net County dollars.
- Fiscal Year 2024-2025 marks the third year of facilitating Winston-Salem Fire Department dispatch and call
 taking in 911 Communications. Eight Full-Time Telecommunicators were included in the Fiscal Year 20222023 Adopted Budget with the full cost funded by the City of Winston-Salem in Fiscal Year 2023 and the
 County taking on more of the cost each year over the next four years. As such, the City of Winston-Salem is
 paying for 60% of these positions in Fiscal Year 2024-2025.
- Interagency Communications ...
- The Mobile Integrated Healthcare Program (MIHP) where Paramedics provide wellness checks, triage and management for high-risk patients and frequent emergency service callers who make repeated emergency department visits is funded differently from prior years. In the past, this program has been funded using the County's Maintenance of Effort allocation for behavioral health services. For Fiscal Year, 2024-2025, the program is primarily funded with the \$12,500,000 the County received from the State in 2022, appropriated in the Pandemic Response Special Revenue Fund. One goal of the program is to improve stability and recovery of high-risk patients, thus minimizing unnecessary use of emergency department and ambulance services. Many patients treated through this program are dealing with mental health issues, so the cost of this program has been approved as an allowable expense from the State. This program is partially funded by \$100,000 of the County's Maintenance of Effort allocation for Fiscal Year 2024-2025.

Bridges to Hope Family Justice Center

• The Bridges to Hope Family Justice Center Fiscal Year 2024-2025 Adopted net County dollars are decreasing \$7,518.

Emergency Management

Emergency Management is a joint City/County program administered by the City of Winston-Salem through
the City/County Cooperative Financing Agreement. This agreement outlines the formula or methodology
by which the costs for the City and County are split.

Environmental Management Service Area

The Environmental Management Service Area consists of Environmental Assistance and Protection (EAP) and the City/County Inspections division of City/County Planning and Community Development. This service area makes up \$3,646,515, or 0.6% of the Fiscal Year 2024-2025 Adopted Budget.

Environmental Management Service Area \$3.6 million, or 0.6% of General Fund Expenditures

Environmental Assistance and Protection, 3,043,975, 83%

Chart 13 - Environmental Management Service Area - \$3.6 million - 0.6% of General Fund Expenditures

Environmental Assistance and Protection

- Environmental Assistance and Protection represents the largest portion of this service area at 83.5%. Net County dollars are increasing \$26,075, or 1.3%.
- The main cost drivers of the Budget are in Personal Services and Purchased Services. The most significant
 percentage increase is in Payments to Other Agencies for the lease payment to the Town of Kernersville for
 the County recycling center.

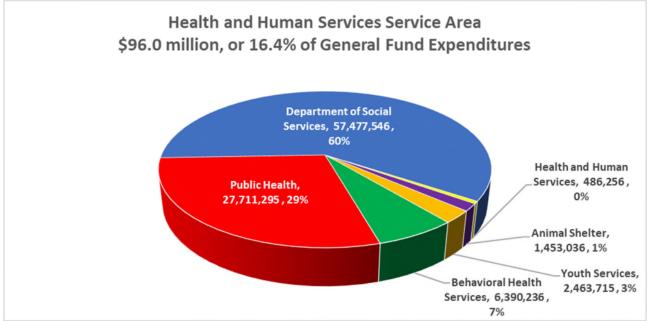
Inspections

• Inspections is a joint City/County program administered by the City of Winston-Salem through the City/County Cooperative Financing Agreement. This agreement outlines the formula or methodology by which the costs for the City and County are split. The methodology takes into account revenue received from both City inspections and County inspections and net expenses are then divided up.

Health and Human Services Service Area

The Health and Human Services Service Area consists of Animal Shelter, Youth Services, Health and Human Services, the Department of Social Services, Public Health and Behavioral Health Services. The service area makes up 16.4%, or \$95,982,084 of the Fiscal Year 2024-2025 Adopted Budget.

Chart 14 - Health and Human Services Area - \$95.6 million – 16.4% of General Fund Expenditures



Animal Shelter

• In prior years, Animal Services was shown in the Public Safety service area and also incorporated into the Sheriff's Office budget. With the decision by the Humane Society to terminate their agreement with the County in 2023 and the Sheriff's Office maintaining Animal Control responsibilities, the shelter operations are shifting to Health and Human Services. The Animal Shelter's net County dollars are increasing \$189,191, driven largely by reduced revenue of \$71,000.

Youth Services

• Youth Services makes up 2.6% of the Health and Human Services Service Area. Expenditures reflected in Youth Services are for payments to the Department of Public Safety for housing Forsyth County juveniles at youth detention facilities outside the County and for pass-through funds for the Juvenile Crime Prevention Council (JCPC). Youth Services net County dollars are increasing \$150,000, or 14.3%.

Health and Human Services

• Health and Human Services consists of five positions – two of which were in Public Health and three of which were in the Department of Social Services until Fiscal Year 2023-2024.

Social Services

- The Department of Social Services (DSS) Fiscal Year 2024-2025 Adopted Budget reflects a net County dollar increase of \$1,308,803, or 5.5% over the Fiscal Year 2023-2024 Adopted Budget. This year-over-year increase is based on expenditure increases of \$4,198,372 offset by increases in revenue of \$2,889,569.
- Personal Services is increasing \$3,720,887, or 10.1%. As mentioned earlier, this is driven by an increase in
 positions during Fiscal Year 2023-2024 for Medicaid Expansion and new positions included in the Fiscal Year
 2024-2025 Adopted Budget.

• Funding for adult placements and youth placements that had been budgeted in Behavioral Health Services and then transferred to the Department of Social Services is funded directly in the department for Fiscal Year 2024-2025.

Public Health

- The Fiscal Year 2024-2025 Adopted Budget for Public Health makes up 28.6% of the Health and Human Services Service Area. For Fiscal Year 2024-2025, net County dollars are increasing \$669,017, or 4.4% over the Fiscal Year 2023-2024 Adopted Budget. Expenditures are decreasing \$587,158 and revenue is decreasing by \$1,256,175.
- Significant decreases in expenditures are found in Professional and Technical Fees and Materials and Supplies. Expenditures in Professional and Technical Fees are primarily related to Temporary Help and the decrease is related to funding associated with the COVID-19 pandemic being eliminated. The decrease in Materials and Supplies is also primarily related to funding associated with the COVID-19 pandemic being eliminated.
- Personal Services is not increasing as much as other departments due to reduced funding in the Women, Infants, and Children (WIC) program, resulting in reductions in positions in that program.
- Public Health submitted several Alternate Service Level requests to enhance services. One Alternate Service
 Level request was included in the Fiscal Year 2024-2025 Recommended Budget for a Nurse Practitioner that
 the Medical Director is requiring and the Board of Commissioners agreed with this recommendation. The
 Board of Commissioners also approved a request for five additional School Health Nurses. These positions
 had been funded by the Winston-Salem/Forsyth County School System through their ESSR funding. As the
 ESSR funds have expired, the school system requested funding to continue these positions. Rather than
 fund these positions through the school system, these positions will be Public Health positions.

Behavioral Health Services

- The County has allocated \$4,026,677 of Maintenance of Effort dollars included in behavioral health services since the merger of CenterPoint Human Services and Cardinal Innovations and has continued at that level after Partners Health Management became the County's Managed Care Organization to manage behavioral health care services. The \$4,026,677 has been used at the discretion of the County to provide various services by contracting with outside agencies as well as funding County-managed programs such as the Stepping Up program and the Mobile Integrated Healthcare Program. Over the years, the spending for behavioral health services has been budgeted slightly higher than \$4,026,677 due to the appropriation of behavioral health fund balance.
- For Fiscal Year 2024-2025, net County dollars are increasing \$791,670 due to the reduced revenue in the Pharmacy and reduced use of behavioral health fund balance.
- While not shown in the General Fund, in addition to the County dollars for behavioral health services, the County anticipates receiving \$19.7 million from the Opioid Settlement over the next several years and these expenditures are captured in a Special Revenue Fund.
- Other Behavioral Health expenditures that are not captured in Behavioral Health include the Mobile Integrated Healthcare Program in Emergency Services and two behavioral health projects in the Law Enforcement Detention Center.

The County is also contracting with several agencies to provide services and a full list of the allocations can be found in the General Fund section of the document.

Education Service Area

The Education Service Area comprises 32.9% or \$191,829,896 of the Fiscal Year 2024-2025 Adopted Budget. The Winston-Salem/Forsyth County Schools (WSFCS), Forsyth Technical Community College (FTCC), and NC Cooperative Extension make up the service area but the most significant expenditure within this service area is the local appropriation to the Winston-Salem/Forsyth County Schools.

Chart 15 demonstrates how funding in the education service area is allocated across these three organizations.

Chart 15 - Education Service Area = \$191.8 million or 32.9% of General Fund Expenditures **Education Service Area** \$191.8 million, or 32.9% of General Fund Expenditures Winston-Salem/Forsyth. County Schools, 177,441,136,93% **NC Cooperative** Extension, 2,237,070, 1% Forsyth Technical Community College, 12,151,690,6%

NC Cooperative Extension

- Chart 14 illustrates that North Carolina Cooperative Extension continues to account for a very small portion (1.2%) of the total appropriation for the Education Service Area (\$191,829,896) for Fiscal Year 2024-2025.
- The Fiscal Year 2024-2025 Adopted Budget for NC Cooperative Extension reflects a net County dollar increase of 2.8% or \$65,855 over the Fiscal Year 2023-2024 Adopted Budget. This increase is based on increased expenditures of \$986,794 and increased revenues of \$920,939.
- As referenced above, expenditures and revenues are both up rather significantly in Fiscal Year 2024-2025 due to a grant award of \$1,000,000 from the North Carolina Department of Agriculture Soil and Water Streamflow Rehabilitation Assistance Program (STRAP) to assist with the structural rehabilitation or replacement of spillway systems of Town Fork Watershed Structure.
- Additionally, the Board of Commissioners approved an Alternate Service Level request to shift a part-time position to full-time that was requested by the Soil and Conservation Board.

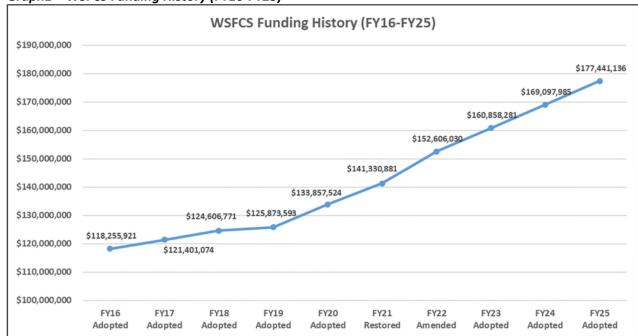
Forsyth Technical Community College

- Forsyth Technical Community College (FTCC) represents 6.3% of the Service Area. Net County dollars are increasing \$340,680, or 2.9% in the Fiscal Year 2024-2025 Adopted Budget when compared to the Fiscal Year 2023-2024 Adopted Budget.
- The increase in net County dollars is based on increases in Contractual Services and Materials and Supplies. Funds are included in Enhanced Contingency to account for salary and/or benefit increases that may be included in the State's budget.

Winston-Salem/Forsyth County Schools

- The Winston-Salem/Forsyth County School System makes up 92.5% of the Service Area. For Fiscal Year 2024-2025, Winston-Salem/Forsyth County Schools requested an increase of \$20,148,036 over the Fiscal Year 2023-2024 Adopted Budget, primarily related to pay and benefit increases anticipated to be included in the State budget as well as salary adjustments for classified staff, increases in their custodial contract, and additional teacher supplements. Other requested increases include funds for programs previously funded by Elementary and Secondary School Emergency Relief (ESSER) dollars including pre-k education, school nurses and social workers as well as a computer refresh. Lastly, there was a request for bus and school radio upgrades.
- The Fiscal Year 2024-2025 Adopted Budget is \$177,441,136, an increase of \$8,343,151, or 4.9% over the
 Fiscal Year 2023-2024 Adopted Budget. This increase provides funding for salary adjustments, ten social
 workers, Pre-K programming, and part of the computer refresh. \$1,706,805 for the bus and school radio
 upgrade is included as well but these funds will be managed by the County.
- Graph 1 illustrates the history of funding for WSFCS over the past ten years.

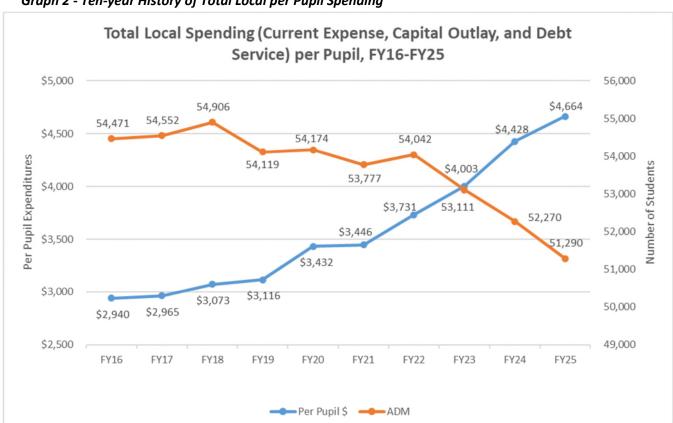




The actual General Fund expenditures for WSFCS are greater than the \$177.4 million shown in Chart 14. In
Debt Service, approximately \$61.78 million of the budget for Debt Service is directly related to debt
associated with school construction bonds issued over the years. Showing debt service payments for schoolrelated bonds on the same page as the current expense appropriation provides a more accurate picture of

the level of support the County provides to the School System and this can be found in the Program Summary in the General Fund section of the budget document.

- As mentioned earlier in the Overview of Changes, in March 2020, Forsyth County voters approved a referendum authorizing the Board of Commissioners to levy an additional sales tax – Article 46 – which is a one-quarter cent sales tax. The Board of Commissioners has dedicated 100% of the proceeds from this sales tax to the Winston-Salem/Forsyth County Schools for teacher supplements. It is projected that this sales tax will generate \$20,563,231 in Fiscal Year 2024-2025.
- Additionally, in FY11, Forsyth County Commissioners approved the creation of a Schools Capital Maintenance Capital Projects Ordinance to fund routine, lifecycle maintenance and repairs. The purpose of the capital projects ordinance is to ensure a consistent revenue stream to fund the County's statutory responsibility for school buildings. The sources of funding for the annual projects ordinance are 2/3rds bonds (issued every other year) and an annual appropriation from the General Fund. For Fiscal Year 2024-2025, \$1,735,000 of the Schools appropriation will be transferred to the WSFCS Capital Maintenance Capital Projects Ordinance to continue this arrangement.
- Per Pupil Spending is used most often when discussing school funding. The Fiscal Year 2024-2025 Adopted Budget increases per pupil spending to \$4,632 per pupil (based on a projected average daily membership of 51,290 (non-Charter School) students per the North Carolina Department of Public Instruction (NCDPI) forecast compared to total spending including debt service. Graph 1 provides a ten-year view of the local spending per pupil for the WSFCS System.



Graph 2 - Ten-year History of Total Local per Pupil Spending

Culture & Recreation Service Area

The Culture and Recreation Service Area is comprised of two departments: Library and Parks. This service area makes up \$20,150,944, or 3.5% of the Fiscal Year 2024-2025 Adopted Budget.

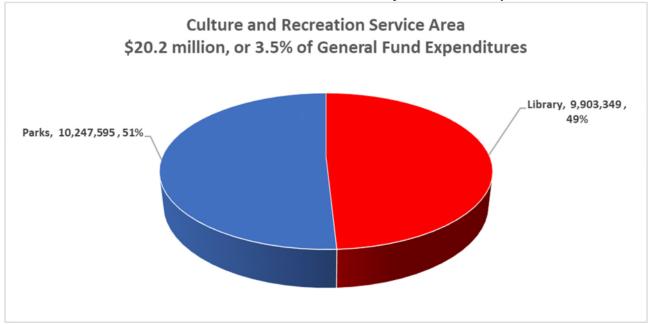


Chart 16 - Culture & Recreation Service Area - \$20.2 million - 3.5% of General Fund Expenditures

Library

• The Library makes up 49.1% of the Culture and Recreation Service Area. The Fiscal Year 2024-2025 Adopted Budget for the Library reflects a net County dollar increase of \$237,063 or 2.6% over the Fiscal Year 2023-2024 Adopted Budget. The increase is driven by increased expenditures of \$131,168 and decreased revenues of \$105,895.

Parks

- The Parks Department makes up 50.1% of the Culture and Recreation Service Area in the Fiscal Year 2024-2025 Adopted Budget and reflects a \$184,069 net County dollar decrease from the Fiscal Year 2023-2024 Adopted Budget.
- The driver of the net County dollar decrease is revenue increases of \$494,552, offset by expenditure increases of \$310,483.
- The County strives to operate commercial aspects of Tanglewood Park as an Enterprise activity where revenues offset expenditures, much like a business. The goal each year is for the County dollars for Tanglewood Park to be below \$1,500,000. The chart on the following page demonstrates the enterprise activities at Tanglewood Park, as well as the maintenance cost and the 'subsidy' for Fiscal Year 2024-2025 is below the target of \$1,500,000.

Chart 17 – Tanglewood Park Enterprise Activities

Chart 17 - Tang	,,,,,,,,,,,,,,,,,,,,,,,,,,,,,,,,,,,,,,,	FY21	FY22	FY23	FY24	FY24	FY25
Golf		Actual	Actual	Actual	Adopted	Estimate	Adopted
	Expenditures	\$ 1,730,286	\$ 1,857,678	\$ 1,999,390	\$ 2,183,875	\$ 2,143,219	\$ 2,240,981
Operations	Revenues	\$ 2,283,669	\$ 2,179,448	\$ 2,290,701	\$ 2,335,650	\$ 2,532,500	\$ 2,705,750
	Net	\$ 553,383	\$ 321,770	\$ 291,311	\$ 151,775	\$ 389,281	\$ 464,769
Overhead	Expenditures	\$ 106,574	\$ 104,867	\$ 118,182	\$ 116,392	\$ 115,375	\$ 125,230
	Expenditures	\$ 1,836,860	\$ 1,963,175	\$ 2,117,572	\$ 2,300,267	\$ 2,258,594	\$ 2,366,211
Golf Total	Revenues	<u>\$ 2,283,669</u>	<u>\$ 2,179,448</u>	\$ 2,290,701	\$ 2,335,650	\$ 2,532,500	\$ 2,705,750
	Net	\$ 446,809	\$ 216,273	\$ 173,129	\$ 35,383	\$ 273,906	\$ 339,539
Accommod	ations	FY21 Actual	FY22 Actual	FY23 Actual	FY24 Adopted	FY24 Estimate	FY25 Adopted
	Expenditures	\$ 102,835	\$ 24,204	\$ 22,277	\$ 24,000	\$ 21,500	\$ 28,500
Operations	Revenues	\$ 37,604	\$ 49,893	\$ 40,063	\$ 24,000	\$ 12,500	\$ 44,700
- P	Net	\$ (65,231)		\$ 17,786	\$ -	\$ (9,000)	
	Expenditures	\$ 108,506	\$ 133,956	\$ 125,652	\$ 193,119	\$ 151,018	\$ 186,005
Campground	Revenues	\$ 408,964	\$ 406,355	\$ 374,686	\$ 416,000	\$ 380,000	\$ 408,000
	Net	\$ 300,458	\$ 272,399	\$ 249,034	\$ 222,881	\$ 228,982	\$ 221,995
Accom Overhe		\$ 23,233	\$ 21,941	\$ 33,220	\$ 26,171	\$ 20,411	\$ 26,873
	Expenditures	\$ 234,574	\$ 180,101	\$ 181,149	\$ 243,290	\$ 192,929	\$ 241,378
Total	Revenues	\$ 446,568	\$ 456,248	\$ 414,749	\$ 440,000	\$ 392,500	\$ 452,700
	Net	\$ 211,994	\$ 276,147	\$ 233,600	\$ 196,710	\$ 199,571	\$ 211,322
Consider Front		FY21	FY22	FY23	FY24	FY24	FY25
Special Eve	nts	Actual	Actual	Actual	Adopted	Estimate	Adopted
Festival of	Expenditures	\$ 594,463	\$ 642,564	\$ 639,240	\$ 620,540	\$ 543,316	\$ 744,488
Lights	Revenues	\$ 900,281	\$ 1,313,706	\$ 1,221,983	\$ 1,266,100	\$ 1,260,000	\$ 1,273,800
Ligitts	Net	\$ 305,818	\$ 671,142	\$ 582,743	\$ 645,560	\$ 716,684	\$ 529,312
	Expenditures	\$ 162,957	\$ 162,957	\$ 178,512	\$ 217,258	\$ 200,826	\$ 224,792
Special Events	Revenues	\$ 134,157	\$ 251,310	\$ 261,189	\$ 242,875	\$ 241,500	\$ 250,825
	Net	\$ (28,800)	\$ 88,353	\$ 82,677	\$ 25,617	\$ 40,674	\$ 26,033
	Expenditures	\$ 145,088	\$ 289,908	\$ 340,277	\$ 494,152	\$ 405,772	\$ 490,563
Pool	Revenues	<u>\$ 170,162</u>	<u>\$ 376,705</u>	\$ 335,018	\$ 463,300	\$ 441,800	\$ 488,800
	Net	\$ 25,074	\$ 86,797	\$ (5,259)	\$ (30,852)	\$ 36,028	\$ (1,763)
	Expenditures	\$ 14,950	\$ 770	\$ 32,915	\$ 28,900	\$ 31,000	\$ 33,000
Tennis	Revenues	\$ 13,502	\$ 13,252	\$ 11,309	\$ 12,000	\$ 12,500	\$ 12,650
	Net	\$ (1,448)		\$ (21,606)	\$ (16,900)		\$ (20,350)
Seasonal Overl	nead	\$ 83,360	\$ 92,957	\$ 104,098	\$ 105,666	\$ 105,520	\$ 111,467
Total	Expenditures	\$ 1,000,818	\$ 1,189,156	\$ 1,295,043	\$ 1,466,516	\$ 1,286,434	\$ 1,604,310
	Revenues	\$ 1,218,102	\$ 1,954,973	\$ 1,829,499	\$ 1,984,275	\$ 1,955,800	\$ 2,026,075
	Net	\$ 217,284	\$ 765,817	\$ 534,456	\$ 517,759	\$ 669,366	\$ 421,765
Total Enter	prise	FY21 Actual	FY22 Actual	FY23	FY24 Adopted	FY24	FY25
	Expenditures	\$ 3,072,252	\$ 3,332,432	Actual \$ 3,593,764	\$ 4,010,073	Estimate \$ 3,737,957	Adopted \$ 4,211,899
	Revenues	\$ 3,948,339	\$ 4,590,669	\$ 4,534,949	\$ 4,759,925	\$ 4,880,800	\$ 5,184,525
	Net	\$ 876,087	\$ 1,258,237	\$ 941,185	\$ 749,852	\$ 1,142,843	\$ 972,626
D/laintana		FY21	FY22	FY23	FY24	FY24	FY25
Maintenar	ice	Actual	Actual	Actual	Adopted	Estimate	Adopted
	Expenditures	\$ 1,795,429	\$ 1,983,708	\$ 2,030,720	\$ 2,422,937	\$ 2,210,890	\$ 2,515,203
Operations	Revenues	\$ 210,315	\$ 220,559	\$ 213,369	\$ 212,720	\$ 218,500	\$ 220,890
	Net	\$ (1,585,114)	\$ (1,763,149)	\$ (1,817,350)	\$ (2,210,217)	\$ (1,992,390)	\$ (2,294,313)
	Expenditures	\$ 3,317	\$ 9,655	\$ -	\$ -	\$ -	\$ -
Mallard Lake	Revenues	\$ 2,012	\$ 3,661	\$ -	<u>\$ -</u>	<u>\$ -</u>	<u>\$ -</u>
	Net	\$ (1,305)			\$ -	\$ -	\$ -
	Expenditures	\$ 1,798,746	\$ 1,993,363	\$ 2,030,720	\$ 2,422,937	\$ 2,210,890	\$ 2,515,203
Total	Revenues	\$ 212,327	\$ 224,220	\$ 213,369	\$ 212,720	\$ 218,500	\$ 220,890
	Net	\$ (1,586,419)	\$ (1,769,143)	\$ (1,817,350)	\$ (2,210,217)		\$ (2,294,313)
Totals		FY21	FY22	FY23	FY24	FY24	FY25
	Even and it was a	Actual	Actual	Actual	Adopted	Estimate	Adopted
Tanglewood	Expenditures	\$ 4,870,998	\$ 5,325,795	\$ 5,624,483	\$ 6,433,010	\$ 5,948,847	\$ 6,727,102 \$ 5.405.415
Total	Revenues Net	\$ 4,160,666 \$ (710,332)	\$ 4,814,889 \$ (510,906)	\$ 4,748,319 \$ (876,165)	\$ 4,972,645 \$ (1,460,365)	\$ 5,099,300 \$ (849,547)	
	Net	\$ (710,332)	\$ (510,906)	\$ (876,165)	(400,305) ب	\$ (849,547)	\$ (1,321,687)

Community & Economic Development Service Area

The Community & Economic Development Service Area consists of Community and Economic Development, Planning, and the Smith Reynolds Airport. This service area makes up \$10,137,053 or 1.7% of General Fund expenditures in the Fiscal Year 2024-2025 Adopted Budget.

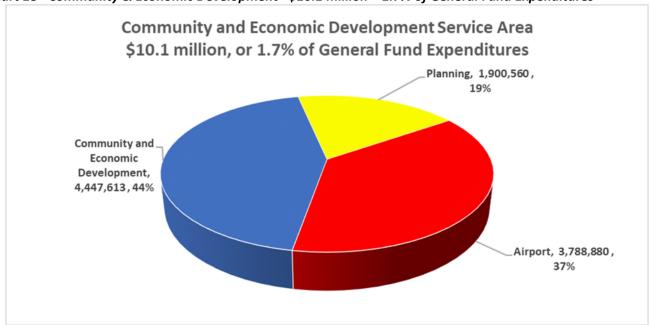


Chart 18 - Community & Economic Development - \$10.1 million - 1.7% of General Fund Expenditures

Community and Economic Development

- Community and Economic Development makes up 43.9% of this Service Area. The Fiscal Year 2024-2025 Adopted Budget for Community and Economic Development reflects a net County dollar increase of \$13,905.
- The slight increase in net County dollars is due to decreased expenditures of \$778,508 offset by decreased revenues of \$792,413. This is largely related to economic development incentive payments budgeted on both the revenue and expenditure side in Fiscal Year 2023-2024 that are not in the Fiscal Year 2024-2025 Adopted Budget.
- Part of this decrease is due to the shifting of several allocations to outside agencies to the Special Appropriations cost center. This includes the Downtown Winston-Salem Partnership, the Kernersville Chamber of Commerce, the Piedmont Triad Film Commission, and the Center for Creative Economy. These four organizations have received funding from the County the past several years, totaling \$85,172 and the Board of Commissioners approved funding for these organizations in Community Grants in the Fiscal Year 2024-2025 Adopted Budget.
- One change that is also impacting Community and Economic Development is the shift of the Rural Operating Assistance Program for Employment and Transportation Assistance Program from Aging Services as Community and Economic Development will manage this program in Fiscal Year 2024-2025.

Planning & Community Development

There is an increase of \$171,990 or 10.0% in expenditures for Planning in the Fiscal Year 2024-2025 Adopted Budget. This is a joint City/County department administered by the City of Winston-Salem through the City/County Cooperative Financing Agreement. The City of Winston-Salem is increasing compensation for its employees across the board along with making additional compensation and classification adjustments and that is driving the increased cost for the County.

Airport

- In Fiscal Year 2019, the Board of Commissioners voted to transition the Smith Reynolds Airport to a County department in an effort to provide assistance in realizing better efficiencies of operations and make it more of an economic development driver for the area.
- Revenue for Smith Reynolds Airport includes lease income, space rental, reimbursements for utilities, and commissions and is projected to be \$3,788,880 for Fiscal Year 2024-2025.
- The Federal Aviation Administration prohibits the use of airport revenue for purposes other than an airport's capital or operating costs, so expenditures are budgeted at \$3,788,880 as well, although this includes a Budget Reserve of \$211,692 to account for expenditures budgeted lower than projected revenue.
- Debt Service for the Airport totals \$1,208,279 in Fiscal Year 2024-2025.

Administration & Support Service Area

The Administration and Support Service Area is comprised of the following departments: Budget & Management, Management Information Services (MIS), Finance, General Services, Human Resources, Purchasing, MapForsyth, County Attorney, County Manager & Commissioners, and Communications. This service area comprises \$39,297,627 or 6.7% of the Fiscal Year 2024-2025 Adopted Budget.

Chart 19 - Administration & Support Service Area - \$39.2 million - 6.7% of General Fund Expenditures Administration and Support Service Area \$39.3 million, or 6.7% of General Fund Expenditures General Services. Human Resources, 18,676,227,47%. 2,218,061,6% Purchasing, 128,140, 0% MapForsyth, 1,269,967 ,3% Attorney, 2,147,539, 5% Board of Commissioners and Manager's Office, Finance, 2,573,439,7% 1,717,567,4% Communications, 607,481,2% Budget and Management, MIS, 9,288,865,24%. 670,341,2%

Budget and Management

 Budget and Management makes up 1.7% of the Administration and Support Service Area. The Fiscal Year 2024-2025 Adopted Budget for the Budget and Management Office reflects a net County dollar increase of \$26,554 or 3.8% over the Fiscal Year 2023-2024 Adopted Budget.

Management Information Systems (MIS)

- The MIS Fiscal Year 2024-2025 Adopted Budget reflects a net County dollar increase of \$438,153 or 4.7% over the Fiscal Year 2023-2024 Adopted Budget. MIS accounts for 23.6% of this service area.
- The increase in net County dollars is driven by an increase of \$245,918 in Personal Services and an increase
 of \$261,307 in Purchased Services. The increase in Purchased Services is found in On-Line Services and
 Software Licensing.

Finance

- Finance makes up 6.5% of the Administration and Support Service Area. The Fiscal Year 2024-2025 Adopted Budget for the Finance department reflects a net County dollar decrease of \$82,903, or 3.8% from the Fiscal Year 2023-2024 Adopted Budget.
- Personal Services are increasing in Fiscal Year 2024-2025 by \$142,714 but a portion of this increase is offset
 by revenue appropriated into the Pandemic Response Special Revenue Fund that was transferred to the
 General Fund as part of the revenue-loss calculation to support a compliance position.

General Services

- The Fiscal Year 2024-2025 Adopted Budget for General Services reflects a net County dollar increase of \$832,499 or 5.0% over the Fiscal Year 2023-2024 Adopted Budget.
- Significant drivers of this increase are related to increases in Personal Services of \$442,024, or 5.6%, along with an increase in Purchased Services related to the contract with Genuine Parts Company-NAPA Integrated Business Solutions for an onsite fleet-related inventory management service. The increased cost in Purchased Services is offset by a decrease in Materials and Supplies.
- Additionally, the Board of Commissioners approved an Alternate Service Level request to improve security
 at the Health and Human Services campus which will increase the contract with Allied Security by \$94,200.

Human Resources

Human Resources makes up 5.6% of the Administration and Support Service Area and reflects a \$28,606, or 1.3% decrease from the Fiscal Year 2023-2024 Adopted Budget. The decrease is in Personal Services due to a temporary employee who assisted with the implementation of the Human Capital Management portion of the County's system upgrade that was included in the Fiscal Year 2023-2024 Adopted Budget.

Purchasing

 Purchasing is a joint City/County department administered by the City of Winston-Salem through the City/County Cooperative Financing Agreement where the County pays a portion of this department's costs based on a percentage of work completed by the Purchasing Department compared to the amount of work performed for the City of Winston-Salem.

Expenditures are decreasing by \$22,840 in Fiscal Year 2024-2025 due to the City of Winston-Salem's
percentage of purchase order line item activity, total dollar volume of purchase orders, and administrative
time increasing from Fiscal Year 2023-2024.

MapForsyth

- MapForsyth is a joint City/County department administered by the County through the City/County Cooperative Financing Agreement. The City reimburses the County 35.5% of the department's total costs, except for three positions the County funds 100%.
- The net County dollar change in the Fiscal Year 2024-2025 Adopted Budget is an increase of \$24,833, or 2.6%. This is driven by expenditure increases of \$49,644, offset by a revenue increase of \$24,811. Personal Services drives the increased expenditures, offset by reductions in other categories.

Attorney

- The net County dollar impact for Fiscal Year 2024-2025 for the Attorney's Office is an increase of \$26,831, or 1.3%. Expenditures in this department are staying relatively flat with increases found in Personal Services (\$16,391) and Travel (\$8,550).
- The increase in Personal Services from a percentage basis is lower than other departments due to some turnover where an Assistant County Attorney was hired at a lower salary than the prior employee and a vacant Paralegal position not included in the Fiscal Year 2024-2025 Adopted Budget.

County Commissioners/Manager

• The Fiscal Year 2024-2025 Adopted Budget reflects a net County dollar decrease of \$151,589 or -8.0% from the Fiscal Year 2023-2024 Adopted Budget. This decrease is driven by the retirement of the County Manager at the end of Fiscal Year 2023-2024 as well as the retirement of the Deputy County Manager in the first month of Fiscal Year 2024-2025.

Communications

- Net County dollars for Communications are decreasing \$8,329 in the Fiscal Year 2024-2025 Adopted Budget. There are no revenues in this department, so the decrease is due to lower expenditures.
- The decrease is in Purchased Services due to the community survey with ETC Institute being completed in Fiscal Year 2023-2024 and that cost is not needed in Fiscal Year 2024-2025.

General Government Service Area

The General Government Service Area includes the following departments: Non-Departmental, Register of Deeds, Board of Elections, and Tax Administration. This service area comprises \$26,984,466, or 4.6% of the Fiscal Year 2024-2025 Adopted Budget.

General Government Service Area
\$27.0 million, or 4.6% of General Fund Expenditures
Non-Departmental,
13,914,429,52%

Board of Elections,
2,687,097,10%

Register of Deeds,
1,733,634,6%

Chart 20 - General Government Service Area - \$27.1 million - 4.7% of General Fund Expenditures

Board of Elections

- The Board of Elections makes up 10.0% of the General Government Service Area. Net County dollars are increasing \$582,661, or 27.7% over the Fiscal Year 2023-2024 Adopted Budget.
- There is one election in Fiscal Year 2024-2025 the November General Election which requires all County precincts to be open and there no reimbursement to the County from any municipality.

Register of Deeds

 The Fiscal Year 2024-2025 Adopted Budget for the Register of Deeds office is a net County dollar decrease of \$265,135 or 6.1% from the Fiscal Year 2023-2024 Adopted Budget, driven by increased revenue related to Excise Stamps and Recording Fees.

Tax Administration

- For the Fiscal Year 2024-2025 Adopted Budget, net County dollars are increasing \$490,768, or 7.5%, driven by increases in Personal Services, Legal Fees, and Online Services, offset by an increase in Property Tax Collection revenue.
- Personal Services is the most significant expenditure increase (\$332,224, or 6.1%) due to annualized performance increases and other increases in employee benefits. Professional and Technical Services is the second most significant expenditure increase and this is related to the contract with Zaccheus Legal Services for foreclosure services and this expense is offset by an increase in revenue as well. Purchased Services is the other significant increase due to a contract with Vincent Valuations for assistance with the reappraisal.

Non-Departmental

• This is an organizational unit set up to account for county-wide expenses and revenue not related to any particular department. In addition, most transfers out of the General Fund are captured in Non-Departmental as well.

- An offset for Salary Savings or salary slippage is included here. Salaries are budgeted at 100% even though
 there will be vacancies during the year. To account for vacancies, Salary Savings are budgeted at negative
 \$4,000,000.
- Also included in Non-Departmental are costs associated with county-wide performance adjustments, unemployment costs, Retiree Hospitalization costs, funds for scrap tire and solid waste collection (offset with revenue), Prior Year Encumbrances, and Contingency funds.

Community Grants

Community Grants consists of funding to various community agencies by the County and represents 0.4% of the Fiscal Year 2024-2025 Adopted Budget. In prior years, the County has provided funding to outside organizations in other departments and cost centers as well — specifically Aging Services and Community and Economic Development. Because that funding really was more in line with Community Agencies, that funding has been shifted to this cost center as well. The Board of Commissioners allocated \$1,849,200 for Community Agencies including \$80,200 for organizations previously funded in Community and Economic Development and \$444,000 for organizations previously funded in Aging Services. The remaining \$1,325,000 of funding is for other organizations that have traditionally been funded in this area.

Chart 21 – County Grant Allocations

Agengy	FY25 Adopted
Agency	Budget
ABC of North Carolina	25,000
Arts Council	100,000
Children's Law Center	50,000
Crisis Control Ministry	25,000
Eliza's Helping Hands	15,000
Experiment in Self-Reliance - IDA	50,000
Experiment in Self-Reliance - Operating	40,000
Family Services	100,000
Friendship Resource Center	25,000
HARRY - Veteran Services	75,000
Horizons Residential Care Center	50,000
Kaleideum	275,000
Memorial Industrial CDC	5,000
Miracles in Sight, Inc.	50,000
MUSE Winston-Salem	50,000
Neighborhood's Hands	100,000
Old Salem	125,000
RiverRun Film Festival	15,000
Union Community Development Corporation	100,000
YMCA of Northwest North Carolina	50,000
Center for Creative Economy	25,000
Downtown Winston-Salem Partnership	20,000
Kernersville Chamber of Commerce	5,200
Piedmont Triad Film Commission	30,000
Senior Services	385,000
Shepherd's Center of Winston-Salem	35,000
Shepherd's Center of Kernersville	24,000
	1,849,200

Summary

There is a benefit of looking at changes to County dollars on a departmental basis to better understand changes to the annual budget. The charts below demonstrate the ten largest increases in net County dollars and the decreases in net County dollars.

Chart 22 - Top Ten Net County Dollar Increases

Top Ten County Dollar Increases	FY24 to FY25		
<u>Department</u>	\$ Change	% Change	
Winston-Salem/Forsyth County Schools	8,343,151	4.9%	
Sheriff	4,992,386	8.5%	
Social Services	1,308,803	5.4%	
Special Appropriations	919,450	70.8%	
General Services	832,499	5.0%	
Behavioral Health Services	791,670	27.4%	
Public Health	669,017	4.4%	
Board of Elections	582,661	27.7%	
Management Information Systems	518,153	5.9%	
Tax Administration	490,768	7.5%	

From the chart above, these increases reflect the County's commitment to its core mission to provide a community that is educated, safe, and pleasant in which to live.

Chart 23 -Net County Dollar Decreases

County Dollar Decreases	FY24 to FY25		
<u>Department</u>	\$ Change	% Change	
Communications	(8,329)	-1.4%	
Purchasing	(22,840)	-15.1%	
Human Resources	(28,606)	-1.3%	
County Commissioners and Manager	(30,216)	-1.7%	
Finance	(82,903)	-3.7%	
Parks	(184,069)	-4.4%	
Register of Deeds	(265,135)	6.1%	
Emergency Services	(736,529)	-4.9%	
Debt	(878,514)	-1.2%	
Non-Departmental	(15,503,698)	4.2%	

As reflected in many of the charts and throughout this overview, the Fiscal Year 2024-2025 Adopted Budget was developed carefully with an acknowledgment of departmental needs to deliver critical County services.

Department managers and staff should be commended in their continued efforts to provide excellent customer service at the same high level within available resources. The Fiscal Year 2024-2025 Adopted Budget outlines how the County will provide services and carry out the mission of cooperatively supporting and maintaining a community which is safe and healthy, convenient and pleasant to live in, with educational, cultural, and economic opportunities for all.



FUTURE BUDGET PROJECTIONS			
	FY 2025	FY 2026	FY 2027
	Adopted	Projection	Projection
Expenditures		(revaluation)	
Public Safety	104,714,750	108,903,340	113,259,474
Environmental Management	3,646,515	3,701,213	3,756,731
Health and Human Services	95,982,084	98,861,547	101,827,393
Education	191,829,896	198,753,901	205,927,824
Culture and Recreration	20,150,944	20,642,139	21,145,307
Community & Economic Development	10,137,053	10,441,165	10,754,400
Administration and Support	39,297,627	40,481,454	41,700,944
General Government	26,984,466	27,794,000	28,627,820
Debt Service	88,758,055	86,547,338	83,236,132
Special Appropriations	2,217,250	2,217,250	2,217,250
Total Expenditures	583,718,640	598,343,346	612,453,274
Revenues			
Public Safety	28,572,632	29,468,320	30,392,086
Environmental Management	1,239,161	1,251,553	1,264,068
Health	48,071,757	49,513,910	50,999,327
Social Services	-	-	
Education	1,139,262	1,144,958	1,150,683
Culture and Recreation	6,694,712	6,832,350	6,972,817
Community & Economic Development	5,133,467	5,287,471	5,446,095
Administration and Support	2,029,894	2,070,492	2,111,902
General Government	477,517,506	489,054,436	499,984,843
Debt Service	13,320,249	13,719,856	14,131,452
Total Revenues	583,718,640	598,343,346	612,453,274
Primary County Dollars			
Current Year Property Taxes	310,274,405	315,128,616	320,221,429
Other Ad Valorem Taxes	2,050,000	2,050,000	2,050,000
Other Taxes	1,385,000	1,425,000	1,450,000
Sales Taxes	110,184,461	111,837,228	113,514,786
Earnings on Investments	7,251,500	4,000,000	3,000,000
Fund Balance Appropriated	19,795,160	15,652,105	16,164,466
Total Primary County Dollars	450,940,526	450,092,949	456,400,681
Debt Information			
Debt Service Payments	86,717,689	84,547,338	81,236,132
Debt Service % of Budget	14.9%	14.1%	13.3%

FUTURE BUDGET PROJECTIONS	GENERAL FUND		
	FY 2028	FY 2029	FY 2030
	Projection	Projection	Projection
Expenditures			(revaluation)
Public Safety	117,789,853	122,501,447	127,401,505
Environmental Management	3,813,082	3,870,278	3,928,332
Health and Human Services	104,882,215	108,028,681	111,269,542
Education	213,360,686	221,061,833	229,040,950
Culture and Recreration	21,660,740	22,188,738	22,729,605
Community & Economic Development	11,077,032	11,409,342	11,751,623
Administration and Support	42,957,171	44,251,241	45,584,294
General Government	29,486,655	30,371,254	31,282,392
Debt Service	78,366,161	75,409,003	66,671,074
Special Appropriations	2,217,250	2,217,250	2,217,250
Total Expenditures	625,610,843	641,309,067	651,876,566
Revenues			
Public Safety	31,344,811	32,327,401	33,340,792
Environmental Management	1,276,709	1,289,476	1,302,371
Health	52,529,307	54,105,186	55,728,342
Social Services	-	-	-
Education	1,156,437	1,162,219	1,168,030
Culture and Recreation	7,116,172	7,262,474	7,411,784
Community & Economic Development	5,609,478	5,777,762	5,951,095
Administration and Support	2,154,140	2,197,223	2,241,167
General Government	509,868,395	522,195,269	529,291,166
Debt Service	14,555,396	14,992,058	15,441,819
Total Revenues	625,610,843	641,309,067	651,876,566
Primary County Dollars			
Current Year Property Taxes	323,344,515	329,534,010	334,559,423
Other Ad Valorem Taxes	2,050,000	2,050,000	2,050,000
Other Taxes	1,475,000	1,500,000	1,525,000
Sales Taxes	115,217,508	116,945,771	118,699,957
Earnings on Investments	2,500,000	2,500,000	2,000,000
Fund Balance Appropriated	16,694,200	17,241,912	17,808,227
Total Primary County Dollars	461,281,223	469,771,692	476,642,608
Debt Information	70.000.00	70.400.000	64.654.65
Debt Service Payments	76,366,161	73,409,003	64,671,074
Debt Service % of Budget	12.2%	11.4%	9.9%

EXPENDITURES

General Assumptions

For FY25 and beyond, compensation increases, as well as health and other benefit increases, are included for all service areas.

<u>Personnel</u> <u>Related:</u> For FY25, an average of 3.63% for performance adjustments is included in the recommended budget. Employee health insurance is budgeted in all departments. The County contribution to the Local Government Retirement System is projected to reflect an increase in rate for General Employees & Law Enforcement Employees. General Employees retirement rate is 13.1% while the retirement contribution rate for Law Enforcement employees increases to 14.1%. For FY25 and beyond, except as noted below, 3% per year is assumed for salaries and wages increases and 3% increase in benefit related costs (health, dental, retirement).

<u>Non-Personnel</u> <u>Related</u> <u>for</u> <u>County</u> <u>Departments</u>: Except as noted below, 2.5% per year are assumed for all years after FY25.

Capital Improvement Plan - per Plan as described in CIP section of this document.

Assumptions which differ from the above are as follows:

Assumptions for Public Safety Service Area

Sheriff

Based on General Assumptions at the beginning of this section.

FY25 & Beyond

The Sheriff's Office's struggle with recruitment and retention in the Law Enforcement Detention Center have improved as a result of the efforts made to address compensation issues as well as structural changes as well. That being said, the situation will continue to be monitored.

The Sheriff's Office submitted several requests to enhance service and these are discussed in the Alternate Service Level section of the Appendices. One additional position was included in the FY25 Adopted Budget and the Juvenile Intervention and Investigation Team will continue in FY25 as well.

Emergency Services

FY25 & Beyond

Emergency Services continues to work toward reducing Unit Hour Utilization and has requested additional positions and equipment to enhance service with EMS, Fire, and 911 dispatch. The FY25 Adopted Budget includes eight new Advanced EMT positions with an additional ambulance to assist with reducing the Unit Hour Utilization rate.

Based on General Assumptions at the beginning of this section.

Assumptions for Health Service Area

Behavioral Health

FY25 & Beyond

The FY5 Recommended Budget allocates funds based on the annual funding allocation of \$4,026,677 the County has budgeted in prior years, as well as funds from behavioral health fund balance. In addition, funds from the State are being used to offset the Mobile Integrated Health program and the Opioid Settlement Fund has identified several strategies to improve outcomes related to Substance Use.

EXPENDITURES

Public Health

FY25 & Beyond

The Department of Public Health is anticipated to see reductions in revenues as a result of Agreement The FY25 Adopted Budget included funding for five additional school health nurses and a Nurse Practitioner.

Assumptions for Social Service Area

Department of Social Services

FY25 & Beyond DSS continues to provide exceptional service and meeting/exceeding mandated performance requirements and administrative responsibilities with regard to all Social Services programs. Medicaid expansion will continue to be monitored to ensure eligible citizens receive timely service.

Assumptions for Education Service Area

Winston-Salem/Forsyth County School System

The FY25 Adopted Budget for the Winston-Salem/Forsyth County School System includes increased funding for County responsibilities including compensation increases for locally funded positions resulting from the State budget. Additional funding is allocated for a computer refresh and the County will allocate funds for radios for buses and schools in its Radio System upgrade project. Article 46 revenue is projected to increase as well.

FY25

The Capital Improvement Plan also includes \$8.5 million per year of 2/3rds bonds being issued every other year. In addition, there is a \$1.735 million General Fund transfer each fiscal year to assist in providing additional funding for life cycle maintenance projects.

Forsyth Technical Community College

FY25 & Beyond

Assumes normal growth in students and operating costs. As new facilities open as a result of the November 2016 bond referendum, County costs will increase as the County must pay for maintenance and repairs to buildings and equipment, rent, utilities, costs of custodians, insurance, and legal fees.

Assumptions for Culture & Recreation Service Area

Parks & Recreation

FY25 & Beyond A new park is being developed in the Belews Lake area, funded through a combination of an allocation from the State of North Carolina, funding from Pay-Go, and grants. Once this park is fully open, additional costs will occur.

In addition to Belews Lake, construction of the new Multi-Purpose Agricultural Center began in FY25 with completion of the project anticipated in 2026.

REVENUES

Assumptions for Public Safety Service Area

Emergency Medical Services

All Years EMS fees are adjusted regularly to reflect costs.

Assumptions for Health Service Area

All Years

For the most part, Public Health revenues are state and federal based to offset program expenses. Revenues are assumed to increased slightly less than Expenditures increase.

Assumptions for Social Services Service Area

All Years

For the most part, Social Services revenues are state and federal based to offset program expenses. Revenues are assumed to increased slightly less than Expenditures increase.

Assumptions for General Government Service Area

Non-Departmental

<u>Current Year Property Taxes</u> – Tax revenue on real and personal property. The amount required each year is determined by taking the difference between projected expenditures, less the total of all other revenues and appropriated fund balance. The tax rate is then determined by taking this amount, and dividing it by the amount per penny the tax base supports. The ad valorem rate for FY25 is adopted at 67.78 cents per \$100 valuation, the same rate as the FY24 Adopted Budget. One penny equivalent for FY25 is \$4,519,284.

FY25 & Beyond

<u>Other</u> <u>Ad</u> <u>Valorem</u> <u>Taxes</u> - Prior year taxes and interest on delinquent taxes.

<u>Sales Taxes</u> – 0.5% growth over FY24 Estimate included in FY25 Adopted Budget. Assumes 1.5% growth due to overall economic activity for FY25 and beyond. Modifications to Local Option Sales Taxes proposed by the State will need to be monitored closely.

Assumptions for General Government Service Area continued

Non-Departmental continued

<u>Fund Balance Appropriated</u> - The amount of fund balance appropriated is only a portion of the total fund balance. This is determined each year based on the ratio of the estimated amount of total Undesignated Fund Balance that will remain at the end of a given year, as a % of the subsequent year's budget. Since our goal for this percentage is 14%, as the budget grows, the unreserved fund balance also needs to grow. Each year, it is assumed we will collect approximately 99% of revenue budgeted, and spend 96% of most expenditure accounts (excluding Schools, FTCC, and Debt). It is the County's policy to allocate any Fund Balance over 14% to Pay-Go projects.

All Years

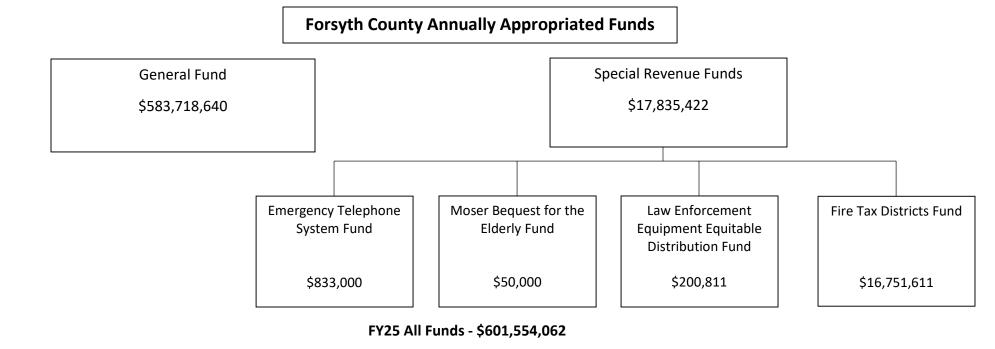
Assumptions for Debt Service

Debt Service

All Years

Debt Service revenues include federal tax credits for Qualified School Construction bonds, Lottery Proceeds and and Debt Leveling Plan reserves from Debt Leveling Tax rates set up to level out the education debt from the Fall 2006 referendum for Schools (\$250 million) and Forsyth Technical Community College (\$25 million) and the Fall 2008 referendum for Educational Facilities Bonds (\$62.5 million), the 2010 Library Bonds, the 2016 Public Improvement bonds for WSFCS, FTCC, and Parks, and Limited Obligation Bonds for construction of the new courthouse facility.





- The General Fund is the general operating fund of the County. It accounts for all financial resources except those required to be accounted for in another fund.
- The Fire Tax District Fund is used to account for property tax collections and other revenue sources for distribution to the County's twenty-two fire tax districts, three service districts, and County Overlay District.
- The Law Enforcement Equipment Equitable Distribution Fund is used to provide funds from drug seizure revenue for the eradication of drug trafficking in Forsyth County. These monies are to be used exclusively for equipment, personnel and training as designated by the Sheriff's Department.
- The Emergency Telephone System Fund is used to account for the \$0.65 per month E911 surcharge collected. The funds are to be used exclusively for costs associated with the Emergency Telephone System as identified by the N.C. 911 Board.
- O. Moser Bequest for Care of Elderly Fund is designed to provide assistance and special requests from the elderly population of Forsyth County.

SUMMARY OF ANNUALLY BUDGETED FUNDS

Below are the total resources and expenditures for all annually budgeted funds. In the General Fund, \$33.3 million in Fund Balance has been appropriated with \$10.2 million being Debt Leveling proceeds to offset debt service for bonds related to the 2016 Public Improvement bond referendum and the Courthouse Limited Obligation Bond issuance. \$19.8 million is Unreserved Fund Balance and is the target for reversions from departments.

Annually Budgeted Funds

			Emergency	Moser	Law Enforce	
	Cananal Fund	Fire Tax	Telephone	Bequest	Equitable	Tatal
	General Fund	<u>Districts</u>	<u>System</u>	<u>for Elderly</u>	<u>Distribution</u>	<u>Total</u>
Revenues	534,605,979	16,402,778	-	500	22,000	551,031,257
Ad Valorem Taxes	312,261,913	12,975,708	-	-	-	325,237,621
Sales Taxes	110,184,461	3,427,070	-	-	-	113,611,531
Other Taxes	1,420,000	-	-	-	-	1,420,000
Licenses & Permits	823,191	-	-	-	-	823,191
Intergovernmental	53,233,076	-	-	-	20,000	53,253,076
Charges for Services	35,885,352	-	-	-	-	35,885,352
Earnings on Investments	7,251,500	-	-	500	2,000	7,254,000
Other Revenues	13,546,486	-	-	-	-	13,546,486
Expenditures	583,718,640	16,751,611	833,000	50,000	200,811	601,554,062
Public Safety	104,714,750	16,751,611	833,000	-	200,811	122,500,172
Environmental Management	3,646,515	-	-	-	-	3,646,515
Health and Humn Services	95,982,084	-	-	50,000	-	96,032,084
Education	188,388,091	_	-	-	-	188,388,091
Culture & Recreation	20,150,944	-	-	-	-	20,150,944
Community & Economic Development	10,084,863	-	-	-	-	10,084,863
Administration & Support	39,297,627	-	-	-	-	39,297,627
General Government	30,478,461	-	-	-	-	30,478,461
Debt	88,758,055	-	-	-	-	88,758,055
Community Grants	2,217,250	-	-	-	-	2,217,250
Revenues Over/(Under) Expenditures	(49,112,661)	(348,833)	(833,000)	(49,500)	(178,811)	(50,522,805)
Other Financing Sources/(Use	s)					
Operating Transfers In						
Fire Tax Districts	3,883,350	-	-	-	-	3,883,350
State Lottery Proceeds	3,650,000	-	-	-	-	3,650,000
Pandemic Response Fund	3,235,351	-	-	-	-	3,235,351
County Facilities Fund	4,988,897	-	-	-	-	4,988,897
Total Operating Transfers In	15,757,598	-	-	-	-	15,757,598
Operating Transfers to General Fund	-	(3,883,350)	-	-	-	(3,883,350)
Fund Balance Gained/(Appropriated)	(33,355,063)	(348,833)	(833,000)	(49,500)	(178,811)	(38,648,557)

All Funds

	FY 22-23	FY 23-24			FY 24-25		
	ACTUAL	ORIGINAL	ESTIMATE	REQUEST	RECOMM.	ADOPTED	
Funding Sources						_	
Taxes:							
Ad Valorem	313,731,638	318,519,788	312,089,925	375,374,438	326,309,083	325,237,621	
Sales Taxes	109,477,438	111,687,710	112,285,528	113,611,531	113,611,531	113,611,531	
Occupancy Tax	1,135,675	1,000,000	1,000,000	1,000,000	1,000,000	1,000,000	
Gross Receipts	493,554	420,000	456,273	420,000	420,000	420,000	
Total Taxes	424,838,305	431,627,498	425,831,726	490,405,969	441,340,614	440,269,152	
Licenses & Permits	882,939	792,450	789,718	823,191	823,191	823,191	
Intergovernmental	55,083,418	61,755,082	47,563,365	53,470,696	53,114,961	53,253,076	
Charges for Services	31,052,716	32,596,047	28,911,014	35,890,352	35,885,352	35,885,352	
Interest Earnings	9,211,900	5,254,000	5,190,895	7,254,000	7,254,000	7,254,000	
Other Revenue	11,274,506	12,803,114	1,034,402	13,850,334	13,546,486	13,546,486	
Operating Transfers In	22,024,415	13,884,344	9,627,710	16,754,437	16,614,326	15,773,859	
Total Revenue	554,368,199	558,712,535	518,948,830	618,448,979	568,578,930	566,805,116	
Beginning Fund Balance	215,064,454	224,193,751	224,193,751	244,674,097	244,674,097	244,674,097	
Total Available Resources	769,432,653	782,906,286	743,142,581	863,123,076	813,253,027	811,479,213	
Expenditures							
Public Safety	104,892,307	111,229,107	96,623,737	133,492,580	116,917,727	118,416,011	
Environmental Management	3,327,358	3,618,864	3,415,375	3,653,217	3,646,515	3,646,515	
Health and Human Services	73,442,299	97,257,527	72,836,547	103,073,687	95,556,800	96,032,084	
Education	173,492,325	180,424,271	174,679,380	205,607,237	186,705,153	188,388,091	
Culture & Recreation	16,892,818	19,709,293	12,639,139	20,478,371	20,150,944	20,150,944	
Community & Economic	6,407,072	10,826,266	8,048,976	10,112,608	10,034,863	10,084,863	
Development	0,107,072	10,020,200		10,112,000	10,03 1,003	10,00 1,003	
Administration & Support	38,966,523	37,702,426	32,854,673	39,824,464	39,203,127	39,297,627	
General Government	15,717,939	23,210,120	9,020,005	19,266,175	23,044,466	22,934,466	
Special Appropriations	1,918,411	1,582,800	1,535,162	12,479,011	2,108,635	2,217,250	
Operating Transfers Out	3,923,700	4,104,125	4,136,340	3,883,350	3,883,350	3,883,350	
Payments to Escrow Agents	-	-	-	-	-	-	
Other Financing Uses	24,556,073	4,537,190	3,387,190	4,537,190	5,743,995	5,743,995	
Debt	81,691,493	89,401,385	79,285,241	88,758,055	88,758,055	88,758,055	
Allow for Encumbrances	-	1,800,000	-	1,800,000	1,800,000	1,800,000	
Total Expenditures/Uses	545,228,318	585,403,374	498,461,765	646,965,945	597,553,630	601,353,251	
Ending Fund Balance	224,204,335	197,502,912	244,680,816	216,157,131	215,699,397	210,125,962	
Total Commitments & Fund	769,432,653	782,906,286	743,142,581	863,123,076	813,253,027	811,479,213	
Balance Fund Balance							
Utilized/(Gained)	(9,139,881)	26,690,839	(20,487,065)	28,516,966	28,974,700	34,548,135	

General Fund						
	FY 22-23	FY 23	-24		FY 24-25	
	<u>ACTUAL</u>	<u>ORIGINAL</u>	ESTIMATE	<u>REQUEST</u>	RECOMM.	<u>ADOPTED</u>
Funding Sources						
Taxes:						
Ad Valorem	302,179,933	306,880,680	300,339,404	361,617,025	314,321,449	312,261,913
Sales	106,244,850	108,339,384	109,040,404	110,184,461	110,184,461	110,184,461
Occupancy Tax	1,135,675	1,000,000	1,000,000	1,000,000	1,000,000	1,000,000
Gross Receipts	493,554	420,000	456,273	420,000	420,000	420,000
Total Taxes	410,054,012	416,640,064	410,836,081	473,221,486	425,925,910	423,866,374
Licenses & Permits	882,939	792,450	789,718	823,191	823,191	823,191
Intergovernmental	54,799,595	61,735,082	47,477,142	53,450,696	53,094,961	53,233,076
Charges for Services	31,052,716	32,596,047	28,911,014	35,890,352	35,885,352	35,885,352
Interest Earnings on	9,059,056	5,251,500	5,098,000	7,251,500	7,251,500	7,251,500
Investments						
Other Revenue	11,274,506	12,803,114	1,034,402	13,850,334	13,546,486	13,546,486
Operating Transfers In	22,024,415	13,884,344	9,627,710	16,754,437	16,614,326	15,773,859
Total Revenue	539,147,239	543,702,601	503,774,067	601,241,996	553,141,726	550,379,838
Beginning Fund Balance	210,142,822	219,192,875	219,192,875	240,188,292	240,188,292	240,188,292
Total Available Resources	749,290,061	762,895,476	722,966,942	841,430,288	793,330,018	790,568,130
Expenditures						
Public Safety	93,695,790	99,485,122	85,076,962	119,009,614	104,204,540	104,714,750
Environmental Management	3,327,358	3,618,864	3,415,375	3,653,217	3,646,515	3,646,515
Health and Human Services	73,442,299	97,257,527	72,836,547	103,073,687	95,556,800	95,982,084
Education	173,492,325	180,424,271	174,679,380	205,607,237	186,705,153	188,388,091
Culture & Recreation	16,892,818	19,709,293	12,639,139	20,478,371	20,150,944	20,150,944
Comm & Econ Development	6,407,072	10,826,266	8,048,976	10,112,608	10,034,863	10,084,863
Administration & Support	38,966,523	37,702,426	32,854,673	39,824,464	39,203,127	39,297,627
General Government	15,717,939	23,210,120	9,020,005	19,266,175	23,044,466	22,934,466
Debt	81,691,493	89,401,385	79,285,241	88,758,055	88,758,055	88,758,055
Community Grants	1,918,411	1,582,800	1,535,162	12,479,011	2,108,635	2,217,250
Other Financing Uses	24,545,158	4,537,190	3,387,190	4,537,190	5,743,995	5,743,995
Allow for Encumbrances	24,545,150	1,800,000	3,307,130	1,800,000	1,800,000	1,800,000
Total Expenditures/Uses	530,097,186	569,555,264	482,778,650	628,599,629	580,957,093	583,718,640
-						
Ending Fund Balance	219,192,875	193,340,212	240,188,292	212,830,659	212,372,925	206,849,490
Total Commitments & Fund Balance	749,290,061	762,895,476	722,966,942	841,430,288	793,330,018	790,568,130
Fund Balance Utilized/(Gained)	(9,050,053)	25,852,663	(20,995,417)	27,357,633	27,815,367	33,338,802

Public Safety	General Fund						
Public Safety		FY 22-23	FY 23	3-24		FY 24-25	
Femergency Mgmt		<u>ACTUAL</u>	<u>ORIGINAL</u>	ESTIMATE	<u>REQUEST</u>	RECOMM.	<u>ADOPTED</u>
Seneriff 66,445,415 70,124,101 71,192,725 84,263,833 75,423,506 75,888,716 75,888,716 75,888,716 75,888,716 75,881,716 75,88	Public Safety						
Emergency Services 22,955,760 27,117,511 23,883,182 31,462,640 27,849,477 27,849,477 Family Justice Center 328,728 407,935 349,728 400,417 400,417 400,417 Total Public Safety 90,090,038 98,150,277 95,886,365 116,658,030 104,204,540 104,714,750 Environmental Mgmt Environmental Assistance and Protection 2,765,975 2,989,114 2,878,721 3,050,677 3,043,975 3,043,975 Inspections 464,563 629,750 629,750 602,540 602,540 602,540 Total Env. Mgmt 2933,17 1,334,845 1,092,743 1,519,659 1,453,036 1,453,036 Animal Shelter 293,317 1,334,845 1,992,743 1,519,659 1,453,036 1,453,036 Youth Svs 1,959,897 2,313,715 1,915,722 2,463,715 2,463,715 Health and Human Services 268,860 446,646 287,555 486,256 486,256 486,256 Social Svs 42,314,508 53,279,174	Emergency Mgmt	360,135	500,730	500,730	531,140	531,140	596,140
Pamily Justice Center 328,728 407,935 349,728 400,417 400,417 70tal Public Safety 90,090,038 98,150,277 95,886,365 116,658,030 104,204,540 104,714,750 104,7	Sheriff	66,445,415	70,124,101	71,192,725		75,423,506	75,868,716
Protain Public Safety 90,090,038 98,150,277 95,886,365 116,658,030 104,204,540 104,714,750	Emergency Services	22,955,760	27,117,511	23,843,182			27,849,477
Environmental Mgmt Environmental Assistance and Protection Inspections 464,563 629,750 629,750 602,54	Family Justice Center	328,728	407,935	349,728	400,417	400,417	400,417
Environmental Assistance and Protection 2,765,975 2,989,114 2,878,721 3,050,677 3,043,975 3,043,975 Inspections 464,563 629,750 629,750 602,540 602,540 602,540 Total Env. Mgmt 3,230,538 3,618,864 3,508,471 3,653,217 3,646,515 3,646,515 Health and Human Services 293,317 1,334,845 1,092,743 1,519,659 1,453,036 1,453,036 Youth Svs 1,959,897 2,313,715 1,915,722 2,463,715 2,463,715 2,463,715 Health and Human Services 2568,860 446,646 287,555 486,256 486,256 486,256 Social Svs 42,314,508 53,279,174 49,002,362 58,122,167 57,477,546 57,477,546 57,477,546 57,477,546 57,477,546 57,477,546 57,477,546 3,003,87 12,488,039 7,510,784 2,363,935 6,390,236 6,390,236 6,390,236 6,390,236 6,390,236 6,390,236 6,390,236 6,390,236 6,390,236 6,390,236 6,390,236	Total Public Safety	90,090,038	98,150,277	95,886,365	116,658,030	104,204,540	104,714,750
Environmental Assistance and Protection 2,765,975 2,989,114 2,878,721 3,050,677 3,043,975 3,043,975 Inspections 464,563 629,750 629,750 602,540 602,540 602,540 Total Env. Mgmt 3,230,538 3,618,864 3,508,471 3,653,217 3,646,515 3,646,515 Health and Human Services 293,317 1,334,845 1,092,743 1,519,659 1,453,036 1,453,036 Youth Svs 1,959,897 2,313,715 1,915,722 2,463,715 2,463,715 2,463,715 Health and Human Services 268,860 446,646 287,555 486,256 486,256 486,256 Social Svs 42,314,508 53,279,174 49,002,362 58,122,167 57,477,546 57,477,546 Aging Services - 431,500 - </td <td>Environmental Mamt</td> <td></td> <td></td> <td></td> <td></td> <td></td> <td></td>	Environmental Mamt						
Reging Services Part Par	=						
Total Env. Mgmt 3,230,538 3,618,864 3,508,471 3,653,217 3,646,515 3,646,515 Health and Human Services Animal Shelter 293,317 1,334,845 1,092,743 1,519,659 1,453,036 1,453,036 Youth Svs 1,959,897 2,313,715 1,915,722 2,463,715 2,463,		2,765,975	2,989,114	2,878,721	3,050,677	3,043,975	3,043,975
Health and Human Services Animal Shelter 293,317 1,334,845 1,092,743 1,519,659 1,453,036 1,453,036 Youth Svs 1,959,897 2,313,715 1,915,722 2,463,715 2,463,715 2,463,715 Health and Human Services 268,860 446,646 287,555 486,256 486,256 486,256 Social Svs 42,314,508 53,279,174 49,002,362 58,122,167 57,477,546 57,477,546 Aging Services - 431,500 - - - - Public Health 25,948,382 28,298,453 26,860,188 27,979,529 27,286,011 27,711,295 Behavioral Health 3,037,870 12,488,039 7,510,784 6,363,936 6,390,236 6,390,236 TOtal Health and Human Services 73,822,834 98,592,372 87,100,854 96,935,262 95,556,800 95,982,084 Education FTCC 11,493,588 11,811,010 12,044,719 14,871,690 12,151,690 12,151,690	Inspections	464,563	629,750	629,750	602,540	602,540	602,540
Animal Shelter Youth Svs 293,317 1,959,897 1,334,845 2,313,715 1,092,743 1,915,722 1,519,659 2,463,715 1,453,036 2,463,715 2,777,746 2,777,746 2,777,746 2,777,746 2,777,746 2,7711,295 2,728,603 3,278,808 3,282,834 2,188,932,272 2,710,085 </td <td>Total Env. Mgmt</td> <td>3,230,538</td> <td>3,618,864</td> <td>3,508,471</td> <td>3,653,217</td> <td>3,646,515</td> <td>3,646,515</td>	Total Env. Mgmt	3,230,538	3,618,864	3,508,471	3,653,217	3,646,515	3,646,515
Animal Shelter Youth Svs 293,317 1,959,897 1,334,845 2,313,715 1,092,743 1,915,722 1,519,659 2,463,715 1,453,036 2,463,715 2,777,746 2,777,746 2,777,746 2,777,746 2,777,746 2,7711,295 2,728,603 3,278,808 3,282,834 2,188,932,272 2,710,085 </td <td>Health and Human Services</td> <td></td> <td></td> <td></td> <td></td> <td></td> <td></td>	Health and Human Services						
Youth Svs 1,959,897 2,313,715 1,915,722 2,463,715 486,256 486,256 486,256 486,256 486,256 486,256 486,256 486,256 486,256 486,256 486,256 57,477,546 63,63,336 6,390,236 6,390,236 6,390,236 6,390,236 6,390,236 6,390,236 6,390,236 7,510,842 95,556,800 95,982,084 20,500,208 20,500,208 20,500,208 20,500,208 20,500,208		293 317	1 334 845	1 092 743	1 519 659	1 453 036	1 453 036
Health and Human Services 268,860 446,646 287,555 486,256 486,256 486,256 57,477,546 57,477		-					
Social Svs 42,314,508 53,279,174 49,002,362 58,122,167 57,477,546 57,477,546 Aging Services - 431,500 - - - - Public Health 25,948,382 28,298,453 26,860,188 27,979,529 27,286,011 27,711,295 Behavioral Health 3,037,870 12,488,039 7,510,784 6,363,936 6,390,236 6,390,236 Total Health and Human Services 73,822,834 98,592,372 87,100,854 96,935,262 95,556,800 95,982,084 Education FTCC 11,493,588 11,811,010 12,044,719 14,871,690 12,151,690 12,151,690 Schools 162,783,980 169,097,985 169,097,985 189,846,020 175,795,420 177,441,136 NC Cooperative Ext 949,664 1,250,276 865,444 2,199,848 2,199,848 2,237,070 Total Education 175,227,232 182,159,271 182,008,148 206,917,558 190,146,958 191,829,896 Culture & Recreation Libr			_,,,,	_,-,,	_, ,	_, ,	_,,,,,,,
Aging Services - 431,500 431,500 - </td <td>Health and Human Services</td> <td>268,860</td> <td>446,646</td> <td>287,555</td> <td>486,256</td> <td>486,256</td> <td>486,256</td>	Health and Human Services	268,860	446,646	287,555	486,256	486,256	486,256
Public Health 25,948,382 28,298,453 26,860,188 27,979,529 27,286,011 27,711,295 Behavioral Health 3,037,870 12,488,039 7,510,784 6,363,936 6,390,236 6,390,236 Total Health and Human Services 73,822,834 98,592,372 87,100,854 96,935,262 95,556,800 95,982,084 Education FTCC 11,493,588 11,811,010 12,044,719 14,871,690 12,151,690 12,151,690 Schools 162,783,980 169,097,985 169,097,985 189,846,020 175,795,420 177,441,136 NC Cooperative Ext 949,664 1,250,276 865,444 2,199,848 2,199,848 2,237,070 Total Education 175,227,232 182,159,271 182,008,148 206,917,558 190,146,958 191,829,896 Culture & Recreation Library 8,164,171 9,772,181 8,901,560 9,907,399 9,903,349 9,903,349 Parks & Rec. 9,051,099 9,937,112 8,790,251 10,514,580 10,247,595 10,247,595	Social Svs	42,314,508	53,279,174	49,002,362	58,122,167	57,477,546	57,477,546
Behavioral Health Total Health and Human Services3,037,87012,488,0397,510,7846,363,9366,390,2366,390,236Education FTCC11,493,58811,811,01012,044,71914,871,69012,151,69012,151,690Schools162,783,980169,097,985169,097,985189,846,020175,795,420177,441,136NC Cooperative Ext949,6641,250,276865,4442,199,8482,199,8482,237,070Total Education175,227,232182,159,271182,008,148206,917,558190,146,958191,829,896Culture & Recreation Library Parks & Rec.9,051,0999,937,1128,901,5609,907,3999,903,3499,903,349Total Culture & Rec17,215,27019,709,29317,691,81120,421,97920,150,94420,150,944Community & Econ Dev Airport2,768,2553,903,7652,158,6433,788,8803,788,8803,788,880Community and Economic Development Planning1,179,3751,728,5701,728,5701,900,5601,900,5601,900,5601,900,560	Aging Services	-	-	-	-	-	-
Total Health and Human Services 73,822,834 98,592,372 87,100,854 96,935,262 95,556,800 95,982,084 Education FTCC 11,493,588 11,811,010 12,044,719 14,871,690 12,151,690 12,151,690 Schools 162,783,980 169,097,985 169,097,985 189,846,020 175,795,420 177,441,136 NC Cooperative Ext 949,664 1,250,276 865,444 2,199,848 2,199,848 2,237,070 Total Education 175,227,232 182,159,271 182,008,148 206,917,558 190,146,958 191,829,896 Culture & Recreation Library 8,164,171 9,772,181 8,901,560 9,907,399 9,903,349 9,903,349 Parks & Rec. 9,051,099 9,937,112 8,790,251 10,514,580 10,247,595 10,247,595 Total Culture & Rec 17,215,270 19,709,293 17,691,811 20,421,979 20,150,944 20,150,944 Community & Econ Dev 3,214,043 5,246,121 3,543,325 4,465,358 4,397,613 4,447,613 Developmen	Public Health						
Education FTCC 11,493,588 11,811,010 12,044,719 14,871,690 12,151,690 12,151,690 Schools 162,783,980 169,097,985 169,097,985 189,846,020 175,795,420 177,441,136 NC Cooperative Ext 949,664 1,250,276 865,444 2,199,848 2,199,848 2,237,070 Total Education 175,227,232 182,159,271 182,008,148 206,917,558 190,146,958 191,829,896 Culture & Recreation Library 8,164,171 9,772,181 8,901,560 9,907,399 9,903,349 9,903,349 Parks & Rec. 9,051,099 9,937,112 8,790,251 10,514,580 10,247,595 10,247,595 Total Culture & Rec 17,215,270 19,709,293 17,691,811 20,421,979 20,150,944 20,150,944 Community & Econ Dev Airport 2,768,255 3,903,765 2,158,643 3,788,880 3,788,880 3,788,880 Community and Economic Development 3,214,043 5,246,121 3,543,325 4,465,358 4,397,613 4,447,613	Behavioral Health	3,037,870	12,488,039	7,510,784	6,363,936	6,390,236	6,390,236
FTCC 11,493,588 11,811,010 12,044,719 14,871,690 12,151,690 12,151,690 Schools 162,783,980 169,097,985 169,097,985 189,846,020 175,795,420 177,441,136 NC Cooperative Ext 949,664 1,250,276 865,444 2,199,848 2,199,848 2,237,070 Total Education 175,227,232 182,159,271 182,008,148 206,917,558 190,146,958 191,829,896 Culture & Recreation Library 8,164,171 9,772,181 8,901,560 9,907,399 9,903,349 9,903,349 Parks & Rec. 9,051,099 9,937,112 8,790,251 10,514,580 10,247,595 10,247,595 Total Culture & Rec 17,215,270 19,709,293 17,691,811 20,421,979 20,150,944 20,150,944 Community & Econ Dev Airport 2,768,255 3,903,765 2,158,643 3,788,880 3,788,880 3,788,880 Community and Economic Development 3,214,043 5,246,121 3,543,325 4,465,358 4,397,613 4,447,613 <t< td=""><td></td><td>73,822,834</td><td>98,592,372</td><td>87,100,854</td><td>96,935,262</td><td>95,556,800</td><td>95,982,084</td></t<>		73,822,834	98,592,372	87,100,854	96,935,262	95,556,800	95,982,084
FTCC 11,493,588 11,811,010 12,044,719 14,871,690 12,151,690 12,151,690 Schools 162,783,980 169,097,985 169,097,985 189,846,020 175,795,420 177,441,136 NC Cooperative Ext 949,664 1,250,276 865,444 2,199,848 2,199,848 2,237,070 Total Education 175,227,232 182,159,271 182,008,148 206,917,558 190,146,958 191,829,896 Culture & Recreation Library 8,164,171 9,772,181 8,901,560 9,907,399 9,903,349 9,903,349 Parks & Rec. 9,051,099 9,937,112 8,790,251 10,514,580 10,247,595 10,247,595 Total Culture & Rec 17,215,270 19,709,293 17,691,811 20,421,979 20,150,944 20,150,944 Community & Econ Dev Airport 2,768,255 3,903,765 2,158,643 3,788,880 3,788,880 3,788,880 Community and Economic Development 3,214,043 5,246,121 3,543,325 4,465,358 4,397,613 4,447,613 <t< td=""><td></td><td></td><td></td><td></td><td></td><td></td><td></td></t<>							
Schools162,783,980169,097,985169,097,985189,846,020175,795,420177,441,136NC Cooperative Ext949,6641,250,276865,4442,199,8482,199,8482,237,070Total Education175,227,232182,159,271182,008,148206,917,558190,146,958191,829,896Culture & Recreation Library8,164,1719,772,1818,901,5609,907,3999,903,3499,903,349Parks & Rec.9,051,0999,937,1128,790,25110,514,58010,247,59510,247,595Total Culture & Rec17,215,27019,709,29317,691,81120,421,97920,150,94420,150,944Community & Econ Dev Airport2,768,2553,903,7652,158,6433,788,8803,788,8803,788,880Community and Economic Development3,214,0435,246,1213,543,3254,465,3584,397,6134,447,613Planning1,179,3751,728,5701,728,5701,900,5601,900,5601,900,560	Education						
NC Cooperative Ext 949,664 1,250,276 865,444 2,199,848 2,199,848 2,237,070 Total Education 175,227,232 182,159,271 182,008,148 206,917,558 190,146,958 191,829,896 Culture & Recreation Library 8,164,171 9,772,181 8,901,560 9,907,399 9,903,349 9,903,349 Parks & Rec. 9,051,099 9,937,112 8,790,251 10,514,580 10,247,595 10,247,595 Total Culture & Rec 17,215,270 19,709,293 17,691,811 20,421,979 20,150,944 20,150,944 Community & Econ Dev Airport 2,768,255 3,903,765 2,158,643 3,788,880 3,788,880 3,788,880 Community and Economic Development 3,214,043 5,246,121 3,543,325 4,465,358 4,397,613 4,447,613 Planning 1,179,375 1,728,570 1,728,570 1,900,560 1,900,560 1,900,560	FTCC	11,493,588	11,811,010	12,044,719	14,871,690	12,151,690	12,151,690
Total Education 175,227,232 182,159,271 182,008,148 206,917,558 190,146,958 191,829,896 Culture & Recreation Library 8,164,171 9,772,181 8,901,560 9,907,399 9,903,349 9,903,349 Parks & Rec. 9,051,099 9,937,112 8,790,251 10,514,580 10,247,595 10,247,595 Total Culture & Rec 17,215,270 19,709,293 17,691,811 20,421,979 20,150,944 20,150,944 Community & Econ Dev Airport 2,768,255 3,903,765 2,158,643 3,788,880 3,788,880 3,788,880 Community and Economic Development 3,214,043 5,246,121 3,543,325 4,465,358 4,397,613 4,447,613 Planning 1,179,375 1,728,570 1,728,570 1,900,560 1,900,560 1,900,560	Schools						
Culture & Recreation Library 8,164,171 9,772,181 8,901,560 9,907,399 9,903,349 9,903,349 Parks & Rec. 9,051,099 9,937,112 8,790,251 10,514,580 10,247,595 10,247,595 Total Culture & Rec 17,215,270 19,709,293 17,691,811 20,421,979 20,150,944 20,150,944 Community & Econ Dev Airport 2,768,255 3,903,765 2,158,643 3,788,880 3,788,880 3,788,880 Community and Economic Development 3,214,043 5,246,121 3,543,325 4,465,358 4,397,613 4,447,613 Planning 1,179,375 1,728,570 1,728,570 1,900,560 1,900,560 1,900,560	NC Cooperative Ext	949,664	1,250,276	865,444	2,199,848	2,199,848	2,237,070
Library 8,164,171 9,772,181 8,901,560 9,907,399 9,903,349 9,903,349 Parks & Rec. 9,051,099 9,937,112 8,790,251 10,514,580 10,247,595 10,247,595 Total Culture & Rec 17,215,270 19,709,293 17,691,811 20,421,979 20,150,944 20,150,944 Community & Econ Dev Airport 2,768,255 3,903,765 2,158,643 3,788,880 3,788,880 3,788,880 Community and Economic Development 3,214,043 5,246,121 3,543,325 4,465,358 4,397,613 4,447,613 Planning 1,179,375 1,728,570 1,728,570 1,900,560 1,900,560 1,900,560	Total Education	175,227,232	182,159,271	182,008,148	206,917,558	190,146,958	191,829,896
Library 8,164,171 9,772,181 8,901,560 9,907,399 9,903,349 9,903,349 Parks & Rec. 9,051,099 9,937,112 8,790,251 10,514,580 10,247,595 10,247,595 Total Culture & Rec 17,215,270 19,709,293 17,691,811 20,421,979 20,150,944 20,150,944 Community & Econ Dev Airport 2,768,255 3,903,765 2,158,643 3,788,880 3,788,880 3,788,880 Community and Economic Development 3,214,043 5,246,121 3,543,325 4,465,358 4,397,613 4,447,613 Planning 1,179,375 1,728,570 1,728,570 1,900,560 1,900,560 1,900,560	Cultura & Daguartian						
Parks & Rec. 9,051,099 9,937,112 8,790,251 10,514,580 10,247,595 10,247,595 Total Culture & Rec 17,215,270 19,709,293 17,691,811 20,421,979 20,150,944 20,150,944 Community & Econ Dev Airport 2,768,255 3,903,765 2,158,643 3,788,880 3,788,880 3,788,880 Community and Economic Development 3,214,043 5,246,121 3,543,325 4,465,358 4,397,613 4,447,613 Planning 1,179,375 1,728,570 1,728,570 1,900,560 1,900,560 1,900,560		0 164 171	0 772 101	9 001 560	0.007.200	0.002.240	0.002.240
Community & Econ Dev 2,768,255 3,903,765 2,158,643 3,788,880 3,788,880 3,788,880 Community and Economic Development 3,214,043 5,246,121 3,543,325 4,465,358 4,397,613 4,447,613 Planning 1,179,375 1,728,570 1,728,570 1,900,560 1,900,560 1,900,560	· · · · · · · · · · · · · · · · · · ·						
Community & Econ Dev Airport 2,768,255 3,903,765 2,158,643 3,788,880 3,788,880 3,788,880 Community and Economic Development 3,214,043 5,246,121 3,543,325 4,465,358 4,397,613 4,447,613 Planning 1,179,375 1,728,570 1,728,570 1,900,560 1,900,560 1,900,560							
Airport 2,768,255 3,903,765 2,158,643 3,788,880 3,788,880 3,788,880 Community and Economic Development 3,214,043 5,246,121 3,543,325 4,465,358 4,397,613 4,447,613 Planning 1,179,375 1,728,570 1,728,570 1,900,560 1,900,560 1,900,560	Total Culture & Rec	17,215,270	19,709,293	17,091,811	20,421,979	20,150,944	20,150,944
Airport 2,768,255 3,903,765 2,158,643 3,788,880 3,788,880 3,788,880 Community and Economic Development 3,214,043 5,246,121 3,543,325 4,465,358 4,397,613 4,447,613 Planning 1,179,375 1,728,570 1,728,570 1,900,560 1,900,560 1,900,560	Community & Econ Dev						
Development 3,214,043 5,246,121 3,543,325 4,465,358 4,397,613 4,447,613 Planning 1,179,375 1,728,570 1,900,560 1,900,560 1,900,560	Airport	2,768,255	3,903,765	2,158,643	3,788,880	3,788,880	3,788,880
Planning 1,179,375 1,728,570 1,728,570 1,900,560 1,900,560 1,900,560	•	3,214,043	5,246,121	3,543,325	4,465,358	4,397,613	4,447,613
	•	1,179.375	1,728.570	1,728.570	1,900.560	1,900.560	1,900.560
	_						_

General Fund						
	FY 22-23	FY 23	3-24		FY 24-25	
	<u>ACTUAL</u>	<u>ORIGINAL</u>	ESTIMATE	<u>REQUEST</u>	RECOMM.	<u>ADOPTED</u>
Admin & Support						
Budget & Mgmt	517,587	643,787	564,836	670,341	670,341	670,341
Finance	2,953,668	2,507,220	2,215,272	2,573,439	2,573,439	2,573,439
General Svs	15,872,036	17,678,436	16,864,267	18,744,239	18,581,727	18,676,227
Human Resources	1,775,945	2,246,667	1,939,954	2,266,463	2,218,061	2,218,061
MIS	7,173,786	8,770,712	8,612,275	9,468,705	9,288,865	9,288,865
MapForsyth	986,393	1,220,323	1,185,183	1,269,967	1,269,967	1,269,967
Purchasing	114,030	150,980	150,980	128,140	128,140	128,140
Attorney	1,964,591	2,120,708	1,952,410	2,350,931	2,147,539	2,147,539
County Commr & Mgr	1,699,045	1,747,783	1,723,733	1,641,867	1,717,567	1,717,567
Communications	304,542	615,810	599,141	607,481	607,481	607,481
Total Admin & Support	33,361,623	37,702,426	35,808,051	39,721,573	39,203,127	39,297,627
General Government						
Board of Elections	1,652,716	2,231,169	1,867,026	2,804,479	2,687,097	2,687,097
Register of Deeds	1,463,300	1,583,769	1,410,090	1,733,634	1,733,634	1,733,634
Tax Admin.	7,124,164	8,157,297	7,462,103	8,772,817	8,649,306	8,649,306
Non-Departmental	28,685,979	15,787,885	9,264,993	17,539,311	14,024,429	13,914,429
Total General Govt	38,926,159	27,760,120	20,004,212	30,850,241	27,094,466	26,984,466
Community Grants						
Community Grants	1,819,857	1,582,800	1,582,800	12,479,011	2,108,635	2,217,250
Total Special	1 010 057	1 502 000	1 502 000	12,479,011	2 100 625	2 217 250
Appropriations	1,819,857	1,582,800	1,582,800	12,479,011	2,108,635	2,217,250
Dalu Camira	04 202 404	00 404 305	06 605 070	00 750 055	00 750 055	00 750 055
<u>Debt Service</u>	<u>81,283,494</u>	<u>89,401,385</u>	<u>86,695,970</u>	<u>88,758,055</u>	<u>88,758,055</u>	88,758,055
Total	522,138,718	569,555,264	537,717,220	626,549,724	<u>580,957,093</u>	583,718,640

Law Enforcement Equitable Distribution Fund

	FY 22-23 FY 23-24				FY 24-25		
_	Actual	ORIGINAL	ESTIMATE	REQUEST	RECOMM.	ADOPTED	
Funding Sources							
Intergovernmental	283,823	20,000	86,223	20,000	20,000	20,000	
Interest	35,260	2,000	14,787	2,000	2,000	2,000	
Total Revenues	319,083	22,000	101,010	22,000	22,000	22,000	
Beginning Fund Balance	1,008,883	1,137,595	1,137,595	840,431	840,431	840,431	
Total Available Resources	1,327,966	1,159,595	1,238,605	862,431	862,431	862,431	
<u>Expenditures</u>							
Payments to Other Agencies	-	-	-	115,111	115,111	115,111	
Capital Equipment	-	-	-	25,000	25,000	85,700	
Other Financing Uses -							
Operating Transfers Out	190,371	332,670	398,174	-	-	-	
Total Expenditures/Uses	190,371	332,670	398,174	140,111	140,111	200,811	
Ending Fund Balance	1,137,595	826,925	840,431	722,320	722,320	661,620	
Total Commitments & Fund Balance	1,327,966	1,159,595	1,238,605	862,431	862,431	862,431	

Fire Tax Districts Fund

	FY 22-23	FY 23-24			FY 24-25	
	Actual	ORIGINAL	ESTIMATE	REQUEST	RECOMM.	ADOPTED
Funding Sources						
Taxes:						
Property	11,551,705	11,639,108	11,750,521	13,757,413	11,987,634	12,975,708
Sales	3,232,588	3,348,326	3,245,124	3,427,070	3,427,070	3,427,070
Total Taxes	14,784,293	14,987,434	14,995,645	17,184,483	15,414,704	16,402,778
Intergovernmental	-	-	-	-	-	-
Investment Earnings	55,816	-	-	-	-	-
Total Revenues	14,840,109	14,987,434	14,995,645	17,184,483	15,414,704	16,402,778
Beginning Fund Balance	1,548,027	1,579,747	1,579,747	1,383,241	1,383,241	1,383,241
Total Available Resources	16,388,136	16,567,181	16,575,392	18,567,724	16,797,945	17,786,019
<u>Expenditures</u>						
Public Safety-Fire Protection	11,075,060	11,453,985	11,453,985	13,649,966	11,880,187	12,868,261
Other Financing Uses -						
Operating Transfers out	3,733,329	3,771,455	3,738,166	3,883,350	3,883,350	3,883,350
Total Expenditures/Uses	14,808,389	15,225,440	15,192,151	17,533,316	15,763,537	16,751,611
Ending Fund Balance	1,579,747	1,341,741	1,383,241	1,034,408	1,034,408	1,034,408
Total Commitments &						
Fund Balance	16,388,136	16,567,181	16,575,392	18,567,724	16,797,945	17,786,019

Moser Bequest for Care of Elderly Fund

	FY 22-23 FY 23-24			FY 24-25		
_	Actual	ORIGINAL	ESTIMATE	REQUEST	RECOMM.	ADOPTED
Funding Sources						
Investment Earnings	8,802	500	11,220	500	500	500
Fund Balance	-	-	-	-	-	-
Total Revenues	8,802	500	11,220	500	500	500
Beginning Fund Balance	300,103	298,321	298,321	302,822	302,822	302,822
Total Available Resources	308,905	298,821	309,541	303,322	303,322	303,322
<u>Expenditures</u>						
Oth or Financina Hees						
Other Financing Uses -	40.504	50.000	6.740	50.000	50.000	F0 000
Human Service - If Only	10,584	50,000	6,719	50,000	50,000	50,000
Total Expenditures/Uses	10,584	50,000	6,719	50,000	50,000	50,000
Ending Fund Balance	298,321	248,821	302,822	253,322	253,322	253,322
Total Commitments &						
Fund Balance	308,905	298,821	309,541	303,322	303,322	303,322

Emergency Telephone System Fund

	FY 22-23 FY 23-24			FY 24-25			
	Actual	ORIGINAL	ESTIMATE	REQUEST	RECOMM.	ADOPTED	
Funding Sources							
Taxes:							
E911 Surcharge							
Total Taxes	-	-	-	-	-	-	
Intergovernmental	-	-	-	-	-	-	
Interest Earnings	52,966	-	66,888	-	-	-	
Total Revenues	52,966	-	66,888	-	-	-	
Beginning Fund Balance	2,064,619	1,985,213	1,985,213	1,959,311	1,959,311	1,959,311	
Total Available Resources	2,117,585	1,985,213	2,052,101	1,959,311	1,959,311	1,959,311	
<u>Expenditures</u>							
Maintenance Service	64,523	90,000	64,131	90,000	90,000	90,000	
Rent	(1,168)	-	-	-	-	-	
Communications	4,690	6,000	12,467	20,000	20,000	20,000	
Other Purchased Services	41,800	10,000	6,300	10,000	10,000	10,000	
Travel/Training	7,808	5,000	3,551	5,000	5,000	5,000	
Materials & Supplies	3,804	25,000	6,341	53,000	53,000	53,000	
Other Operating Costs	-	4,000	-	-	-	-	
Equipment	-	150,000	-	655,000	655,000	655,000	
Public Safety Expenditures	121,457	290,000	92,790	833,000	833,000	833,000	
Other Financing Uses	10,915	-	-	-	-		
Total Expenditures/Uses	132,372	290,000	92,790	833,000	833,000	833,000	
Ending Fund Balance	1,985,213	1,695,213	1,959,311	1,126,311	1,126,311	1,126,311	
Total Commitments &							
Fund Balance	2,117,585	1,985,213	2,052,101	1,959,311	1,959,311	1,959,311	

REVENUE SOURCES & EXPENDITURE USES

	FY 2024	FY 2025	FY 24-25	FY 24-25	FY 24-25
	Adopted	Adopted	\$ Change	% Change	% of Total
Property Tax	306,880,680	312,261,913	5,381,233	1.8%	53.5%
Sales Tax	108,339,384	110,184,461	1,845,077	1.7%	18.9%
Other Tax	1,420,000	1,420,000	-	0.0%	0.2%
Licenses & Permits	792,450	823,191	30,741	3.9%	0.1%
Intergovernmental	61,735,082	53,233,076	(8,502,006)	-13.8%	9.1%
Charges for Services	32,596,047	35,885,352	3,289,305	10.1%	6.1%
Earnings on Investments	5,251,500	7,251,500	2,000,000	38.1%	1.2%
Other Revenues	12,803,114	13,546,486	743,372	5.8%	2.3%
Other Financing Sources	13,884,344	15,773,859	1,889,515	13.6%	2.7%
Fund Balance	25,852,663	33,338,802	7,486,139	29.0%	5.7%
Total Revenue Sources	569,555,264	583,718,640	14,163,376	2.5%	
Personal Services	191,454,239	202,395,724	10,941,485	5.7%	34.7%
Professional & Technical Services	13,724,297	14,911,068	1,186,771	8.6%	2.6%
Purchased Property Services	32,943,498	33,903,583	960,085	2.9%	5.8%
Training & Conferences	1,127,938	1,191,958	64,020	5.7%	0.2%
Materials & Supplies	16,934,886	16,103,704	(831,182)	-4.9%	2.8%
Other Operating Costs	13,892,165	14,522,925	630,760	4.5%	2.5%
PY Encumbrances	1,800,000	1,800,000	-	0.0%	0.3%
Contingency	12,964,295	7,660,990	(5,303,305)	-40.9%	1.3%
Capital Outlay	1,903,041	1,357,264	(545,777)	-28.7%	0.2%
Existing/Committed Debt Service	87,804,443	86,707,689	(1,096,754)	-1.2%	14.9%
Payments to Other Agencies	190,289,873	197,232,250	6,942,377	3.6%	33.8%
Other Financing Uses	4,716,589	5,931,485	1,214,896	25.8%	1.0%
Total Expenditure Uses	569,555,264	583,718,640	14,163,376	2.5%	

	FY 22-23	FY 23-			FY 24-25	
	Actual	Original	Estimate	Request	Recommen	Adopted
Personal Services						
Animal Shelter	136,221	782,691	711,145	906,855	928,478	928,478
Emergency Services	18,831,539	22,571,843	19,600,850	24,336,728	23,045,975	23,045,975
Sheriff's Office	48,049,838	52,594,560	50,457,212	59,692,421	56,934,497	57,348,687
Youth Services	18,840	15,000	15,000	15,000	15,000	15,000
Family Justice Center	291,002	388,381	333,408	381,163	381,163	381,163
Environmental Assistance & Protection	2,289,620	2,439,533	2,279,081	2,503,603	2,503,603	2,503,603
Inspections	1,375	1,800	1,800	1,800	1,800	1,800
Health and Human Services	266,247	428,606	269,215	460,216	460,216	460,216
Social Services	31,274,396	36,763,532	36,258,770	41,228,011	40,484,419	40,484,419
Public Health	18,468,526	22,743,016	19,627,497	24,810,753	22,941,052	23,366,336
Behavioral Health Services	791,684	1,396,472	1,432,855	1,414,452	1,414,452	1,414,452
NC Cooperative Extension Service	272,339	315,221	264,838	391,048	330,973	368,195
Library	6,322,004	7,442,278	6,702,116	7,673,051	7,649,220	7,649,220
Parks and Recreation	5,332,957	6,346,135	5,391,073	6,593,703	6,457,566	6,457,566
Airport	911,516	931,892	902,285	1,003,734	1,003,734	1,003,734
Community and Economic Development	665,411	694,145	724,546	747,661	747,661	747,661
Budget and Management	490,320	591,407	548,131	643,361	643,361	643,361
Finance	1,918,545	1,852,370	1,739,405	1,995,084	1,995,084	1,995,084
General Services	6,978,573	7,925,893	7,112,167	8,367,917	8,367,917	8,367,917
Human Resources	1,332,870	1,706,822	1,389,906	1,647,481	1,647,481	1,647,481
Management Information Services	3,785,294	4,171,217	3,736,088	4,417,135	4,417,135	4,417,135
MapForsyth	953,986	946,339	980,748	1,050,820	1,050,820	1,050,820
Attorney	1,927,649	2,050,688	1,916,144	2,268,471	2,067,079	2,067,079
Board of Elections	796,619	975,282	979,697	982,782	982,782	982,782
County Commissioners and Manager	1,481,212	1,480,663	1,483,163	1,414,481	1,414,481	1,414,481
Register of Deeds	1,246,164	1,440,864	1,289,888	1,584,974	1,584,974	1,584,974
Tax Administration	4,904,066	5,447,019	4,921,032	5,843,281	5,779,243	5,779,243
Communications	257,353	469,410	463,141	498,081	498,081	498,081
Non-Departmental	3,519,593	6,541,160	3,650,000	5,880,781	5,880,781	5,770,781
Total Personal Services	163,515,759	191,454,239	175,181,201	208,754,848	201,629,028	202,395,724
Professional and Technical Services	22.524	200.404	122.000	222 727	200.404	200.404
Animal Shelter	22,684	209,104	130,000	230,727	209,104	209,104
Emergency Services	468,800	558,603	656,153	578,458	574,153	574,153
Sheriff's Office	7,007,553	7,727,903	8,016,524	8,821,470	8,790,468	8,790,468
Environmental Assistance & Protection	1,163	3,110	1,600	2,300	2,300	2,300
Social Services	220,508	369,928	318,166	431,500	431,500	431,500
Public Health	2,126,579	1,418,430	1,084,026	877,423	848,553	848,553
NC Cooperative Extension Service	-	-	-	37,222	-	-
Parks and Recreation	213,901	299,720	216,620	348,560	293,020	293,020
Airport	1,177	100	3,238	20,150	20,150	20,150
Community and Economic Development	3,300	5,000	500	5,000	5,000	5,000
Budget and Management	725	750	725	750	750	750
Finance	252,691	120,500	134,128	153,000	153,000	153,000
General Services	1,239,891	1,486,353	1,531,254	1,531,254	1,531,254	1,625,754
Human Resources	32,526	35,000	84,325	40,000	40,000	40,000
Attorney	-	3,500	2,300	3,500	3,500	3,500
Board of Elections	471,126	667,924	578,533	1,005,444	1,005,444	1,005,444
Tax Administration	442,485	705,372	610,380	795,372	795,372	795,372
Non-Departmental	30,000	113,000	41,125	113,000	113,000	113,000
Total Professional and Technical Services	12,535,109	13,724,297	13,409,597	14,995,130	14,816,568	14,911,068
Durchasad Comiss-						
Purchased Services	15.007	104.650	154 220	100 477	100 477	100 477
Animal Shelter	15,067	194,650	154,338	188,477	188,477	188,477
Emergency Services	1,931,825	1,835,290	1,666,430	1,947,156	1,942,456	1,942,456
Sheriff's Office	7,712,616	5,861,208	8,208,258	9,637,302	6,135,489	6,135,889
Youth Services	942,600	1,050,000	975,150	1,200,000	1,200,000	1,200

	FY 22-23 FY 23-24					
	Actual	Original	Estimate	Request	Recommen	Adopted
Purchased Services cont.						
Family Justice Center	32,399	4,820	5,020	5,020	5,020	5,020
Environmental Assistance & Protection	331,669	425,352	427,034	439,614	437,746	437,746
Health and Human Services	-	10,540	10,540	10,540	10,540	10,540
Social Services	2,021,823	3,001,771	2,888,385	3,191,490	3,184,990	3,184,990
Public Health	1,047,222	1,245,315	1,255,848	1,254,965	1,234,015	1,234,015
Behavioral Health Services	1,079,565	2,043,987	2,066,027	67,030	67,030	67,030
NC Cooperative Extension Service	504,695	698,904	560,957	1,625,688	1,624,588	1,624,588
Library	852,088	1,043,628	1,034,871	1,053,828	1,048,828	1,048,828
Parks and Recreation	1,601,037	1,956,737	1,952,333	2,249,024	2,069,479	2,069,479
Airport	908,508	982,437	1,043,419	1,182,435	1,182,235	1,182,235
Community and Economic Development	80,907	280,475	266,320	245,775	245,775	245,775
Budget and Management	21,067	37,380	5,083	12,380	12,380	12,380
Finance	126,880	434,350	292,911	348,450	348,450	348,450
General Services	3,900,208	4,511,748	4,884,361	5,454,957	5,380,457	5,380,457
Human Resources	373,859	420,648	367,581	429,030	429,030	429,030
Management Information Services	2,678,903	3,775,585	4,000,683	4,186,732	4,036,892	4,036,892
MapForsyth	2,999	254,864	186,402	192,650	192,650	192,650
Attorney	15,068	17,720	4,716	18,460	18,460	18,460
Board of Elections	347,315	523,188	294,611	530,763	530,763	530,763
County Commissioners and Manager	128,194	137,470	134,470	155,436	155,436	155,436
Register of Deeds	202,891	107,785	95,627	108,010	108,010	108,010
Tax Administration	1,652,451	1,856,246	1,804,505	2,036,597	1,918,987	1,918,987
Communications	12,870	131,400	128,900	95,000	95,000	95,000
Non-Departmental	-	100,000	-	100,000	100,000	100,000
Total Purchased Services	28,524,726	32,943,498	34,714,780	37,966,809	33,903,183	33,903,583
	• •	, ,	•	· ·	, ,	
Travel						
Animal Shelter	1,050	3,000	1,200	3,000	3,000	3,000
Emergency Services	56,769	96,605	78,744	136,544	93,105	93,105
Sheriff's Office	231,956	226,570	343,308	286,217	238,672	239,172
Family Justice Center	527	3,000	2,000	2,500	2,500	2,500
Environmental Assistance & Protection	11,240	25,581	17,404	33,650	28,816	28,816
Inspections	1,526	1,300	-	1,300	1,300	1,300
Health and Human Services	-	4,000	4,000	4,000	4,000	4,000
Social Services	97,522	167,600	193,961	195,950	161,450	161,450
Public Health	106,515	206,791	332,111	278,362	219,728	219,728
Behavioral Health Services	4,477	17,584	10,288	32,172	26,300	26,300
NC Cooperative Extension Service	9,698	23,953	16,692	28,730	28,480	28,480
Library	14,846	31,060	31,310	34,217	32,717	32,717
Parks and Recreation	8,900	13,275	13,050	14,875	14,875	14,875
Airport	17,947	11,600	11,900	14,090	14,090	14,090
Community and Economic Development	8,808	8,700	8,700	10,000	10,000	10,000
Budget and Management	2,128	10,500	9,347	10,500	10,500	10,500
Finance	10,947	44,000	31,614	35,905	35,905	35,905
General Services	14,167	13,930	13,110	13,300	13,300	13,300
Human Resources	2,749	13,750	13,000	16,750	14,750	14,750
Management Information Services	11,073	23,650	35,638	35,638	35,638	35,638
MapForsyth	9,973	10,800	10,800	10,877	10,877	10,877
Attorney	13,085	22,800	12,400	33,350	31,350	31,350
Board of Elections	15,326	15,905	2,748	13,318	13,318	13,318
County Commissioners and Manager	56,966	68,200	68,200	82,700	82,700	82,700
Register of Deeds	450	2,300	400	2,300	2,300	2,300
Tax Administration	43,109	61,484	40,987	61,787	61,787	61,787

	FY 22-23	FY 23-			FY 24-25	
	Actual	Original	Estimate	Request	Recommen	Adopted
Materials and Supplies						
Animal Shelter	118,025	144,100	142,500	144,600	122,977	122,977
Emergency Services	1,044,715	1,259,794	1,034,692	1,486,053	1,359,703	1,359,703
Sheriff's Office	1,887,798	2,443,530	2,830,371	3,010,112	2,396,402	2,405,732
Youth Services	396	500	220	500	500	500
Family Justice Center	4,800	9,734	8,300	9,734	9,734	9,734
Environmental Assistance & Protection	20,979	44,090	35,110	40,620	40,620	40,620
Health and Human Services	2,613	3,500	3,500	11,500	11,500	11,500
Social Services	220,029	739,021	636,269	528,623	502,219	502,219
Public Health	3,881,935	2,645,260	3,719,341	2,122,774	1,995,469	1,995,469
Behavioral Health Services	6,570	2,616,891	2,597,484	2,775,449	2,775,449	2,775,449
NC Cooperative Extension Service	58,916	95,992	88,203	102,938	92,938	92,938
Library	947,037	1,109,335	1,104,753	1,159,860	1,144,860	1,144,860
Parks and Recreation	898,053	1,073,815	1,129,525	1,176,175	1,140,675	1,140,675
Airport	95,787	113,230	124,026	144,950	144,950	144,950
Community and Economic Development	7,270	3,150	6,621	2,950	2,950	2,950
Budget and Management	3,037	2,750	1,200	2,350	2,350	2,350
Finance	13,500	20,000	14,937	20,000	20,000	20,000
General Services	3,653,874	3,677,403	3,233,100	3,262,100	3,262,100	3,262,100
Human Resources	14,823	40,850	38,850	99,700	55,600	55,600
Management Information Services	636,899	674,860	676,655	710,800	680,800	680,800
MapForsyth	1,948	5,210	4,123	4,510	4,510	4,510
Attorney	3,371	15,700	10,150	16,050	16,050	16,050
Board of Elections	21,200	47,510	11,199	281,401	151,801	151,801
County Commissioners and Manager	27,190	51,350	29,000	52,850	52,850	52,850
Register of Deeds	11,942	31,170	22,424	35,200	35,200	35,200
Tax Administration	19,189	53,141	27,218	61,417	59,767	59,767
Communications Total Materials and Supplies	34,199 13,636,095	13,000 16,934,886	7,100 17,536,871	12,400 17,275,616	12,400 16,094,374	12,400 16,103,704
Total Materials and Supplies	13,030,033	10,534,880	17,330,871	17,273,010	10,034,374	10,103,704
Other Operating Costs						
Animal Shelter	269	1,300	560	1,000	1,000	1,000
Emergency Services	160,959	24,800	17,521	27,160	24,860	24,860
Sheriff's Office	792,495	86,876	101,912	82,544	77,518	77,518
Family Justice Center	-	2,000	1,000	2,000	2,000	2,000
Environmental Assistance & Protection	996	3,448	2,119	4,960	4,960	4,960
Social Services	7,692,104	11,629,822	8,116,082	12,096,592	12,262,968	12,262,968
Public Health	100,641	39,641	31,713	41,295	40,275	40,275
Behavioral Health Services	5,149	9,105	2,584	6,874	6,874	6,874
NC Cooperative Extension Service	4,651	11,454	7,444	12,414	12,414	12,414
Library	28,196	20,660	21,010	20,660	20,660	20,660
Parks and Recreation	162,693	10,950	7,650	8,500	8,500	8,500
Airport	3,918	3,825	3,825	3,750	3,750	3,750
Community and Economic Development	15,981	57,765	37,765	58,100	58,100	58,100
Budget and Management	311	1,000	350	1,000	1,000	1,000
Finance	3,970	6,000	2,278	6,000	6,000	6,000
General Services	27,571	16,109	10,775	11,199	11,199	11,199
Human Resources	19,118	29,597	46,292	37,502	31,200	31,200
Management Information Services	12,748	10,400	10,000	10,400	10,400	10,400
MapForsyth	1,138	3,110	3,110	3,110	3,110	3,110
Attorney	5,418	10,300	6,700	11,100	11,100	11,100
Board of Elections	1,130	1,360	238	2,989	2,989	2,989
County Commissioners and Manager	5,483	10,100	8,900	12,100	12,100	12,100
Register of Deeds	1,853	1,650	1,751	3,150	3,150	3,150
Tax Administration	62,865	34,035	57,981	34,150	34,150	34,150
Communications	120	2,000	-	2,000	2,000	2,000
Non-Departmental	280,774	1,864,858	1,793,868	1,870,648	1,870,648	1,870,648
	9,390,551	13,892,165	10,293,428	14,371,197	14,522,925	14,522,925

	FY 22-23	FY 23-	24		FY 24-25	
	Actual	Original	Estimate	Request	Recommen	Adopted
Capital						
Animal Shelter	-	-	-	45,000	-	
Emergency Services	194,270	501,617	519,833	2,025,400	528,900	528,900
Sheriff's Office	248,824	488,704	559,050	2,277,602	112,800	112,800
Environmental Assistance & Protection	98,308	36,000	112,509	-	-	-
Social Services	-	407,500	450,000	450,000	450,000	450,000
Public Health	35,478	-	745,045	-	-	-
NC Cooperative Extension Service	29,950	-	-	14,111	-	-
Library	-	125,220	7,500	7,064	7,064	7,064
Parks and Recreation	76,706	85,000	80,000	3,783,000	112,000	112,000
Airport	5,400	67,000	66,950	-	-	
Finance	627,135	30,000	-	15,000	15,000	15,000
General Services	57,752	47,000	79,500	79,500	15,500	15,500
Management Information Services	48,869	115,000	153,211	108,000	108,000	108,000
MapForsyth	16,348	-	-	8,000	8,000	8,000
Total Capital	1,439,040	1,903,041	2,773,598	8,812,677	1,357,264	1,357,264
Debt Service						
		1,221,412		1,208,279	1,208,279	1,208,279
Airport Debt Consider	91 601 403		- 07 733 607			
Debt Service	81,691,493	86,583,031	87,723,687	85,499,410	85,499,410	85,499,410
Total Debt Service	81,691,493	87,804,443	87,723,687	86,707,689	86,707,689	86,707,689
Payments to Other Agencies						
Emergency Management	360,135	500,730	500,730	531,140	531,140	596,140
Emergency Services	238,964	241,040	241,040	252,125	252,125	252,125
Sheriff's Office	514,335	678,760	676,090	852,771	737,660	737,660
Youth Services	992,708	925,352	925,352	925,352	925,352	925,352
Environmental Assistance & Protection	12,000	12,000	3,864	25,930	25,930	25,930
Inspections	461,663	626,650	626,650	599,440	599,440	599,440
Social Services	788,126	-	-	-	-	-
Aging Services	629,500	431,500	528,622	-	-	-
Public Health	181,486	-	64,607	6,919	6,919	6,919
Behavioral Health Services	1,150,426	385,000	1,401,546	2,100,131	2,100,131	2,100,131
Forsyth Technical Community College	11,493,588	11,811,010	11,811,010	12,151,690	12,151,690	12,151,690
Winston-Salem/Forsyth County Schools	161,048,980	166,362,985	166,362,985	188,111,020	172,353,615	171,428,331
NC Cooperative Extension Service	69,416	77,800	77,800	84,455	84,455	84,455
Parks and Recreation	756,854	-	-	-	-	- ,
Airport	, -	-	3,000	_	-	
Community and Economic Development	2,380,175	4,144,696	2,446,683	3,345,872	3,268,127	3,318,127
Planning	1,179,375	1,728,570	1,728,570	1,900,560	1,900,560	1,900,560
Purchasing	114,030	150,980	150,980	128,140	128,140	128,140
Community Grants		1,582,800	-	12,479,011	2,108,635	2,217,250
Non-Departmental	1,109,872	2,212,800	2,631,550	760,000	760,000	760,000
Total Payments to Other Agencies	183,481,632	190,289,873	190,181,079	224,254,556	197,933,919	197,232,250
Contingency and Reserves				007.000		
Emergency Services	-	-	-	867,960	-	
Sheriff's Office		15,990	-	-	-	20,790
Youth Services	5,353	322,863	4 40 700	322,863	322,863	322,863
Social Services	-	200,000	140,729	-	-	-
Behavioral Health Services	-	6,019,000	4,026,677	-	-	
Winston-Salem/Forsyth County Schools	-	1,000,000	-	-	-	2,571,000
NC Cooperative Extension Service	-	26,952	-	26,000	26,000	26,000
Airport	-	572,269	-	211,692	211,692	211,692
Non-Departmental	-	4,710,280	-	2,750,000	2,750,000	2,750,000
Debt Service	-	1,596,941	-	3,258,645	3,258,645	3,258,645
Total Contingency	5,353	14,464,295	4,167,406	7,437,160	6,569,200	9,160,990

	FY 22-23	FY 23-	24	FY 24-25		
	Actual	Original	Estimate	Request	Recommen	Adopted
Budget Only	<u> </u>					
Non-Departmental	-	300,000	-	300,000	300,000	300,000
Total Budget Only	-	300,000	-	300,000	300,000	300,000
Other Financing Uses						
Emergency Services	27,919	27,919	27,919	28,200	28,200	28,200
Winston-Salem/Forsyth County Schools	1,735,000	1,735,000	-	1,735,000	3,441,805	3,441,805
Parks and Recreation	-	151,480	-	151,480	151,480	151,480
Airport	824,000	-	-	-	-	-
Community and Economic Development	52,190	52,190	52,190	60,000	60,000	60,000
Non-Departmental	24,066,547	2,750,000	-	2,750,000	2,250,000	2,250,000
Total Other Financing Uses	26,705,656	4,716,589	80,109	4,724,680	5,931,485	5,931,485
Total Expenditures	521,677,168	569,555,264	537,364,668	626,992,394	580,957,093	583,718,640

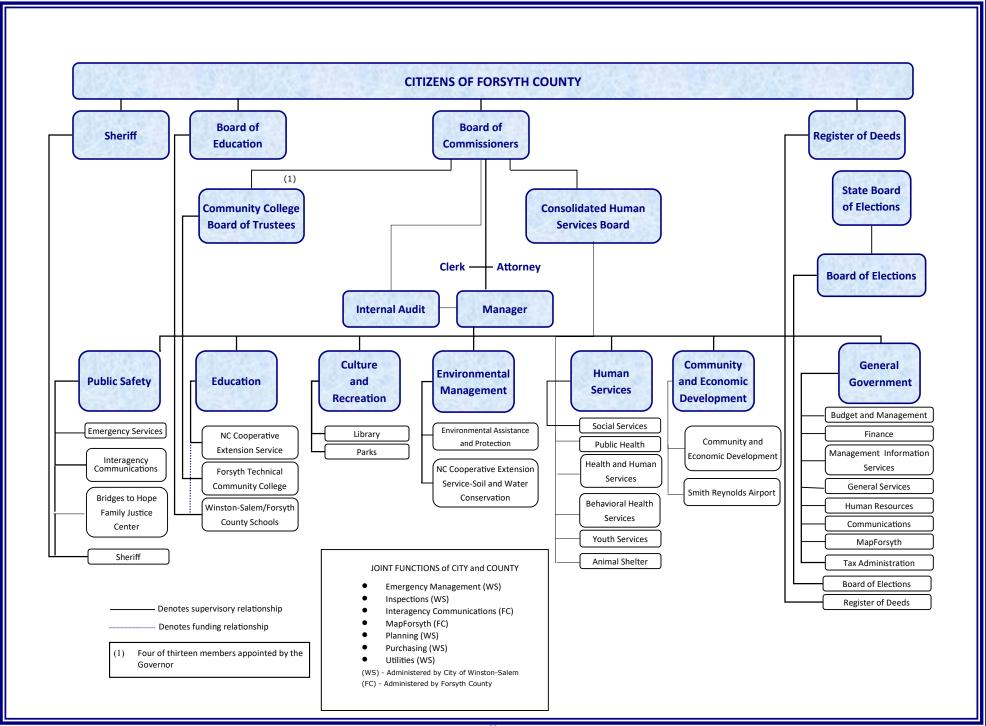
	FY 22-23	FY 23	-24		FY 24-25	
	Actual	Original	Estimate	Request	Recommend	Adopted
Taxes						
Non-Departmental	410,054,013	416,640,064	418,230,003	471,614,251	425,925,910	423,866,374
Total Taxes	410,054,013	416,640,064	418,230,003	471,614,251	425,925,910	423,866,374
Licenses and Permits						
Animal Shelter	12	_	_	_	_	_
Emergency Services	1,070	3,500	1,500	3,500	3,500	3,500
Sheriff's Office	303,510	280,100	158,502	250,000	250,000	250,000
Environmental Assistance & Protection	194,670	206,750	197,950	236,191	236,191	236,191
Public Health	261,977	236,100	257,100	267,500	267,500	267,500
Register of Deeds	61,925	65,000	121,778	65,000	65,000	65,000
Non-Departmental	127,379	1,000	1,500	1,000	1,000	1,000
Total Licenses and Permits	950,543	792,450	738,330	823,191	823,191	823,191
Total Electises and Termits	330,343	732,430	730,330	023,131	023,131	023,131
Intergovernmental						
Emergency Management	-	-	-	-	-	65,000
Emergency Services	787,216	633,311	812,889	760,434	512,234	512,234
Sheriff's Office	3,674,132	3,303,820	3,569,889	4,042,815	3,935,280	4,008,395
Youth Services	861,156	940,852	940,852	940,852	940,852	940,852
Environmental Assistance & Protection	482,377	786,305	1,005,012	786,000	786,000	786,000
Social Services	26,991,634	27,419,419	26,058,768	29,813,247	29,813,247	29,813,247
Aging Services	189,283	-	-	-	-	-
Public Health	8,159,373	10,291,921	9,503,141	8,352,648	8,352,648	8,352,648
Behavioral Health Services	124,358	6,139,000	4,146,667	120,000	120,000	120,000
NC Cooperative Extension Service	41,248	121,298	128,748	1,041,650	1,041,650	1,041,650
Library	537,791	440,672	341,777	341,777	341,777	341,777
Parks and Recreation	343,117	656,673	450,000	684,375	684,375	684,375
Airport	-	-	3,000	-	-	-
Community and Economic Development	51,000	1,977,000	860,000	1,264,587	1,264,587	1,264,587
General Services	351,868	479,000	444,294	449,100	449,100	449,100
MapForsyth	245,501	263,369	-	287,400	287,400	287,400
Board of Elections		126,868	_			,
Non-Departmental	10,401,256	8,088,074	4,403,673	4,565,811	4,565,811	4,565,811
Total Intergovernmental	53,241,310	61,667,582	52,668,710	53,450,696	53,094,961	53,233,076
<u> </u>	•		•	•	•	•
Charges for Services						
Animal Shelter	13,204	141,000	44,509	70,000	70,000	70,000
Emergency Services	9,822,561	12,194,515	11,677,625	13,759,488	13,759,488	13,759,488
Sheriff's Office	5,594,508	6,468,320	6,381,137	6,768,210	6,768,210	6,768,210
Environmental Assistance & Protection	370	1,750	750	1,500	1,500	1,500
Inspections	-	359,930	-	215,270	215,270	215,270
Social Services	308,410	313,900	439,120	503,500	503,500	503,500
Public Health	1,275,226	1,132,848	1,381,426	1,793,918	1,793,918	1,793,918
NC Cooperative Extension Service	2,317	20,444	7,500	12,500	12,500	12,500
Library	16,195	13,000	13,000	13,000	13,000	13,000
Parks and Recreation	4,407,921	4,589,375	4,742,360	4,988,725	4,983,725	4,983,725
Airport	25	-	-	-	-	-
Finance	299,454	262,500	210,550	301,500	301,500	301,500
General Services	501	4,000	500	500	500	500
Board of Elections	-	-	-	35	35	35
County Commissioners and Manager	-	-	60	-	-	-
Register of Deeds	5,435,900	5,806,204	7,284,751	6,221,204	6,221,204	6,221,204
Tax Administration	1,312,837	1,288,186	807,508	1,240,927	1,240,927	1,240,927
Non-Departmental	2,771	75		75	75	75
Total Charges for Services	28,492,200	32,596,047	32,990,796	35,890,352	35,885,352	35,885,352

Earnings on Investments Register of Deeds Non-Departmental Total Earnings on Investments Other Revenues Animal Shelter Emergency Services Sheriff's Office Youth Services Family Justice Center Environmental Assistance & Protection Social Services Public Health Behavioral Health Services NC Cooperative Extension Service Library Parks and Recreation Airport Community and Economic Development Finance General Services Management Information Services MapForsyth	15,594 8,871,046 8,886,640 1,589 801,232 621,899 383 425 2,520 466,202 1,954,435 - 80,253	1,500 5,250,000 5,251,500 1,831,758 542,590 300 360,275	7,000,000 7,000,000 17,235 1,832,870 758,988 150	1,500 7,250,000 7,251,500 - 1,852,073 708,090	1,500 7,250,000 7,251,500 7,251,500 - 1,852,073 707,590	1,500 7,250,000 7,251,500 - 1,852,073 707,590
Register of Deeds Non-Departmental Total Earnings on Investments Other Revenues Animal Shelter Emergency Services Sheriff's Office Youth Services Family Justice Center Environmental Assistance & Protection Social Services Public Health Behavioral Health Services NC Cooperative Extension Service Library Parks and Recreation Airport Community and Economic Development Finance General Services Human Resources Management Information Services MapForsyth	8,871,046 8,886,640 1,589 801,232 621,899 383 425 2,520 466,202 1,954,435 - 80,253	5,250,000 5,251,500	17,235 1,832,870 758,988	7,250,000 7,251,500 - 1,852,073	7,250,000 7,251,500	7,250,000 7,251,500 - 1,852,073
Non-Departmental Total Earnings on Investments Other Revenues Animal Shelter Emergency Services Sheriff's Office Youth Services Family Justice Center Environmental Assistance & Protection Social Services Public Health Behavioral Health Services NC Cooperative Extension Service Library Parks and Recreation Airport Community and Economic Development Finance General Services Human Resources Management Information Services MapForsyth	8,871,046 8,886,640 1,589 801,232 621,899 383 425 2,520 466,202 1,954,435 - 80,253	5,250,000 5,251,500	17,235 1,832,870 758,988	7,250,000 7,251,500 - 1,852,073	7,250,000 7,251,500	7,250,000 7,251,500 - 1,852,073
Other Revenues Animal Shelter Emergency Services Sheriff's Office Youth Services Family Justice Center Environmental Assistance & Protection Social Services Public Health Behavioral Health Services NC Cooperative Extension Service Library Parks and Recreation Airport Community and Economic Development Finance General Services Human Resources Management Information Services	1,589 801,232 621,899 383 425 2,520 466,202 1,954,435	5,251,500 - 1,831,758 542,590 - 300 360,275	17,235 1,832,870 758,988	7,251,500 - 1,852,073	7,251,500 - 1,852,073	7,251,500 - 1,852,073
Other Revenues Animal Shelter Emergency Services Sheriff's Office Youth Services Family Justice Center Environmental Assistance & Protection Social Services Public Health Behavioral Health Services NC Cooperative Extension Service Library Parks and Recreation Airport Community and Economic Development Finance General Services Human Resources Management Information Services MapForsyth	1,589 801,232 621,899 383 425 2,520 466,202 1,954,435	- 1,831,758 542,590 - - 300 360,275	17,235 1,832,870 758,988 - -	- 1,852,073	- 1,852,073	- 1,852,073
Animal Shelter Emergency Services Sheriff's Office Youth Services Family Justice Center Environmental Assistance & Protection Social Services Public Health Behavioral Health Services NC Cooperative Extension Service Library Parks and Recreation Airport Community and Economic Development Finance General Services Human Resources Management Information Services MapForsyth	801,232 621,899 383 425 2,520 466,202 1,954,435	542,590 - - 300 360,275	1,832,870 758,988 -			
Animal Shelter Emergency Services Sheriff's Office Youth Services Family Justice Center Environmental Assistance & Protection Social Services Public Health Behavioral Health Services NC Cooperative Extension Service Library Parks and Recreation Airport Community and Economic Development Finance General Services Human Resources Management Information Services MapForsyth	801,232 621,899 383 425 2,520 466,202 1,954,435	542,590 - - 300 360,275	1,832,870 758,988 -			
Emergency Services Sheriff's Office Youth Services Family Justice Center Environmental Assistance & Protection Social Services Public Health Behavioral Health Services NC Cooperative Extension Service Library Parks and Recreation Airport Community and Economic Development Finance General Services Human Resources Management Information Services MapForsyth	801,232 621,899 383 425 2,520 466,202 1,954,435	542,590 - - 300 360,275	1,832,870 758,988 -			
Sheriff's Office Youth Services Family Justice Center Environmental Assistance & Protection Social Services Public Health Behavioral Health Services NC Cooperative Extension Service Library Parks and Recreation Airport Community and Economic Development Finance General Services Human Resources Management Information Services MapForsyth	383 425 2,520 466,202 1,954,435	- 300 360,275	758,988 - -		707,590	707,590
Family Justice Center Environmental Assistance & Protection Social Services Public Health Behavioral Health Services NC Cooperative Extension Service Library Parks and Recreation Airport Community and Economic Development Finance General Services Human Resources Management Information Services MapForsyth	383 425 2,520 466,202 1,954,435	- 300 360,275	-	, - -	· -	
Environmental Assistance & Protection Social Services Public Health Behavioral Health Services NC Cooperative Extension Service Library Parks and Recreation Airport Community and Economic Development Finance General Services Human Resources Management Information Services MapForsyth	2,520 466,202 1,954,435 - 80,253	360,275	- 150	_		-
Environmental Assistance & Protection Social Services Public Health Behavioral Health Services NC Cooperative Extension Service Library Parks and Recreation Airport Community and Economic Development Finance General Services Human Resources Management Information Services MapForsyth	466,202 1,954,435 - 80,253	360,275	150		-	-
Social Services Public Health Behavioral Health Services NC Cooperative Extension Service Library Parks and Recreation Airport Community and Economic Development Finance General Services Human Resources Management Information Services MapForsyth	466,202 1,954,435 - 80,253			200	200	200
Public Health Behavioral Health Services NC Cooperative Extension Service Library Parks and Recreation Airport Community and Economic Development Finance General Services Human Resources Management Information Services MapForsyth	1,954,435 - 80,253		274,302	1,066,060	762,712	762,712
Behavioral Health Services NC Cooperative Extension Service Library Parks and Recreation Airport Community and Economic Development Finance General Services Human Resources Management Information Services MapForsyth	- 80,253	1,472,443	1,156,368	1,463,071	1,463,071	1,463,071
NC Cooperative Extension Service Library Parks and Recreation Airport Community and Economic Development Finance General Services Human Resources Management Information Services MapForsyth		2,157,160	1,989,000	2,127,534	2,127,534	2,127,534
Library Parks and Recreation Airport Community and Economic Development Finance General Services Human Resources Management Information Services MapForsyth		76,581	70,608	85,112	85,112	85,112
Parks and Recreation Airport Community and Economic Development Finance General Services Human Resources Management Information Services MapForsyth	45,944	66,715	66,715	59,715	59,715	59,715
Airport Community and Economic Development Finance General Services Human Resources Management Information Services MapForsyth	530,984	539,620	545,000	612,120	612,120	612,120
Community and Economic Development Finance General Services Human Resources Management Information Services MapForsyth	3,878,571	3,903,765	3,994,737	3,788,880	3,788,880	3,788,880
Finance General Services Human Resources Management Information Services MapForsyth	2,531	160,000	80,000	80,000	80,000	80,000
General Services Human Resources Management Information Services MapForsyth	46,820	100,000	885	-	-	-
Human Resources Management Information Services MapForsyth	704,796	675,400	915,960	874,092	874,092	874,092
Management Information Services MapForsyth	3,981	6,400	3,500	6,400	6,400	6,400
MapForsyth	219	0,400	3,300	0,400	0,400	0,400
	70	_		780	780	780
Board of Elections	70	_	_	100	100	100
Register of Deeds	1,523	2,607	1,659	2,607	2,607	2,607
Tax Administration	302,432	305,000	360,389	353,500	353,500	353,500
Non-Departmental	1,690,702	770,000	545,000	770,000	770,000	770,000
Total Other Revenues	11,137,511	12,870,614	12,613,366	13,850,334	13,546,486	13,546,486
					20,010,100	
Other Financing Sources		456 200	465.200	456 200	456 200	456 200
Emergency Services	-	456,280	465,280	456,280	456,280	456,280
Sheriff's Office	-	398,174	398,174	140,111	-	-
General Services	143,283	-	-	-	-	-
Non-Departmental	15,811,420	13,029,890	21,279,890	16,158,046	16,158,046	15,317,579
Total Other Financing Sources	15,954,703	13,884,344	22,143,344	16,754,437	16,614,326	15,773,859
Fund Balance						
Sheriff's Office	-	178,824	178,824	59,369	189,862	189,862
Youth Services	-	322,863	-	322,863	322,863	322,863
Social Services	-	1,163,970	680,433	1,067,674	1,067,674	1,067,674
Aging Services	-	-	97,122	-	-	-
Behavioral Health Services	-	1,307,085	1,006,935	138,997	466,238	466,238
Finance	-	-	-	110,122	110,122	110,122
Register of Deeds	-	45,659	-	45,659	45,659	45,659
Non-Departmental	-	15,031,271	-	25,612,949	17,448,511	22,971,946
Debt Service	-	7,802,991	-	8,164,438	8,164,438	8,164,438
Total Fund Balance	-	25,852,663	1,963,314	27,357,633	27,815,367	33,338,802
Total Revenues	528,716,920	569,555,264				



General Fund Table of Contents

ORGANIZATIONAL CHART	63
PERSONNEL POSITIONS BY SERVICE AREA	64
Public Safety	68
EMERGENCY MANAGEMENT	69
EMERGENCY SERVICES	70
Sheriff's Office	79
FAMILY JUSTICE CENTER	82
ENVIRONMENTAL MANAGEMENT	84
ENVIRONMENTAL ASSISTANCE & PROTECTION	85
Inspections	88
HEALTH SERVICES	89
Animal Shelter	90
YOUTH SERVICES	92
HEALTH AND HUMAN SERVICES	94
DEPARTMENT OF SOCIAL SERVICES	95
Public Health	98
BEHAVIORAL HEALTH SERVICES	101
EDUCATION	104
FORSYTH TECHNICAL COMMUNITY COLLEGE	105
WINSTON-SALEM/FORSYTH COUNTY SCHOOLS	107
N.C. COOPERATIVE EXTENSION SERVICE	109
CULTURE & RECREATION	111
FORSYTH COUNTY PUBLIC LIBRARIES	112
Parks	114
COMMUNITY & ECONOMIC DEVELOPMENT	117
AIRPORT	118
COMMUNITY AND ECONOMIC DEVELOPMENT	121
CITY/COUNTY PLANNING & DEVELOPMENT	125
Administration & Support	126
BUDGET & MANAGEMENT	127
FINANCE	129
GENERAL SERVICES	131
Human Resources	134
MIS	136
MapForsyth	138
Purchasing	140
ATTORNEY	141
COUNTY COMMISSIONERS & MANAGER	143
COMMUNICATIONS	145
GENERAL GOVERNMENT	147
BOARD OF ELECTIONS	148
REGISTER OF DEEDS	150
TAX ADMINISTRATION	152
Non-Departmental	154
COMMUNITY GRANTS	156
DEBT SERVICE	158



	FY22-23	FY 23	3-24		FY 24-25	
	Actual	Budget	Estimate	Request	Recommend	Adopted
Public Safety						
Animal Shelter						
Full	15	15	15	15	15	15
Part	0	2	2	2		2
Interagency Communications						
Full	2	0	0	0	0	0
Part	0	0	0	0	0	0
Sheriff						
Full	601	612	595	630	595	586
Part	25	20	20	19	20	24
Emergency Services						
Full	267	278	282	308	290	290
Part	16	15	15	15	15	15
Family Justice Center						
Full	5	5	5	5	5	5
Part	0	0	0	0	0	0
Total Service Area - Full	890	910	897	958	905	896
Total Service Area - Part	41	37	37	36	37	41
Environmental Management						
Environmental Assistance & Protection						
Full	25	25	25	25	25	25
Part	1	1	1	1	1	1
Total Service Area - Full	25	25	25	25	25	25
Total Service Area - Part	1	1	1	1	1	1
Health						
Public Health						
Full	282	263	263	276	256	262
Part	25	21	24	24		23
Behavioral Health						
Full	9	16	16	17	17	17
Part	0	1	1	1	1	1
Total Service Area - Full	291	279	279	293	273	279
Total Service Area - Part	25	22	25	25		24
Social Services						
Health and Human Services						
Full	5	5	5	5	5	5
Part	0	0	0	0		0
Social Services	_	_	_	_	_	_
Full	516	517	550	569	560	560
Part	0	0	0	2		0
Total Service Area - Full	521	522	555	574		565
Total Service Area - Part	0	0	0	2		0

	FY22-23	FY 23	3-24		FY 24-25	
	Actual	Budget	Estimate	Request	Recommend	Adopted
<u>Education</u>						
N.C. Cooperative Extension Service						
Full	17	17	17	18	17	18
Part	2	3	3	2	3	2
Total Service Area - Full	17	17	17	18	17	18
Total Service Area - Part	2	3	3	2	3	2
Culture & Recreation						
Library						
Full	94	94	94	94	94	94
Part	46	46	46	46	46	46
Parks & Recreation						
Full	66	66	66	66	66	66
Part	119	121	126	126	126	126
Total Service Area - Full	160	160	160	160	160	160
Total Service Area - Part	165	167	172	172	172	172
Community & Economic Development						
Community and Economic Development						
Full	8	8	10	10	10	10
Part	1	1	1	1	1	1
Smith Reynolds Airport						
Full	10	10	10	10	10	10
Part	0	0	0	0	0	0
Total Service Area - Full	18	18	20	20	20	20
Total Service Area - Part	1	1	1	1	1	1
Administration & Support						
Budget & Management						
Full	7	7	6	6	6	6
Part	0	0	0	0	0	0
Management Information Services						
Full	35	35	37	37	37	37
Part	0	0	0	0	0	0
Finance						
Full	20	20	21	21	21	21
Part	0	0	0	0	0	0
General Services						
Full	117	117	117	117	117	117
Part	1	1	1	1	1	1
Human Resources						
Full	13	16	16	16	16	16
Part	5	5	5	5	5	5
MapForsyth						
Full	9	9	9	9	9	9
Part	0	0	0	0	0	0
Attorney						
Full	15	15	15	15	14	14
Part	0	0	0	0	0	0

	FY22-23	FY22-23 FY 23-24			FY 24-25			
	Actual	Budget	Estimate	Request	Recommend	Adopted		
County Commissioners & Manager								
Full	7	7	9	9	9	9		
Part	2	0	0	0	0	0		
Communications								
Full	5	5	5	5	5	5		
Part	0	0	0	0	0	0		
Total Service Area - Full	228	231	235	235	234	234		
Total Service Area - Part	8	6	6	6	6	6		
General Government								
Board of Elections								
Full	10	10	10	10	10	10		
Part	28	28	18	18	18	18		
Register of Deeds								
Full	21	21	21	21	. 21	21		
Part	0	0	0	0	0	0		
Tax Administration								
Full	75	75	74	74	. 74	74		
Part	2	2	4	4	. 4	4		
Total Service Area - Full	106	106	105	105	105	105		
Total Service Area - Part	30	30	22	22	22	22		
Grand Total		_	_	_		_		
Full-Time Positions	2,256	2,268	2,293	2,388	•	2,302		
Part-Time Positions	273	267	267	267	266	269		

Departmental Changes:

Emergency Services - During Fiscal Year 2023-2024, four full-time positions were added (funded by the NC Opioid Settlement Fund). The Fiscal Year 2024-2025 Recommended Budget includes eight additional Advanced Paramedics.

Sheriff - During Fiscal Year 2023-2024, eleven full-time positions were eliminated; three were for a request for LEDC Records Temporary positions and eight were for LEDC pay adjustments. The Fiscal Year 2024-2025 Adopted Bugdet includes an additional full-time deputy position in Rural Hall for the Community Policing program. Additionally, in order to continue funding for the Juvenile Intervention and Investigation Team, ten vacant Detention Officer positions were eliminated to continue funding the nine positions that were previously funded by ARPA dollars.

Social Services - The Department of Social Services had 33 full-time positions added during Fiscal Year 2023-2024 for Medicaid Expansion. The Fiscal Year 2024-2025 Adopted Budget includes an additional 12 full-time positions to address timeliness and investigate fraud. A vacant full-time position was eliminated due to redundancy.

Public Health - The Fiscal Year 2024-2025 Adopted Budget includes a full-time Nurse Practitioner as required by the Medical Director. Additionally, five School Health nurses were approved by the Board of Commissioners in Public Health rather than through the request of the Winston-Salem/Forsyth County School System. These new positions will replace positions eliminated by WSFCS as they had been funded with ESSR dollars. Funding losses to the Baby Love Plus program and the Women, Infants, and Children program resulted in nine full-time positions not being funded.

Behavioral Health - A new Public Health Educator position was approved by the Board of Commissioners that will be funded by the North Carolina Opioid Settlement funds. This position will primarily work with youth, plan and coordinate community-wide messaging, plan social media and media campaigns, and engage with the community in prevention efforts.

NC Cooperative Extension Service - The Board of Commissioners approved the conversion of a part-time Soil and Water Conservation position to a full-time position at the request of the Soil and Water Conservation Board.

Parks - Parks reallocated several part-time positions hours in order to create an additional five part-time positions for Tanglewood Pool in Fiscal Year 2023-2024. One additional full-time and two part-time positions were added for Belews Lake in the Fiscal Year 2024-2025 Adopted Budget.

Community and Economic Development - Two additional full-time positions were added in Fiscal Year 2023-2024, funded by the City of Winston-Salem as the department will begin administering the City's housing rehabiliation program.

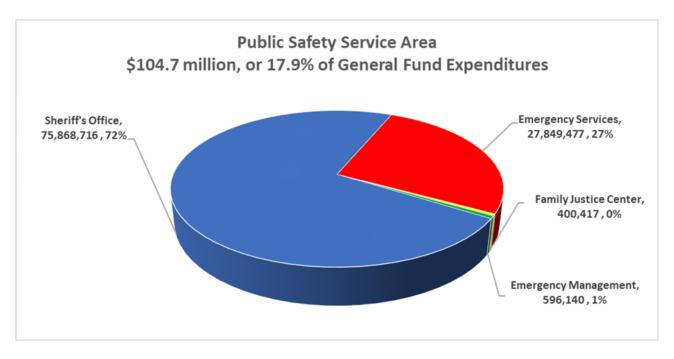
Finance - The American Rescue Plan Act Administrator shifted from Budget and Management to Finance during Fiscal Year 2023-2024.

General Services - General Services eliminated a full-time position during Fiscal Year 2023-2024 to offset the cost of a contract with NAPA for an onsite inventory control system. General Services also had a part-time position added for custodial services at the Human Services campus.

Attorney - A full-time paralegal position that has been vacant for several years was eliminated in the Fiscal Year 2024-2025 Adopted Budget. The Attorney had requested the position be reclassed to a Senior Assistant County Attorney, but this was not approved.

Elections - Ten part-time positions were eliminated to create the custodial position in General Services.

Tax - A full-time position was converted to two part-time positions during Fiscal Year 2023-2024.



Operating Goals & Objectives:

Create a community that s safe, healthy, convenient and pleasant. This will be accomplished by:

- a. Meeting the law enforcement needs of the unincorporated areas of the County, as well as several municipalities through the Sheriff's Office which patrols, investigates crime, executes court orders, serves papers and eviction notices, and collects judgments.
- b. Providing School Resource Officers in middle and high schools throughout the County.
- c. Meeting space needs for detention facilities for the adult populations of the County.
- d. Providing adequate security services for the State-administered Court system.
- e. Providing responsive and professional fire protection to unincorporated areas of the County.
- f. Providing assistance related to animal services through picking up strays, unwanted, sick or injured animals, and dangerous and aggressive animals.
- g. Enforcing state and local laws concerning animals and investigating animal bites and reports of animal cruelty.
- h. Providing special financial support to endeavors of the State-administered District Attorney's office.
- i. Maintaining responsive and professional emergency ambulance services throughout all areas of the County, both incorporated and unincorporated.
- j. Aiding the community before, during, and after disasters both natural and man-made.

EMERGENCY MANAGEMENT

Department Mission: The mission of the Winston-Salem/Forsyth County Office of Emergency Management is to aid the community before, during, and after unusual events and major disasters through educational services, open communications, and cooperative efforts.

Program Descriptions:

Emergency Management - Coordinates the preparation of City/County agencies and other community resources for response to and recovery from disasters and unusual events on a 24-hour basis. It also manages the Forsyth County Homeland Security/Preparedness Task Force that consists of more than 20 local emergency response agencies and coordinates the implementation and maintenance of the

National Incident Management System (NIMS) for municipal and county emergency response and recovery.

HAZMAT - Provides hazardous material support services in Forsyth County. Conducts pre-incident surveys of businesses with hazardous materials and provides training to outside agencies and emergency responders.

Emergency Management is a joint City/County agency administered by the City of Winston-Salem. For more information, please visit:

http://www.cityofws.org/departments/emergencymanagement

PROGRAM SUMMARY

	FY 22-23	FY 23-24				
	Actual	Original	Estimate	Request	Recommend	Adopted
Emergency Management	460,590	500,730	500,730	531,140	531,140	596,140
Total County Share	460,590	500,730	500,730	531,140	531,140	596,140

	FY 22-23	FY 23-24			FY 24-25		
	Actual	Original	Estimate	Request	Recommend	Adopted	
EXPENDITURES							
Payments T/O Agencies	460,590	500,730	500,730	531,140	531,140	596,140	
	Ci	ounty portion p	oaid to City of V	Vinston-Salem	n for administeri	ng program.	
TOTAL EXPENDITURES	460,590	500,730	500,730	531,140	<u>531,140</u>	<u>596,140</u>	
TOTAL REVENUES						65,000	



Department Mission: The mission of the Forsyth County Emergency Services Department is to: 1) coordinate, supervise, and manage the fire & rescue protection program in Forsyth County; 2) manage the operation of the 9-1-1 Communications Center; 3) provide support & training to the volunteer fire and rescue departments; 4) provide required fire protection to Smith Reynolds Airport; and 5) provide emergency medical and ambulance services as well as field level EMT Paramedic care, within Forsyth County in an effective, timely, and efficient manner.

Goals:

- Provide effective EMS, Fire and 911 Communication services to the residents and visitors of Forsyth County.
- Recruit, retain and develop a high-quality workforce.

Program Descriptions:

Fire Operations - conducts inspections to ensure fire code compliance, plans review for new construction, investigates fires to determine origin and cause, supports county fire fighting operations, and provides fire protection for Smith Reynolds Airport.

EMS Operations - provides medical care transportation at the "Basic" and "Advanced Life Support" Paramedic levels, organizes training for County and City personnel who respond to medical emergencies, processes billing and enforces collections of ambulance bills.

911 Communications - receives calls via 9-1-1 and dispatches emergency agencies to fire, EMS, and rescue incidents. Provides technical support and maintains the 9-1-1 database and CAD/AVL systems for Emergency Services.

Current Initiatives:

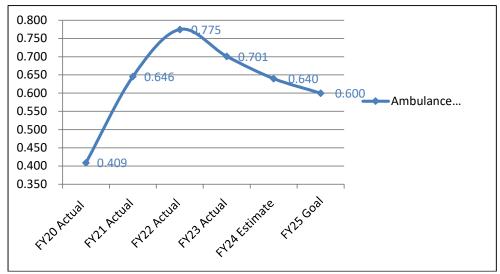
 Respect, develop and maintain our existing staff levels. Analyze appropriate staffing levels

- in all divisions within Emergency Services to address system wide demand.
- Develop employee incentives for achievements/certifications.
- Incentivize education and certification process. Also, provide additional professional/leadership development and succession plans for officers at all levels.
- Coordinate and provide training activities to the emergency services division along with expanding training opportunities across departmental and career/volunteer lines for the county fire departments.
- Ensure all mandated certifications are maintained/recertified for ES employees. This includes remaining compliant with federal/state/local safety and training requirements.
- Improve recruitment and retention of volunteers countywide and develop strategies to assist the administration of volunteer departments.
- Provide supplemental fire suppression services to the county fire departments and to Smith Reynolds Airport.
- Reduce the occurrence and/or minimize the impact of fire through code enforcement and develop strategies to increase quality control for the code inspection process.
- Review all building plans submitted for code compliance prior to construction within two weeks or less.
- Investigate origin and cause of fires occurring within the county fire department districts.
 When a fire is determined as an arson case, clear these cases with an arrest better than the national average.

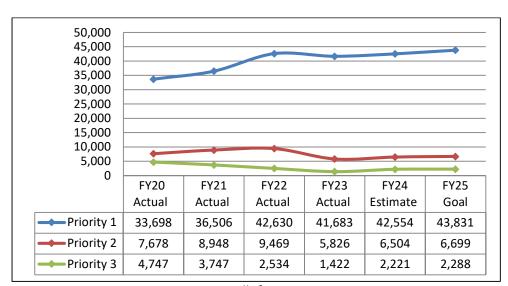
Budget Highlights: The FY25 Adopted Budget for Emergency Services reflects an increase of 2.64% or \$702,062. Personal Services accounts for about 66% of the total increase, and the total Operating Budget account for about 29% of the total increase. Payments to Other Agencies and Capital Outlay also have small increases. There is an overall 6.22% or \$736,529 decrease in net County dollars.

The Board of Commissioners approved one partial Alternative Service Request for eight (8) Advanced EMTs with Equipment for \$971,430. This approval accounts for over 100% of the total expenditure increase. Revenue for Emergency Services is increasing by \$1,438,591 or 9.76%, coming mostly from an increase in Emergency Medical Services fees.

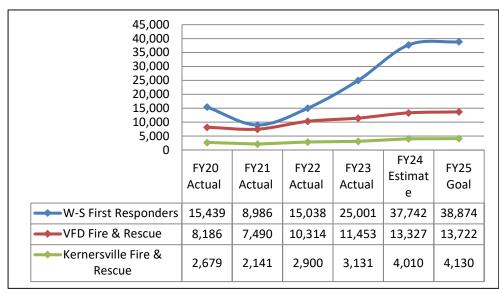
Performance Measures:



Ambulance Unit Hour Utilization (UHU)



EMS Calls for Service



Fire & Rescue Dispatches

PROGRAM SUMMARY	FY 22-23	FY 23	3-24		FY 24-25	
	Actual	Original	Estimate	Request	Recommend	Adopted
Emergency Services Admin.	1,058,768	1,001,412	931,424	1,061,698	1,056,033	1,056,033
Fire Operations	3,721,679	3,707,690	4,188,724	5,576,005	3,854,150	3,854,150
9-1-1 Communications	2,300,700	2,978,077	2,160,626	3,005,346	3,001,026	3,001,026
EMS Operations	14,550,204	18,515,055	15,558,539	21,064,804	18,966,037	18,966,037
Interagency Communications	956,659	524,577	532,769	560,181	554,481	554,481
Medical Examiner	367,750	390,700	471,100	417,750	417,750	417,750
Total	22,955,760	<u>27,117,511</u>	23,843,182	31,685,784	27,849,477	27,849,477
	FY 22-23	FY 23	3-24		FY 24-25	
	Actual	Original	Estimate	Request	Recommend	Adopted
<u>EXPENDITURES</u>						
Personal Services						
Salaries & Wages	13,294,132	15,964,306	13,879,337	17,279,352	16,429,106	16,429,106
Other Employee Benefits	12,812	312	312	312	312	312
Employee Benefits	5,524,594	6,607,225	5,721,201	7,057,064	6,616,557	6,616,557
Total Personal Services	18,831,538	22,571,843	19,600,850	24,336,728	23,045,975	23,045,975
Operating Expenditures						
Professional Fees	468,800	558,603	656,153	578,458	574,153	574,153
	•	dical Director con	•	•	•	
Maintenance Service	596,444	161,500	150,663	152,600	151,600	151,600
CAD Sy.	stem maintenan	ice, maintenance	on communica	tions, stretchers,	AVL equipment	t, gas detectors
Rent	72,698	75,345	75,345	77,275	77,275	77,275
		Oxygen tank	rental, Dixie Cla	ıssic Fair booth ı	rental, ePro Sch	eduling System
Utility Services	115,372	114,895	125,745	123,853	123,853	123,853
				Wate	er/sewer service	at all locations
Other Purchased Services	1,147,311	1,483,550	1,314,677	1,593,428	1,589,728	1,589,728
				emiums, EMS bil	_	
Travel	56,769	96,605	78,744	136,544	93,105	93,105
		_	ation and trainir		=	
Materials and Supplies	1,044,715	1,259,794	1,034,692	1,486,053	1,359,703	1,359,703
				nt, uniforms, jan		
Other Operating Costs	160,959	24,800	17,521	27,160	24,860	24,860
Total Operating Expenditures	3,663,068	3,775,092	3,453,540	4,175,371	general & admir 3,994,277	3,994,277
rotal operating Expenditures	3,000,000	3,773,032	3,133,310	1,270,072	0,55 .,=77	0,55 1,277
Capital Outlay	194,270	501,617	519,833	2,025,400	528,900	528,900
Payments T/O Agencies	238,964	241,040	241,040	252,125	252,125	252,125
				Standby fo	unds to voluntee	er departments
Contingency and Reserves	-	-	-	867,960	-	-
Operating Transfers Out	27,919	27,919	27,919	28,200	28,200	28,200
Speracing managers out	27,313	21,313	21,313	20,200	20,200	20,200
TOTAL EXPENDITURES	22,955,759	<u>27,117,511</u>	23,843,182	31,685,784	27,849,477	27,849,477
<u>REVENUES</u>	11,412,078	<u> 15,119,364</u>	14,790,164	16,583,575	16,583,575	<u> 16,583,575</u>
7 1.1 0 1.0		<u> </u>	,130,104			<u> </u>
POSITIONS (FT/PT)	267/16	278/15	282/15	308/15	290/15	290/15

	FY 22-23	FY 23-24		FY 24-25				
	Actual	Original	Estimate	Request	Recommend	Adopted		
EXPENDITURES - Administration	<u>on</u>							
Personal Services	_							
Salaries & Wages	391,667	432,341	372,198	441,683	441,683	441,683		
Other Employee Benefits	555	-	-	-	-	-		
Employee Benefits	147,365	136,431	132,022	154,315	154,315	154,315		
Total Personal Services	539,587	568,772	504,220	595,998	595,998	595,998		
Operating Expenditures								
Professional Fees	-	3,000	1,000	3,000	3,000	3,000		
Random employee drug screens; pre-employment exams; psychological exam								
Maintenance Service	9,675	17,500	16,000	5,500	5,500	5,500		
Rent	3	-	-	-	-	-		
Utility Services	85,013	75 <i>,</i> 895	81,145	83,110	83,110	83,110		
	Water/sewer service at EMS for							
Other Purchased Services	235,467	279,770	282,770	314,950	311,950	311,950		
Insurance p	remiums, commu	nication, contro	ictual services; p	agers, iSP line	s at outlying EM:	S stations, etc.		
Training & Conference	8,509	13,000	8,500	15,665	13,000	13,000		
Materials and Supplies	27,849	38,075	32,859	38,075	38,075	38,075		
Other Operating Costs	152,665	5,400	4,930	5,400	5,400	5,400		
Total Operating Expenditures	519,181	432,640	427,204	465,700	460,035	460,035		
Capital Outlay	-	-	-	-	-	-		
Total Expenditures	1,058,768	1,001,412	931,424	1,061,698	1,056,033	1,056,033		
REVENUES	<u>151,786</u>	227,500	211,000	227,500	227,500	227,500		
POSITIONS (FT/PT)	5/0	5/0	5/0	5/0	5/0	5/0		

	FY 22-23	FY 23-24		FY 24-25							
	Actual	Original	Estimate	Request	Recommend	Adopted					
EXPENDITURES - Fire Protection (includes Suppression, Prevention, and Volunteer Fire Support)											
Personal Services					<u> </u>						
Salaries & Wages	2,270,417	2,209,215	2,535,475	2,661,568	2,321,342	2,321,342					
Other employee benefits	3,000	-	-	-	-	-					
Employee Benefits	1,013,982	1,009,813	1,184,637	1,227,967	1,035,508	1,035,508					
Total Personal Services	3,287,399	3,219,028	3,720,112	3,889,535	3,356,850	3,356,850					
Outpution Francisky											
Operating Expenditures Professional Fees	12.050	22 500	19.650	26 905	22 500	22 500					
Professional Fees	12,050 22,500 18,650 26,805 22,500 22,500 Annual comprehensive medical exams for suppression & prevention employees										
Maintenance Service	29,463	43,500	41,663	44,600	44,600	44,600					
Manitenance Service	23,403	•	•	•	as detectors, oth	· ·					
Other Purchased Services	69,339	74,750	73,602	75,850	75,850	75,850					
other rarenasea services	Insurance premiums for Fire-related employees										
Training & Conference	9,475	14,000	16,744	43,464	15,500	15,500					
Fire Inspector & suppression employee re-certifications and continuing education requirements											
Materials and Supplies	110,601	142,650	129,991	232,200	148,850	148,850					
	General supplies and operating supplies										
Other Operating Costs	4,083	8,500	5,200	10,550	8,500	8,500					
Total Operating Exps.	235,011	305,900	285,850	433,469	315,800	315,800					
Payments T/O Agencies	126,000	126,000	126,000	126,000	126,000	126,000					
,		,	,		•	unds for VFDs					
Capital Outlay	73,269	56,762	56,762	1,127,000	55,500	55,500					
TOTAL EXPENDITURES	<u>3,721,679</u>	<u>3,707,690</u>	<u>4,188,724</u>	<u>5,576,005</u>	<u>3,854,150</u>	3,854,150					
REVENUES	583.655	1.102.980	<u>1,145,366</u>	1,110,038	1.110.038	1.110.038					
POSITIONS (FT/PT)	39/0	39/0	39/0	46/0	39/0	39/0					

	FY 22-23	FY 23-24			FY 24-25	
	Actual	Original	Estimate	Request	Recommend	Adopted
EMS Standby						
Beeson's Crossroads Vol Fire	5,654	5,654	5,654	5,654	5,654	5,654
Belew's Creek Vol Fire	6,320	6,320	6,320	6,320	6,320	6,320
Clemmons Vol Fire/Rescue	12,486	12,486	12,486	12,486	12,486	12,486
Griffith Vol Fire	5,272	5,272	5,272	5,272	5,272	5,272
Gumtree Vol Fire/Rescue	4,116	4,116	4,116	4,116	4,116	4,116
Horneytown Vol Fire/Rescue	5,814	5,814	5,814	5,814	5,814	5,814
King Vol Fire	4,539	4,539	4,539	4,539	4,539	4,539
Lewisville Vol Fire/Rescue	8,863	8,863	8,863	8,863	8,863	8,863
Mineral Springs Vol Fire	5,974	5,974	5,974	5,974	5,974	5,974
Walkertown Vol Fire/Rescue	11,278	11,278	11,278	11,278	11,278	11,278
Old Richmond Vol Fire/Rescue	7,377	7,377	7,377	7,377	7,377	7,377
Piney Grove Vol Fire/Rescue	6,294	6,294	6,294	6,294	6,294	6,294
Salem Chapel Vol Fire	4,673	4,673	4,673	4,673	4,673	4,673
Rural Hall Vol Fire/Rescue	8,734	8,734	8,734	8,734	8,734	8,734
Union Cross Vol Fire	4,952	4,952	4,952	4,952	4,952	4,952
Vienna Vol Fire	6,969	6,969	6,969	6,969	6,969	6,969
TOTAL EXPENDITURES	<u> 109,315</u>	<u>109,315</u>	<u>109,315</u>	<u>109,315</u>	<u> 109,315</u>	109,315

	FV 22 22	EV 22	. 24	FV 24 2F			
	FY 22-23	FY 23	3-24		FY 24-25		
	Actual	Original	Estimate	Request	Recommend	Adopted	
Fire Protection Standby							
Beeson's Crossroads Vol Fire	7,000	7,000	7,000	7,000	7,000	7,000	
Belew's Creek Vol Fire	7,000	7,000	7,000	7,000	7,000	7,000	
Clemmons Vol Fire/Rescue	10,500	10,500	10,500	10,500	10,500	10,500	
Griffith Vol Fire	7,000	7,000	7,000	7,000	7,000	7,000	
Gumtree Vol Fire/Rescue	3,500	3,500	3,500	3,500	3,500	3,500	
Horneytown Vol Fire/Rescue	7,000	7,000	7,000	7,000	7,000	7,000	
King Vol Fire	3,500	3,500	3,500	3,500	3,500	3,500	
Lewisville Vol Fire/Rescue	10,500	10,500	10,500	10,500	10,500	10,500	
Mineral Springs Vol Fire	7,000	7,000	7,000	7,000	7,000	7,000	
Walkertown Vol Fire/Rescue	14,000	14,000	14,000	14,000	14,000	14,000	
Old Richmond Vol Fire/Rescue	7,000	7,000	7,000	7,000	7,000	7,000	
Piney Grove Vol Fire/Rescue	10,500	10,500	10,500	10,500	10,500	10,500	
Salem Chapel Vol Fire	7,000	7,000	7,000	7,000	7,000	7,000	
Rural Hall Vol Fire/Rescue	7,000	7,000	7,000	7,000	7,000	7,000	
Union Cross Vol Fire	7,000	7,000	7,000	7,000	7,000	7,000	
Vienna Vol Fire/Rescue	10,500	10,500	10,500	10,500	10,500	10,500	
TOTAL EXPENDITURES	<u> 126,000</u>	126,000	126,000	126,000	126,000	126,000	

	FY 22-23	FY 23	-24		FY 24-25			
	Actual	Original	Estimate	Request	Recommend	Adopted		
EXPENDITURES - 911	•					_		
Personal Services								
Salaries & Wages	1,460,535	1,866,662	1,337,383	1,900,351	1,900,351	1,900,351		
Other employee benefits	1,250	-	-	-	-	-		
Employee Benefits	613,293	841,390	545,454	788,965	788,965	788,965		
Total Personal Services	2,075,078	2,708,052	1,882,837	2,689,316	2,689,316	2,689,316		
Operating Expenditures								
Purchased Services	197,770	212,200	230,183	246,000	246,000	246,000		
	Maintenance service, rent, utility services, communications, operating services, etc.							
Training & Conference	5,520	12,000	7,500	16,320	12,000	12,000		
	Certified inst	ructor training f	or telecommuni	cators, re-certij	fication of teleco	mmunications		
Materials and Supplies	15,449	31,600	28,381	28,400	28,400	28,400		
				Suppl	ies, small equipr	nent, uniforms		
Other Operating Costs	3,234	8,500	6,000	8,500	8,500	8,500		
					general & admii	nistrative costs		
Total Operating Exps.	221,973	264,300	272,064	299,220	294,900	294,900		
Payments to Other Agencies	3,649	5,725	5,725	16,810	16,810	16,810		
Capital Outlay	-	-	-	-	-	-		
TOTAL EXPENDITURES	<u>2,300,700</u>	<u>2,978,077</u>	<u>2,160,626</u>	<u>3,005,346</u>	<u>3,001,026</u>	<u>3,001,026</u>		
REVENUES	407,783	323,899	<u>532,061</u>	277,734	277,734	277,734		
POSITIONS (FT/PT)	36/5	36/5	36/5	36/5	36/5	36/5		

	FY 22-23	FY 23	3-24		FY 24-25		
	Actual	Original	Estimate	Request	Recommend	Adopted	
EXPENDITURES - EMS (include	s Operations.	Billing, Logist	ics. Training. (Ouality Mana	gement. MIHP)	_	
Personal Services	,		,		<u>, , , , , , , , , , , , , , , , , , , </u>		
Salaries & Wages	9,012,010	11,307,244	9,487,847	12,118,110	11,608,090	11,608,090	
Other employee benefits	7,500	-	-	-	· · · · -	-	
Employee Benefits	3,690,320	4,562,034	3,799,005	4,824,806	4,576,758	4,576,758	
Total Personal Services	12,709,830	15,869,278	13,286,852	16,942,916	16,184,848	16,184,848	
Operating Expenditures							
Professional & Technical Fees	89,000	142,403	165,403	130,903	130,903	130,903	
					Medical fees an	d drug screens	
Purchased Services	617,496	874,030	688,622	900,428	900,428	900,428	
	Maintenance on communication equipment, Life Paks, cots, stretchers, AVL equipment						
Training & Conference	30,605	53,805	41,600	56,295	48,805	48,805	
	Certification	s and re-certific	ation of Param	nedics and EMT	s, quality improv	ement training	
Materials and Supplies	872,334	1,019,269	820,761	1,156,178	1,116,178	1,116,178	
	Stair s	tretchers, long s	pine boards, u	niforms, office s	supplies, stretche	r replacements	
Other Operating Costs	622	2,100	1,131	2,410	2,160	2,160	
					Memb	erships & dues	
Total Operating Exps.	1,610,057	2,091,607	1,717,517	2,246,214	2,198,474	2,198,474	
Capital Outlay	121,001	444,855	444,855	898,400	473,400	473,400	
Payments T/O Agencies	109,315	109,315	109,315	109,315	109,315	109,315	
Contingency and Reserves	-	-	-	867,960	-	-	
TOTAL EXPENDITURES	<u>14,550,203</u>	<u>18,515,055</u>	<u>15,558,539</u>	21,064,804	<u>18,966,037</u>	18,966,037	
REVENUES	<u>9,848,928</u>	13,090,350	<u>12,577,000</u>	14,568,048	<u>14,568,048</u>	14,568,048	
POSITIONS (FT/PT)	185/10	196/10	200/10	219/10	208/10	208/10	

	FY 22-23	FY 23-	-24		FY 24-25	
	Actual	Original	Estimate	Request	Recommend	Adopted
EXPENDITURES - Interagency Co	mmunications	·				
Personal Services		-				
Salaries & Wages	159,503	148,844	146,434	157,640	157,640	157,640
Other Employee Benefits	507	312	312	312	312	312
Employee Benefits	59,634	57,557	60,083	61,011	61,011	61,011
Total Personal Services	219,644	206,713	206,829	218,963	218,963	218,963
Operating Expenditures						
Maintenance Service	557,306	100,500	93,000	102,500	101,500	101,500
Rent	72,695	75,345	75,345	77,275	77,275	77,275
Utility Services	30,359	39,000	44,600	40,743	40,743	40,743
Other Purchased Services	27,239	42,800	39,500	56,200	55,500	55,500
T :: 0.0 f	2.660		•		ication, contrac	
Training & Conference	2,660	3,800	4,400	4,800	3,800	3,800
Materials and Supplies	18,482	28,200	22,700	31,200	28,200	28,200
Other Operating Costs	355	300	260	300	300	300
Total Operating Expenditures	709,096	289,945	279,805	313,018	307,318	307,318
Capital Outlay	-	-	18,216	-	-	-
Operating Transfers Out	27,919	27,919	27,919	28,200	28,200	28,200
Total Expenditures	956,659	524,577	532,769	560,181	<u>554,481</u>	554,481
<u>REVENUES</u>	419,927	<u> 374,635</u>	323,937	400,255	400,255	400,255
POSITIONS (FT/PT)	2/1	2/1	2/1	2/1	2/1	2/1
	FY 22-23	FY 2	3-24		FY 24-25	
	Actual	Original	Estimate	Request	Recommend	Adopted
EXPENDITURES - Medical Exar						_
Professional Fees	367,750	390,700	471,100	417,750	417,750	417,750
TOTAL EXPENDITURES	367,750	390,700	471,100	417,750	417,750	417,750



SHERIFF'S OFFICE

Department Mission: To ensure the security of life and property, prevent crime and disorder, and enforce the laws of North Carolina and the United States.

Goals:

- Meet the citizens' expectations of living in a safe and secure community by serving as the primary Law Enforcement Agency in the unincorporated areas of Forsyth County as well as those municipalities that do not provide Law Enforcement Services.
- Promote a safe, healthy, diverse, and highly trained workforce.
- Enhance the image of and confidence in the Forsyth County Sheriff's Office to become a local and state leader of effective public safety services.
- Provide a safer community by securing individuals deemed to be a threat to public safety by a Court.
- Ensure individuals in custody, as well as staff, are safe at all times.
- Comply with State and Federal requirements pertaining to the management and operations of the Law Enforcement Detention Center.
- Develop and maintain user capability that provides quality assurance, awareness of existing or new processes and technologies, and identification of opportunities for efficiencies.

Program Descriptions:

Administrative Support/Support Services Bureau – includes special teams such as SWAT, tactical/high risk apprehension team, highway interdiction team and representation on Federal task forces such as the FBI, ATF, Homeland Security, U.S. Marshalls and DEA. Also includes narcotics, professional standards, internal affairs, training, human resources and public affairs. Support Services executes court orders, serves papers and eviction notices, and collects judgments countywide. Also includes agency leadership, permitting, 911 communications, information technology, fiscal management (financial and purchasing) and facilities maintenance.

Enforcement Bureau - provides patrol, investigation and real-time intelligence services to all of Forsyth County except Winston-Salem and Kernersville. The program also includes school resource officers for all of Forsyth County except Kernersville, court security at the Forsyth County Hall of Justice, animal services, sex offender registry, community outreach and victim services.

Detention Operations - maintains the jail, provides detention officers, and provides medical and food services

for County inmates. The program also provides transportation of inmates and the mentally challenged to various facilities.

Governor's Highway Safety Program - grant that supports a multi-jurisdiction DWI task force in Forsyth County.

DEA Forfeiture Purchasing - accounts for the spending of illegal drug seizure funds. Expenditures typically include equipment, training and other activities that enhance and support law enforcement in the community.

Current Initiatives:

Administrative Support/Support Services Bureau

- Obtain and maintain full staffing through enhanced recruitment efforts, competitive compensation, with concentration on detention.
- Minority recruitment initiatives to mirror EEOP and Sworn Officer Recruitment Plan.
- Build bridges with community through community outreach and enhanced agency branding.
- Assume the building security of the new Courthouse.
- Improve employee safety and wellness.
- Administer the requirements of Concealed-Carry Permitting and employment background checks as required by State Law.

Enforcement Bureau

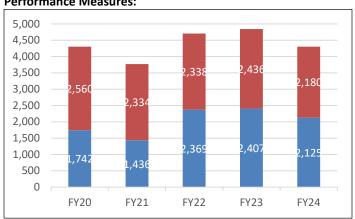
- Invest in People & Technology to increase emergency response capabilities and to provide for a safe and secure community.
- While coordinating with State, Federal, and other local law enforcement agencies, provide School Resource Officers to the Winston-Salem/Forsyth County School System.
- Expand intelligence capabilities and task forces and increase emergency response capabilities.
- Suppress juvenile violence in the County (linked with SRO and JIIT program)
- Educate the public to be responsible pet owners by connecting citizens with welfare groups for assistance and increasing awareness of laws and ordinances related to animals.

Detention Operations

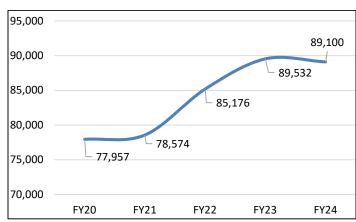
- Reduce inmate population at the Law Enforcement Detention Center.
- Maintain a safe and secure detention facility for staff, inmates, and guests.
- Improve conditions for individuals detained at the Detention Center.

SHERIFF'S OFFICE

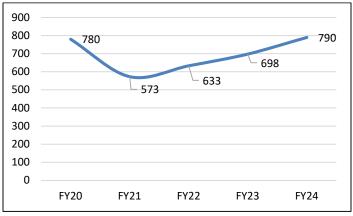
Performance Measures:



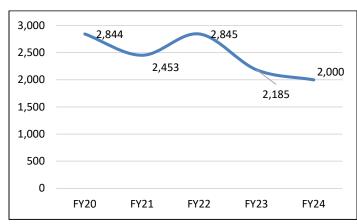
Crimes Against Property (blue)/Crimes Against Persons (red)



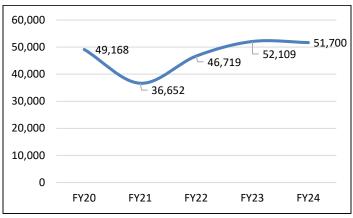
Patrol - Field Service Calls for Service



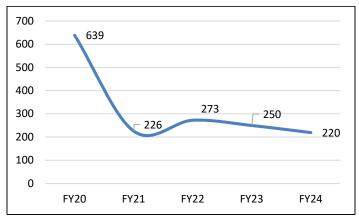
Detention - Average Daily Inmate Population



Patrol - Triple Zeros (No deputy available)



Judicial - # of Legal Processes Served



Animal Services - Citations Issued

Budget Highlights: The FY25 Sheriff's Office Adopted budget is a net County Dollar amount of \$63,944,659. This represents an increase of \$4,992,386 or 8.5% over CYO. The main driver of the increase is Salaries and Benefits that total \$5,059,518 over CYO, or an increase of 9.6%. Additional drivers include an 11.6% combined increase for the Naphcare Jail Medical contract and the FMRT psychological evaluation contract and a 9.2% increase for the Aramark Food Service contract. The Sheriff's Office Requested budget included six Alternate Service Level (ASL) requests totaling \$3,994,400. The requests included a total of 35 additional county positions for Court Security, BLET/DOCC Training, and the continuation of the Juvenile Intervention and Investigative Team (JIIT) that is currently funded by ARPA funds. The FY25 Adopted Budget includes the addition of one full-time deputy for Rural Hall Community Policing and a reduction of ten vacant Detention Officer I positions to fund the nine employees of the JIIT program in Patrol. Four part-time positions were also added to the FY25 Adopted Budget for an approved grant from Duke University to study Drone-delivered AED devices.

SHERIFF'S OFFICE

DDOCDANA CLIMANADV		EV22	24		EV24.2E	
PROGRAM SUMMARY	FY22-23 Actual	FY23-	24 Estimate	Doguest	FY24-25 Recommend	Adontod
Admin/Support Bureau	13,249,032	Original 14,163,220	14,702,913	Request 19,883,883	15,203,319	Adopted 15,203,319
Law Enforcement	20,790,505	20,194,576	22,687,070	24,581,782	22,256,767	23,429,928
Animal Services	2,499,683	1,452,135	1,722,737	1,661,116	1,625,690	1,625,690
Detention	29,575,979	33,713,066	31,440,776	39,736,679	36,034,654	35,306,703
Governor's Highway Safety	139,844	169,357		174,697	172,583	
DEA Forfeiture Purchasing	190,371	398,174	241,215 398,014	•	172,363	172,583
JAG Grants	190,371	36,949	390,014	140,111	-	-
NC Public Safety Grants	-	30,343	-	388,884	130,493	130,493
Total	66,445,414	70,127,477		86.567.152	75,423,506	75.868.716
1000						
	FY22-23	FY23-			FY24-25	
EXPENDITURES Property Commission	Actual	Original	Estimate	Request	Recommend	Adopted
Personal Services						
Salaries & Wages	32,477,609	35,138,464	34,283,368	41,007,375	38,419,298	38,644,141
Employee Benefits	15,572,229	17,459,472	16,173,844	20,193,231	18,515,199	18,704,546
Total Personal Services	48,049,838	52,597,936	50,457,212	61,200,606	56,934,497	57,348,687
Operating Expenditures						
Professional Fees	7,007,553	7,727,903	8,016,524	8,821,470	8,790,468	8,790,468
Maintenance Service	235,652	299,308	262,996	285,330	274,907	274,907
	FCSO Comm. Cen	nter & fingerprint	equip maintena	nce, solid wast	e services, linen/lo	aundry services
Rent	7,612	13,950	29,039	16,250	16,250	16,250
		Space Rental f	^f or Joint City-Coເ	unty 911 Challei	nge and Dixie Class	sic Fairgrounds
Utility Services	880,128	913,290	895,024	939,644	939,644	939,644
	-				ative Building & De	
Communications	206,588	268,292	284,008	292,780	285,196	285,596
					Telephone and	Teleprocessing
Operating Services	5,927,853	3,790,738	6,233,700	7,571,118	4,043,862	4,043,862
	Food Service	e, inmate housing	g, on-line service	es, softward lice	ensing, other contr	actual services
Insurance Premiums	454,783	575,630	503,491	532,180	575,630	575,630
Training & Conference	231,956	226,570	343,308	508,834	238,672	239,172
		Specialt	y training, certif	fications, state i	mandated training	ı, BLET training
General Supplies	1,230,905	1,750,605	1,947,178	2,155,859	1,641,253	1,650,583
	Ballistic vests, spec	cialty equipment,	weapons, unifo	orms, computer	replacements, sm	all equipment
Oil & Gas	-	8,100	7,938	8,750	8,750	8,750
Operating Supplies	656,893	684,825	875,255	845,503	746,399	746,399
operating cappines	000,000	ŕ		•	nmate bedding, m	•
Other General & Administrative	2 79,049	83,026	97,881	78,694	76,868	76,868
other deneral & Administrative	73,043	03,020	37,001	•	rmant pay, memb	
Claims	713,042	3,200	3,142	3,200	- -	-
Support & Assistance	404	650	889	650	650	650
			333		ommunity Court bi	
Total Operating Exps.	17,632,418	16,346,087	19,500,373	22,060,262	17,638,549	17,648,779
Capital Outlay	248,824	488,704	559,050	2,277,602	112,800	112,800
	·	,	•			
Payments T/O Agencies	514,335	678,760	676,090	852,771	737,660	737,660
Pudget Decembe	rayments to		орену/ ечаепс	_	and arrestee proc	_
Budget Reserve TOTAL EXPENDITURES	- <u>66,445,415</u>	15,990 70,127,477	- 	<i>175,910</i> 86 567 151	- 75,423,506	20,790 75,868,716
		_		86,567,151		
REVENUES	<u>10,194,049</u>	11,171,828	11,445,514	<u>11,968,595</u>	11,850,942	11,924,057
POSITIONS (FT/PT)	601/25	612/20	595/20	630/20	595/20	586/24

81



FAMILY JUSTICE CENTER

Mission: The Bridges to Hope Family justice Center brings organizations together in one space to provide services at no cost to individuals and families experiencing domestic violence, sexual assault, child maltreatment, elder abuse, and human trafficking.

Purpose:

- to decrease the number of visits to organizations in multiple locations for individuals and families experiencing crisis and trauma; and
- to provide navigation of multiple resources for safety and support, both onsite and offsite; and
- to Increase partner collaboration and decrease barriers between systems working on behalf of families.

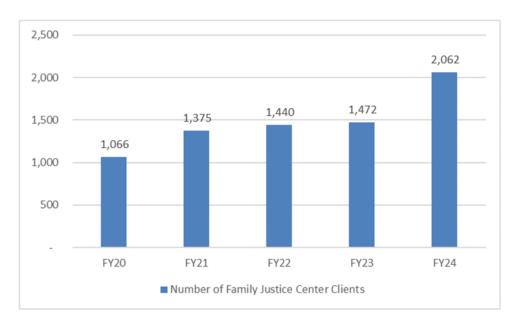
Family Justice Center Model: The family justice center model is identified as a best practice in the field of domestic violence intervention and prevention services by the US Department of Justice, developed by Alliance for Hope International, both in the United States and abroad.

Types of Services/Assistance Offered: Law enforcement, criminal and civil proceedings, Victim support, advocacy, safety planning, Legal consultation and support, Electronic filing of applications for Domestic Violence Protective Orders, Counseling for adults and children

Additional referrals will be provided for: financial education, parenting support, screening for public benefits, housing, vocational skills, training and education.

Partners: (inclusive of, but not limited to) Children's Law Center of Central North Carolina, City of Winston-Salem, Family Services, Inc., Financial Pathways of the Piedmont, Forsyth County Clerk of Court, Forsyth County District Attorney's Office, Forsyth County Government, Forsyth County Magistrate's Office, Forsyth County Department of Social Services, Forsyth County Sheriff's Office, Kernersville Police Department, Legal Aid of North Carolina, North Carolina Department of Public Safety-Adult Correction, Survivors, Winston-Salem Police Department, and World Relief Triad.

Key Performance Measures:



Number of Family Justice Center Clients

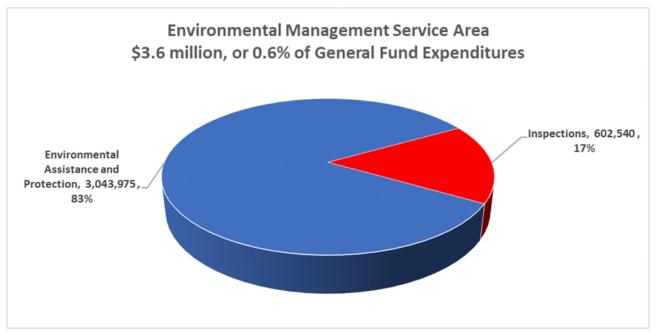
Budget Highlights: The FY25 Adopted Budget for the Bridges to Hope Family Justice Center is \$400,417. This represents a decrease of \$7,518 from the FY24 Adopted Budget. The majority of the decrease stems from a reduction in employee benefits in FY25. There is also a net decrease in operating expenditures due to a reduction in the number of staff expected to attend the Alliance for Hope Internation conference. The cost for language translation services is up slightly in FY25.

FAMILY JUSTICE CENTER

PROGRAM SUMMARY							
	FY 22-23	FY 23	-24	FY 24-25			
_	Actual	Original	Estimate	Request	Recommend	Adopted	
Family Justice Center	328,728	407,935	411,646	400,417	400,417	400,417	
Total	328,728	407,935	411,646	400,417	400,417	400,417	
	FY 22-23	FY 23	-24		FY 24-25		
	Actual	Original	Estimate	Request	Recommend	Adopted	
<u>EXPENDITURES</u>	Actual	Original	Estimate	Request	Recommend	Adopted	
Personal Services							
Salaries and Wages	200,590	258,253	258,253	258,349	258,349	258,349	
Employee Benefits	90,411	130,128	133,339	122,814	122,814	122,814	
Total Personal Services	291,001	388,381	391,592	381,163	381,163	381,163	
	ŕ	ŕ	,	,	,	,	
Operating Expenditures							
Communications	495	750	750	750	750	750	
		-				Cell Phones	
Operating Services	30,831	2,475	3,175	2,675	2,675	2,675	
					nslation Services	_	
Insurance Premiums	1,073	1,595	1,595	1,595	1,595	1,595	
Training & Conference	527	3,000	3,000	2,500	2,500	2,500	
				National	Alliance for Hope	<i>Conference</i>	
General Supplies	4,085	6,734	7,234	6,734	6,734	6,734	
						fice Supplies	
Operating Costs	716	3,000	3,000	3,000	3,000	3,000	
						es for Clients	
Other General & Administrative	-	2,000	1,300	2,000	2,000	2,000	
Total Operating Exps.	37,727	19,554	20,054	19,254	19,254	19,254	
Capital		-	-	-	-	-	
TOTAL EXPENDITURES	328,728	407,935	411,646	400,417	400,417	400,417	
REVENUES	<u>425</u>	<u></u>	<u>-</u>			<u>-</u>	
POSITIONS (FT/PT)	5/0	5/0	5/0	5/0	5/0	5/0	



ENVIRONMENTAL MANAGEMENT SERVICE AREA



Operating Goals & Objectives:

Create a community that is healthy, convenient and pleasant. This will be accomplished by:

- a. Enforcing the Zoning and Erosion Control Ordinances.
- b. Supporting strategies that will ensure clean air and water.
- c. Providing awards to local farmers for the installation of "Best Management Practices".
- d. Preserving farmland through the purchase of development rights.
- e. Enforce laws related to illegal dumping of solid waste.
- f. Support and promote recycling efforts County-wide.
- g. Monitor solid waste franchise contracts for compliance with agreements.

ENVIRONMENTAL ASSISTANCE AND PROTECTION

Department Mission: To protect public health and the environment of Forsyth County by minimizing the impacts of environmental contaminants, educating the public about pollution prevention, and promoting conservation of natural resources in the community.

Goals:

- Promptly review applications and act on air quality permits, modifications, and renewals, as required, in substantially less time than required by applicable federal, state, and local regulations.
- Monitor outdoor ambient air pollution levels in the County and exceed federal, state, and local regulatory requirements for data capture and reporting.
- Promote and protect a healthy local environment for the benefit of Forsyth County citizens and visitors by promptly and professionally investigating complaints and reported concerns.
- Assist residents and businesses in understanding, achieving, and maintaining compliance with federal, state, and local environmental regulations.
- Provide accurate information and practical guidance on best practices for minimizing environmental hazards and associated public health risks in the community.
- Collaborate with county departments, local/regional subject matter experts and other appropriate entities to facilitate development of a strategic plan to transition county facilities and operations toward increased utilization of energy from clean and renewable sources.

Program Descriptions:

Air Quality Control - operates ambient air pollution monitoring network, enforces emission standards and regulations prohibiting open burning to maintain healthy air quality, responds to complaints from citizens, assists with local transportation planning, provides compliance

assistance services to the regulated community and radon consultative services to homeowners.

Solid Waste and Other Programs - performs inspections and maintains asbestos management plans for County facilities, administers asbestos regulatory program, responds to solid waste complaints, requires clean-up of illegal dump sites, inspects private landfills, administers franchise ordinances governing solid waste and recycling collection services, and responds to complaints regarding surface waters.

Current Initiatives:

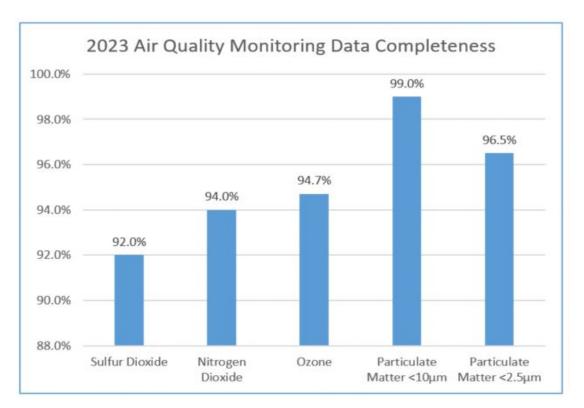
- Provide excellent customer service while minimizing the potential for negative impacts and inconvenience for regulated businesses and local industry.
- Ensure uninterrupted operation of all components of the ambient air pollution monitoring network and compliance with all related requirements including equipment maintenance and repair, data capture efficiency, required quality assurance/quality control (QA/QC) data verification procedures and required reporting of certified pollutant data.
- Provide prompt, thorough investigative assessment
 of each complaint and environmental concern
 reported by citizens, businesses, and referrals from
 other federal, state, and local agencies. Provide
 professional compliance assistance services and
 expertise at every opportunity to promote pollution
 prevention and regulatory compliance; to carry out
 equitable enforcement of environmental regulations,
 as necessary, to mitigate violations and minimize
 risks; and to collaborate with federal, state, and local
 agencies, to identify solutions to environmental
 issues and public health risks.
- Review and analyze data and information regarding energy usage and costs for county facilities and operations, including electricity and fossil fuels, to establish benchmarks, identify opportunities for improved energy management and to inform the strategic planning process for an incremental transition to increased utilization of energy from clean and renewable source

Budget Highlights: The FY 2024-2025 Adopted Budget for Environmental Assistance and Protection (EAP) includes \$3,043,975 in expenditures, reflecting a budget-to-budget increase of \$54,861 or 2.07% over the Current Year Original (CYO) budget, and revenues of \$1,023,891 which is an increase of \$28,786 or 1.84% over CYO. The result is a net County dollar impact of \$2,020,084 which reflects an increase of \$26,075 or 1.31% over the CYO Budget.

The two cost drivers are Personal Services due to annualized increases and increases in Contracted Services and Training & Conference.

ENVIRONMENTAL ASSISTANCE AND PROTECTION

Performance Measures:



2023 Permitted Facility Compliance Oversight Activities

Completed 100% of 25 scheduled permitted facility compliance inspections

Processed and evaluated 184 Air Quality Permit applications, Emission Inventories and Compliance Reports

2023 Community Hygiene Activities

Completed 206 Asbestos Demolition/Renovation inspections

Issued 100% of 112 Asbestos Demolition/Renovation permits within the required 10 days from the receipt of notification

Completed 100% of the scheduled Vapor Recovery inspections for 185 registered gasoline dispensing facilities

Completed 100% of the scheduled Perchloroethylene Dry Cleaning machine inspections for 13 registered PCE dry cleaning facilities

Conducted 100% of 93 Open Burning complaint investigations within 24 hours of receiving a complaint and issued 60 open burning violation warnings

Conducted 100% of 140 Solid Waste complaint investigations within 24 hours of receiving a complaint and issued 102 solid waste notices of violation

Conducted 108 Mobile Home Park inspections for violations of Chapter 19 and Chapter 3 of the County Code

ENVIRONMENTAL ASSISTANCE AND PROTECTION

PROGRAM SUMMARY						
	FY 22-23	FY 23-	24		FY 24-25	
_	Actual	Original	Estimate	Request	Recommend	Adopted
Air Quality Control	1,660,727	1,613,097	1,620,188	1,600,256	1,594,054	1,594,054
Triad Air Awareness	21,816	69,759	72,123	79,650	79,650	79,650
Solid Waste & Other Progs.	574,996	652,993	652,251	675,484	675,484	675,484
Administration	433,484	582,232	462,404	608,271	607,771	607,771
Sustainability	74,952	71,033	71,755	87,016	87,016	87,016
Total	<u>2,765,975</u>	<u>2,989,114</u>	<u>2,878,721</u>	<u>3,050,677</u>	<u>3,043,975</u>	<u>3,043,975</u>
	FY 22-23	FY 23-	24		FY 24-25	
-	Actual	Original	Estimate	Request	Recommend	Adopted
EXPENDITURES						
Personal Services						
Salaries & Wages	1,609,945	1,713,378	1,579,364	1,735,478	1,735,478	1,735,478
Other Employee Benefits	5,379	2,305	1,566	-	-	-
Employee Benefits	674,296	723,850	698,151	768,125	768,125	768,125
Total Personal Services	2,289,620	2,439,533	2,279,081	2,503,603	2,503,603	2,503,603
Operating Expenditures						
Professional Fees	1,163	3,110	1,600	2,300	2,300	2,300
		Labo	ratory & medical	fees, aesbestos	certifications for r	new employees
Maintenance Service	5,155	8,250	6,250	7,850	7,850	7,850
		Com	pactor repair, cor	npressed cylinde	er rental, solid was	ste tipping fees
Other Purchased Services	326,513	417,102	420,784	431,764	429,896	429,896
		Waste Manag	ement: mgmt of	recycling centers	s, insurance, ad, p	hones/utilities
Training & Conference	11,240	25,581	17,404	33,650	28,816	28,816
			Techr	nical training, EP	PA workshops/equ	ipment testing
General Supplies	14,176	23,635	26,954	27,520	27,520	27,520
			-		fety gear, uniform	
Operating Supplies	6,804	20,455	8,156	13,100	13,100	13,100
					Ope	rating supplies
Other Operating Costs	996	3,448	2,119	4,960	4,960	4,960
					, accrediitation an	
Total Operating Exps.	366,047	501,581	483,267	521,144	514,442	514,442
Capital Outlay	98,308	36,000	112,509	-	-	-
		Replac	ement monitors,	analyzers, calibi	rators and MET to	wer equipment
Payment T/O Agencies	12,000	12,000	3,864	25,930	25,930	25,930
				I	Kernersville recyclii	ng center lease
TOTAL EXPENDITURES	<u>2,765,975</u>	<u>2,989,114</u>	<u>2,878,721</u>	<u>3,050,677</u>	<u>3,043,975</u>	<u>3,043,975</u>
REVENUES	<u>679,937</u>	<u>995,105</u>	<u>1,203,862</u>	<u>1,023,891</u>	<u>1,023,891</u>	<u>1,023,891</u>
DOCITIONS (FT/DT)	25 /4	25 /4	25/4	25 /4	25/4	25 /4
POSITIONS (FT/PT)	25/1	25/1	25/1	25/1	25/1	25/1



INSPECTIONS

Department Mission: The Inspections Department is a subdivision of Winston-Salem/Forsyth County Planning & Development Services.

Program Descriptions:

Construction Control - Provides for the enforcement of the North Carolina State Building Code and local building and sign ordinances through a comprehensive plan review, permit, and inspections process; inspects all electrical, plumbing, heating, and refrigeration work associated with building construction in Forsyth County, excluding Kernersville; provides initial building inspections and evaluations of day care and family group home facilities.

Zoning Enforcement - Provides for the administration and enforcement of the zoning sections for the *Unified Development Ordinances* (UDO) of Winston-Salem, Forsyth County, Lewisville, Clemmons, and Walkertown to ensure that

required parking, tree save and landscaping, sign enforcement, and setbacks are provided, and that the use and dimensional requirements of the zoning district regulations are followed; provides staff support to the respective City and County Zoning Boards of Adjustment.

Erosion Control - Erosion Control is administered through the City of Winston-Salem's Stormwater Department. All land-disturbing activities involving an area greater than one acre (except mining, forestry, or agriculture) are required by the State to operate under an approved erosion control plan. The division enforces regulations pertaining to watershed and floodplain requirements by reviewing development plans and issuing grading permits.

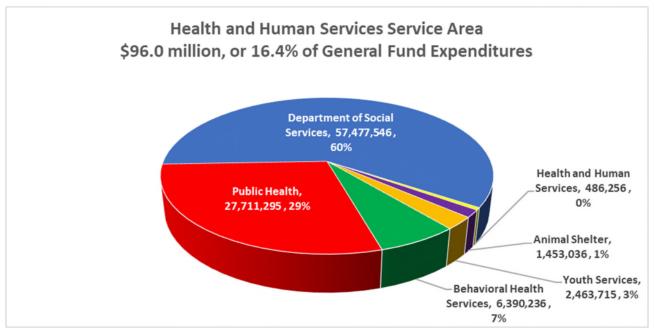
The Inspections Department is a joint City-County agency administered by the City of Winston-Salem: http://www.cityofws.org/departments/inspections

PROGRAM SUMMARY

	FY 22-23	FY 23-24		FY 24-25			
	Actual	Original	Estimate	Request	Recommend	Adopted	
Administration	2,901	3,100	3,100	3,100	3,100	3,100	
Zoning Enforcement	435,550	514,660	514,660	426,520	426,520	426,520	
Erosion Control	122,329	111,990	111,990	172,920	172,920	172,920	
Total County Share	<u>560,780</u>	<u>629,750</u>	629,750	602,540	602,540	602,540	
Construction Control	(412,925)	(359,930)	(359,930)	(215,270)	(215,270)	(215,270)	

^{*}The expenses of the Inspections Division, including the cost of administration related to these programs. It excludes expenses related to the enforcement of any City Ordinance for which the County has no counterpart ordinance. Any general program generated revenues (not permit revenues) are apportioned to the City and the County based upon the percentage of permit revenues received from permits issued outside the City limits. Actual permit fees collected outside of the City are subtracted from the County-share.

HEALTH AND HUMAN SERVICES SERVICE AREA



Operating Goals & Objectives:

Create a community that is health. This will be accomplished by:

- a. Providing services for the treatment of mental illness, developmental disabilities, and alcohol and drug abuse.
- b. Supporting strategies that reduce teen pregnancy, infant mortality, HIV and other sexually transmitted diseases, substance abuse, dental disease, and other other negative forces in the community.
- c. Providing nutrition counseling, dental hygiene, and speech/hearing services.
- d. Providing nutrition education and food vouchers to breast=feeding and pregnant women as well as infants and children.
- e. Supporting strategies that will ensure sanitary food handling establishments, hotels, motels, and other institutions as specified by state law.
- f. Providing adult health services, maternal and child health services, and communicable disease services.
- g. Providing child welfare programs including child protective services, foster care, and adoptions.
- h. Providing employment services, assistance with medical services, and daycare for families to help them become gainfully employed.
- i. Providing assistance to elderly members of the community through Medicaid, adult protective services, adult daycare and congregate meals.
- j. Facilitating in-home aid services to help elderly clients stay at home instead of relocating to assisted living facilities and providing trustee services for some adult clients as well as juvenile wards of the County.
- k. Providing low income energy assistance and crisis intervention services.
- I. Meeting space needs for detention facilities for the youth population of the County.
- m. Providing educational, counseling, and other supervised services for youthful offenders while they are in detention.
- n. Administering programs related to animals, including responsible adoption program, lost and found program, and microchip ID program.
- o. Providing safe, humane housing for strays, abandoned, abused and impounded animals.
- p. Providing the rabies quarantine program
- q. Administering programs related to animals, including responsible adoption program, lost and found program, and microchip ID program.

ANIMAL SHELTER

Mission: To protect the public's health and safety and to support the welfare of animals in our community. Animal Services provides a safe haven to stray, injured, and homeless pets within Forsyth County. The animal shelter follows a model where the largest impact for the community and their animals is through collaborative efforts and community relationships. Animal Services works to place healthy and safe animals either in adoptive homes or transfer out to a partner organization and sister shelters. Animal Services promotes responsible pet ownership in Forsyth County.

Program Descriptions:

Custody & Care — responsible for providing safe, humane housing and care for stray, unwanted, abandoned, abused, and impounded animals. Responsibilities include feeding, cleaning, health evaluation and treatment, behavior evaluation, vaccinations, micro-chipping and humane euthanasia. The Custody & Care staff cares for an average of 200 animals daily while maintaining the standards,

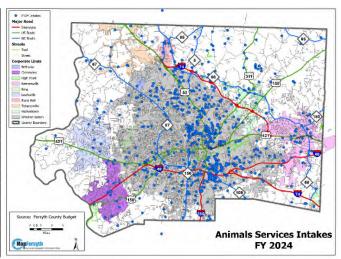
certifications and licenses required by the NC Animal Welfare Act.

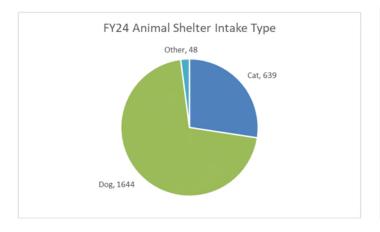
In conjunction with the Animal Protection & Control Advisory Board, this program facilitates communication and coordination of animal interest organizations. Provides public/private partnership programs which benefit the people and animals of the community.

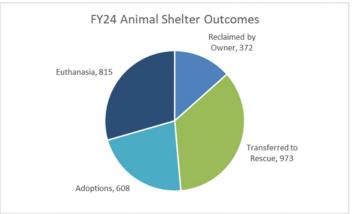
Accomplishments: Forsyth County resumed custody and care responsibilities of dogs and cats in the Animal Shelter on Sturmer Park Circle in April 2023. The County had been in an agreement with the Forsyth County Humane Society to provide custody and care services since January 2018. The County received necessary licenses for operations, became fully staffed in May 2023. In FY24, Animal Services continued to protect the public health and safety of the community while strengthening relationships, and building new ones, in the animal welfare community of Forsyth County and beyond.

Key Performance Measures:

Jurisdiction	FY23 Intakes	FY23 Percent of Mapped Intakes	FY24 Intakes	FY24 Percent of Mapped Intakes
Bethania	0	0.00%	0	0.00%
Clemmons	111	4.87%	23	2.30%
High Point	0	0.00%	0	0.00%
Kernersville	75	3.29%	41	4.09%
King	2	0.09%	3	0.30%
Lewisville	30	1.32%	13	1.30%
Rural Hall	20	0.88%	10	1.00%
Tobaccoville	16	0.70%	6	0.60%
Walkertown	22	0.96%	20	2.00%
Winston-Salem	1740	76.28%	765	76.35%
Unincorporated Forsyth	263	11.53%	117	11.68%
FY23 Intakes Mapped	2281			
FY24 Intakes Mapped	1002			







ANIMAL SHELTER

Budget Highlights: The FY25 Adopted Budget for the Animal Shelter is a net County dollar total of \$1,383,036, or an increase of 16% over FY24. Expenditures for employee benefits increased by 63% in FY25 while operating expenditures decreased by 1.1%. FY24 was the first full year of Forsyth County performing all animal custody and care services since 2018. The County had been in contract with the Forsyth County Humane Society to provide the custody and care of all dogs and cats at the animal shelter on Sturmer Park Circle, but the agreement ended on March 31, 2023. The Forsyth County Sheriff's Office continues to provide animal enforcement services. After one year of shelter operations, revenues were decreased to better align with actuals and to account for adoption promotions periodically offered by the Shelter. The FY25 Adopted budget also includes one part-time without benefits position that has been reclassed to a part-time with benefits position.

PROGRAM SUMMARY						
	FY 22-23	FY 23	3-24		FY 24-25	
<u>-</u>	Actual	Amended	Estimate	Request	Recommend	Adopted
Animal Shelter	293,317	1,334,845	1,139,743	1,519,659	1,453,036	1,453,036
Total	293,317	1,334,845	1,139,743	1,519,659	1,453,036	1,453,036
	FY 22-23	FY 23	3-24		FY 24-25	
	Actual	Amended	Estimate	Request	Recommend	Adopted
<u>EXPENDITURES</u>				•		<u> </u>
Personal Services						
Salaries and Wages	101,633	606,419	388,173	652,894	652,894	652,894
Employee Benefits	34,589	176,242	322,972	275,584	275,584	275,584
Total Personal Services	136,222	782,661	711,145	928,478	928,478	928,478
Operating Expenditures						
Professional & Technical Fees	22,684	202,104	98,000	209,104	209,104	209,104
					,	Veterinary Fees
Other Purchased Services	15,067	194,650	139,338	188,477	188,477	188,477
			Mainte	nance, Utilities,	Operating, Insu	rance premiums
Training & Conference	1,050	3,000	1,200	3,000	3,000	3,000
Materials & Supplies	118,025	151,100	142,500	144,600	122,977	122,977
					Medica	l Supplies, Food
Other Operating Costs	269	1,300	560	1,000	1,000	1,000
Capital Assets	-	-	-	45,000	-	-
Total Operating Exps.	157,095	552,154	381,598	591,181	524,558	524,558
Capital		-	-	-	-	-
TOTAL EXPENDITURES	<u>293,317</u>	<u>1,334,815</u>	1,092,743	1,519,659	<u>1,453,036</u>	1,453,036
<u>REVENUES</u>	<u>14,805</u>	141,000	61,744	<u>70,000</u>	70,000	<u>70,000</u>
POSITIONS (FT/PT)	15/0	15/2	15/2	15/2	15/2	15/2

YOUTH SERVICES

Department Mission: To provide secure short-term care to juveniles who are accused or adjudicated pending court action.

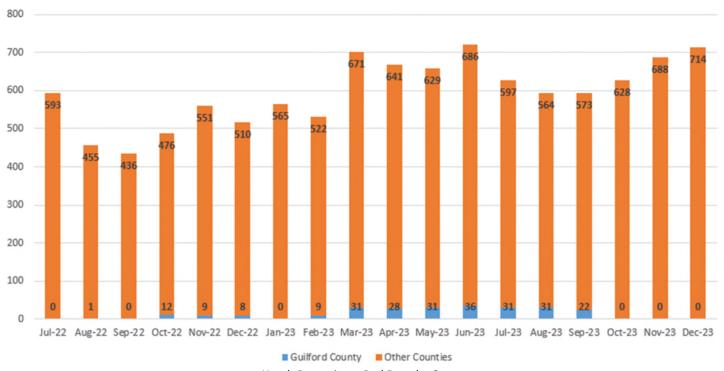
Program Descriptions:

Youth Services represents the cost to place Forsyth County juveniles in secure detention facilities throughout the State pending court action.

Juvenile Crime Prevention Council Administration includes the funds sent from the State to the Forsyth County Juvenile Crime Prevention Council which helps plan programs and services at the local level for youth delinquency, gang prevention and substance abuse.

Performance Measures:

Youth Detention - Bed Days by County



Youth Detention – Bed Days by County

Budget Highlights:

Youth Services includes two components – the cost to the County for housing youth who have been remanded to a youth detention facility and the pass-through funding for the Juvenile Crime Prevention Council. Expenditures are increasing due to the increased cost of housing while revenue is staying the same as compared to FY24.

The cost to house Forsyth County juveniles in various youth detention facilities has increased over the past several years, impacted by the Raise-the-Age legislation that went into effect in Fiscal Year 2020 and an increase in the cost per day to house juveniles in out-of-county facilities in Fiscal Year 2024. Due to bed stays, invoices are on track to exceed the FY24 contract of \$1,050,000.

The Juvenile Crime Prevention Council received applications totaling \$1,244,487 and will allocate the full \$940,852 received from the State of North Carolina to nine community organizations. These organizations provide services to high-risk youth and to Juveniles Justice involved youth. Organizations funded in FY25 include: A.R.I.S.E. Forsyth, Authoring Action, Aspire Youth & Family, Inc., Insight Human Services, Parenting Path, Family Services, YWCA, Triad Restorative Justice and Youth Collaborative.

YOUTH SERVICES

PROGRAM SUMMARY						
	FY 22-23	FY 23	3-24		FY 24-25	
	Actual	Original	Estimate	Request	Recommend	Adopted
Youth Services	939,600	1,372,863	975,150	1,522,863	1,522,863	1,522,863
JCPC Administration	1,020,297	940,852	940,572	940,852	940,852	940,852
Total	<u>1,959,897</u>	<u>2,313,715</u>	<u>1,915,722</u>	<u>2,463,715</u>	<u>2,463,715</u>	<u>2,463,715</u>
	FY 22-23	FY 23	3-24	FY 24-25		
	Actual	Original	Estimate	Request	Recommend	Adopted
EXPENDITURES						
Personal Services						
Salaries & Wages	12,774	10,000	15,000	10,000	10,000	10,000
Employee Benefits	6,066	5,000	-	5,000	5,000	5,000
Total Personal Services	18,840	15,000	15,000	15,000	15,000	15,000
Operating Expenditures						
Other Purchased Services	942,600	1,050,000	975,150	1,200,000	1,200,000	1,200,000
	J,JJJ		•		& out-of-county pl	
Materials and Supplies	396	500	220	500	500	500
Total Operating Exps.	942,996	1,050,500	975,370	1,200,500	1,200,500	1,200,500
Contingency	992,708	925,352	925,352	925,352	925,352	925,352
Payments T/O Agencies	5,353	322,863	-	322,863	322,863	322,863
					Payments for	r JCPC Vendors
TOTAL EXPENDITURES	1,959,897	<u>2,313,715</u>	1,915,722	2,463,715	<u>2,463,715</u>	<u>2,463,715</u>
<u>REVENUES</u>	<u>861,539</u>	1,263,715	940,852	1,263,715	1,263,715	<u>1,263,715</u>

HEALTH AND HUMAN SERVICES

Department Mission: To improve service delivery integration and coordination across Forsyth County's Health and Human Services agencies, programs, and projects. This includes Public Health, Social Services, Behavioral Health, the Family Justice Center, and Community and Economic Development.

Program Description: Health and Human Services was a new department formed in Fiscal Year 2022-2023. The department aims to develop a consensus on a standardized set of policies, procedures, and processes that will influence how human services agencies deliver services and exchange information.

Budget Highlights: The FY25 Adopted Budget for Health & Human Services reflects an overall increase of \$39,610 or 8.1% in net County dollars from the FY24 Adopted Budget. Expenditures from Personal Services increased \$31,610 and Materials & Supplies increased \$8,000. There is currently no revenue to list for this department. For FY25, this department will comprise of five positions that will focus on Human Services Planning, Business Analysis, and Evaluation.

PROGRAM SUMMARY							
	FY 22-23	FY 23-24					
	Actual	Original	Estimate	Request	Recommend	Adopted	
Health & Human Services	268,860	446,646	287,255	486,256	486,256	486,256	
Total	<u>268,860</u>	<u>446,646</u>	<u>287,255</u>	<u>486,256</u>	<u>486,256</u>	<u>486,256</u>	
	FY 22-23	FY 23-24		FY 24-25			
	Actual	Original	Estimate	Request	Recommend	Adopted	
<u>EXPENDITURES</u>							
Personal Services							
Salaries & Wages	185,784	297,378	190,669	321,927	321,927	321,927	
Employee Benefits	80,463	131,228	78,546	138,289	138,289	138,289	
Total Personal Services	266,247	428,606	269,215	460,216	460,216	460,216	
Operating Expenditures							
Other Purchased Services	-	10,540	10,540	10,540	10,540	10,540	
			Includes Telephone & Other Contractual Services				
Materials and Supplies	2,613	3,500	3,500	11,500	11,500	11,500	
Training and Conference	-	4,000	4,000	4,000	4,000	4,000	
TOTAL EXPENDITURES	268,860	446,646	287,255	486,256	486,256	486,256	
POSITIONS (FT/PT)	5/0	5/0	5/0	5/0	5/0	5/0	



SOCIAL SERVICES

Department Mission: To protect vulnerable children and adults, strengthen and preserve families, and enhance economic stability while encouraging personal responsibility.

Goals:

- Employee engagement and positive workplace culture.
- Operational accountability.
- All residents achieve self-sufficiency and safety.

Program Descriptions:

Economic Services - provides intake and eligibility determination for economic subsidy programs in the areas of food and nutrition, childcare, Work First, employment services, emergency assistance and energy programs.

Family & Children Services - provides children's protective services, intake and assessment, in-home services, permanency planning services such as foster care and adoptions, foster-to-adoption licensure, and clinical social work.

Adult Services - provides adult protective services, intake assistance, in-home services guardianship, placement services with families or assisted living, and monitoring of licensed adult care facilities.

Child Support - establishes and enforces State and Federal child support regulations with emphasis on fatherhood engagement and guidance for current/previously incarcerated parents.

Medicaid Services - provides intake and eligibility determination for Medicaid assistance for children and adults as well as Non-Emergency Medical Transportation.

Current Initiatives:

- Implement Agency-wide strategies to improve the retention rate of employees.
- Ensure Internal Accountability of Assets, Resources, Productivity and Performance.
- Enhance service delivery intersection between FCDSS and Public Health to promote access to services and a continuum of care model.
- Continue to promote Child Support Services as a family-centered entity with an emphasis on fatherhood engagement and/or incarcerated parents.
- Enhance services and improve MOU and secondary performance measures for FNS Employment & Training Services and Work First Services.
- Maximize childcare subsidy spending to 100%.
- Reduce the In-Home Aide Services Waiting List.

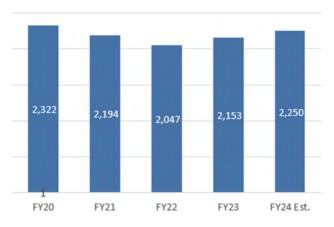
Performance Measures:

Average Number of Children in Foster Care (DSS) 238 238 219 225 219 EY20 EY21 EY22 EY23 EY24 Est.

Average Number of Adult Wards



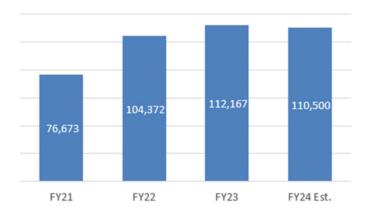




Average Number of Individuals Served through Food and Nutrition Services Program



Average Number of Individuals Served through Medicaid Services



Total Child Support Collections



Budget Highlights: The FY25 Adopted Budget for Social Services represents an overall \$1,308,803 increase or 5.2% in net County dollars over the FY24 Adopted Budget. Expenditures in FY25 reflect an increase of \$4,198,372 over FY24 while revenues reflect an increase of \$2,889,569 over FY24. FY25 expenditures are driven significantly by Personal Services. Other drivers for FY25 include Travel, Professional & Technical Services, and Materials & Supplies.

Part of the increase over the FY24 Adopted Budget relates to Medicaid Expansion as additional funding was allocated mid-year and thirty-three new positions were created. There were an additional twelve new positions included in the FY25 Adopted Budget to address timeliness in Food and Nutrition Services, fraud investigations, and a Hearing Officer. One vacant position was eliminated due to redundancy.

SOCIAL SERVICES

PROGRAM SUMMARY						
	FY 22-23	FY 23			FY 24-25	
-	Actual	Original	Estimate	Request	Recommend	Adopted
Administration	3,391,612	4,573,626	4,531,044	4,887,492	4,603,303	4,603,303
Economic Services	9,950,278	13,248,829	8,529,817	15,217,902	14,902,712	14,902,712
Family & Children Service	12,980,559	16,757,622	16,908,544	17,758,511	17,813,331	17,813,331
Adult Services	5,969,926	6,444,177	6,793,526	7,066,615	6,966,553	6,966,553
Child Support	3,235,176	4,074,451	4,100,538	4,020,759	4,020,759	4,020,759
Medicaid Services	6,034,538	8,180,469	8,138,893	9,170,888	9,170,888	9,170,888
Total	41,562,089	53,279,174	49,002,362	58,122,167	57,477,546	<u>57,477,546</u>
	FY 22-23	FY 23	3-24		FY 24-25	
	Actual	Original	Estimate	Request	Recommend	Adopted
EXPENDITURES						
Personal Services						
Salaries & Wages	21,289,707	25,266,991	24,022,222	28,112,610	27,633,254	27,633,254
Employee Benefits	-	-	-	-	-	-
Other Employee Benefits Board Compensation	9,984,689	11,496,541	12,236,548	13,115,399	12,851,165	12,851,165
Total Personal Services	31,274,396	36,763,532	36,258,770	41,228,009	40,484,419	40,484,419
				, ,	, ,	
Operating Expenditures						
Professional Fees	220,508	369,928	318,166	431,500	431,500	431,500
		-	· ·	-	trition, Medicaid	
Maintenance Service	16,113	20,000	18,000	21,000	21,000	21,000
Rent	2,900	15,000	15,000	15,000	15,000	15,000
					Parking f	or court cases
Utility Services	249,530	312,750	290,800	300,000	300,000	300,000
Other Purchased Services	1,753,280	2,654,021	2,564,585	2,855,490	2,848,990	2,848,990
			Insurance pren	niums, microfilr	n, food stamp s	ervice charges
Training & Conference	97,522	167,600	193,961	195,950	161,450	161,450
		Includes	mandatory CP.	S training & pe	rsonal mileage j	for care-givers
General Supplies	192,879	682,221	609,050	469,923	444,519	444,519
	,	•	,	•	,	•
Operating Supplies	27,150	56,800	27,219	58,700	57,700	57,700
Operating Supplies	27,130	30,800	27,219	38,700	37,700	37,700
Support & Assistance	7,542,385	11,229,460	7,733,110	11,873,395	12,039,768	12,039,768
					iects, Medicaid (
Other Operating Costs	185,426	400,362	382,972	223,200	223,200	223,200
other operating costs	103,420	400,302	302,372		premiums and	•
Budget Reserves	_	200,000	140,729	msurance -	premiums una	other supplies
Total Operating Exps.	10,287,693	16,108,142	12,293,592	16,444,158	16,543,127	16,543,127
				, ,	, ,	, ,
Capital Outlay	-	407,500	450,000	450,000	450,000	450,000
TOTAL EXPENDITURES	41,562,089	53,279,174	49,002,362	<u>58,122,167</u>	<u>57,477,546</u>	<u>57,477,546</u>
<u>REVENUES</u>	27,766,246	29,257,564	27,452,623	32,450,481	<u>32,147,133</u>	32,147,133
POSITIONS (FT/PT)	520/0	517/0	549/0	569/2	560/0	560/0
1 031110113 (F1/F1)	320/0	31//0	549/0	309/2	300/0	300/0



PUBLIC HEALTH

Department Mission: To prevent disease and promote a healthy community through engagement, education, regulation and partnerships.

Goals:

- Ensure diverse training opportunities and a credentialed workforce.
- Communicate clearly and effectively to our workforce and community.
- Provide consistent and quality services in a customer friendly environment.
- Strengthen and expand collaboration and partnership engagement.
- Continue to identify and create solutions that promote health and stop the spread of disease utilizing the FCDPH community health assessment.
- Create positive and effective employee engagement opportunities.

Program Descriptions:

Administration - provides management of the Budget/Finances of the department as well as Computer Operations, Vital Records, Epidemiology & Surveillance, Medical Records & Clinic Registration, Interpretive Services, Public Health Preparedness and Public Information.

Lab Services - provides specialized diagnostic testing procedures necessary to detect, control, or eliminate disease.

Environmental Health - provides plan review, permitting and inspection to over 2,200 facilities; investigates communicable disease outbreaks; inspects septic tanks and water supplies; and provides vector control.

Preventive Health Services - promotes health and improves lives by providing culturally competent, culturally sensitive and evidence based health education, health advocacy, health promotion and disease prevention services.

Nursing - provides adult health services, school nurses, and communicable disease services. Nursing also provides case management services that include Pregnancy Care

Management, Care Coordination for Children and Nurse Family Partnership.

WIC - federally funded health and nutrition program for women, infants and children. Helps families by providing vouchers to buy health supplemental foods from WIC authorized vendors, nutrition education and helps identify health care and other community services for WIC clients.

Dental Clinic - provides comprehensive dental services to adults and children.

Current Initiatives:

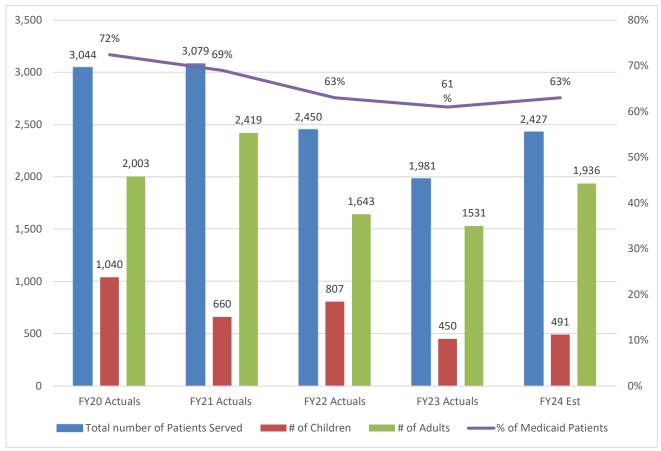
- Conduct a full strategic plan every three years for the Forsyth County Department of Public Health.
- Coordinate General Services regarding future space needs
- Conduct five dental sealant projects with WS/FCS.
- Conduct a team-building exercise for Public Health Leadership.
- Achieve or exceed an average of 70% compliance with the frequency rate of all inspections over a three-year period.
- Increase productivity across all clinics by 5%.
- Improve WIC participation rate to state assigned baseline.
- Integrate the Forsyth County WeCare Guiding Principles and countywide goals into the department.
- Promote Public Health as a professional, informed, and responsive agency through community outreach efforts.
- Study FCDPH Dental Clinic financial impact on organization and determine ways to improve efficiency.
- Increase Employee Engagement within all levels of the agency.
- Work with MapForsyth to develop Dashboard with metrics to drive employee performance and highlight Public Health performance in the community.
- Move WIC staff from the Cleveland Clinic to DSS 3rd Floor.
- Pay for added authorizations for Environmental Health employees.
- Explore telecommuting for staff.

Budget Highlights:

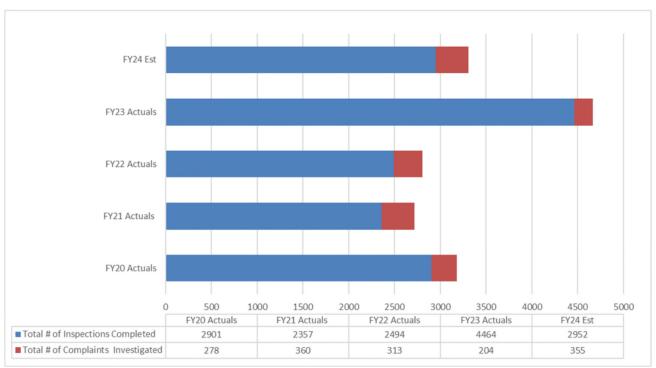
The FY25 Adopted Budget for Public Health reflects a net County dollar increase of \$669,017 or 4.4% over the Current Year Original budget. Revenue is decreasing due to reduced funding for the Covid-19 pandemic as well as cuts to the Women, Infants, and Children program, but this reduction is offset by reduced expenditures for those programs as well. The FY25 Adopted Budget includes the addition of five School Nurses for coverage of Winston-Salem/Forsyth County Schools and one Full Time Nurse Practitioner/Physician Assistant.

PUBLIC HEALTH

Performance Measures:



Dental Clinic



Food and Lodging Inspections

PUBLIC HEALTH

PROGRAM SUMMARY						
	FY 23	FY 23		FY 24-25		
-	Actual	Original	Estimate	Request	Recommend	Adopted
Administration	3,247,003	3,966,163	5,807,526	3,946,406	3,942,356	3,942,356
Lab Services	962,726	1,164,431	1,023,213	1,142,217	1,141,317	1,141,317
Environmental Health	3,202,418	3,754,654	3,261,142	3,713,448	3,705,708	3,705,708
Personal Health & Nursing	5,868,382	6,306,148	5,521,408	5,519,915	5,599,252	5,599,252
WIC	2,189,041	2,781,593	2,395,874	2,677,755	2,341,425	2,341,425
Pharmacy	2,717,823	-	4,892	-	-	-
Dental Clinic	729,108	1,011,940	863,119	1,212,049	1,212,049	1,212,049
Community Health	2,072,319	3,339,190	2,348,112	3,300,066	3,285,846	3,711,130
Preventive Health Services	4,959,562	5,974,334	5,634,902	6,467,673	6,058,058	6,058,058
Total	<u>25,948,382</u>	<u>28,298,453</u>	<u>26,860,188</u>	<u>27,979,529</u>	<u>27,286,011</u>	<u>27,711,295</u>
	FY 23	FY 23	-24			
<u>-</u>	Actual	Original	Estimate	Request	Recommend	Adopted
<u>EXPENDITURES</u>						
Personal Services						
Salaries & Wages	12,911,413	16,101,505	13,711,396	16,441,825	16,136,335	16,438,527
Other Employee Comp.	21,813	-	297	-	-	-
Employee Benefits	5,534,275	6,637,261	5,912,504	6,967,430	6,800,467	6,923,559
Board Compensation	1,025	4,250	3,300	4,250	4,250	4,250
Total Personal Services	18,468,526	22,743,016	19,627,497	23,413,505	22,941,052	23,366,336
Operating Expenditures						
Professional Fees	2,126,579	1,418,430	1,084,026	877,423	848,553	848,553
	40 704	77.005	44.045	=	rary Help, lab fee	=
Maintenance Service	40,721	77,995	41,845	78,475	77,475	77,475
Rent	60,808	70,996	40,746	71,496	69,996	69,996
			Equipment renta	l, space rental fo	r Administration	& Dental Clinic
Utility Services	94,100	116,840	115,540	122,559	122,559	122,559
						Water & sewer
Other Purchased Services	851,593	979,484	1,057,717	978,385	963,985	963,985
			= -		e, insurance premi	
Training & Conference	106,515	206,791	332,111	278,362	219,728	219,728
					•	rsonal mileage
General Supplies	401,872	377,321	476,085	321,092	287,484	287,484
					riptions, office sup	
Operating Supplies	1,297,892	2,267,939	3,236,084	1,790,018	1,707,985	1,707,985
Lavarda w. B. waha a a	2 4 0 2 4 7 4	Software,		plies, medical su	ipplies, other ope	rating supplies
Inventory Purchases	2,182,171	-	7,172	-	- Dh a w	-
Other Operating Costs	100 641	20.641	21 712	41 20E		nacy inventory
Other Operating Costs	100,641	39,641	31,713	41,295 Membe	40,275 erships & dues, in	40,275
Total Operating Exps.	7,262,892	5,555,437	6,423,039	4,559,105	4,338,040	4,338,040
Capital Outlay	35,478	-	745,045	-	-	-
Payments to Other Agencies	181,486	_	64,607	6,919	6,919	6,919
TOTAL EXPENDITURES	<u>25,948,382</u>	28,298,453	<u> 26,860,188</u>	<u> 27,979,529</u>	<u>27,286,011</u>	<u> 27,711,295</u>
						
<u>REVENUES</u>	<u>11,651,010</u>	<u>13,133,312</u>	<u>12,298,035</u>	<u>11,877,137</u>	<u>11,877,137</u>	11,877,137
POSITIONS (FT/PT)	282/25	263/21	263/24	276/21	256/23	262/23



BEHAVIORAL HEALTH SERVICES/PARTNERS HEALTH MANAGEMENT

Mission: To work collaboratively with internal and external partners to plan responsible, evidence-based, and innovative solutions that allow Forsyth County residents to receive timely outcome-focused services/supports in the least restrictive and most clinically appropriate settings.

Goals:

- Educate the community about internal and external services/supports available.
- Engage community partners to provide a comprehensive and responsive system of care for individuals with Mental Health, Intellectual and Developmental Disability, and Substance Use needs.
- Connect Forsyth County residents to resources.
- Facilitate strategies to reduce stigma.
- Collaborate to build a community-based continuum to address the needs of individual with behavioral health needs, including the needs of individuals experiencing a behavioral health crisis.

Division Description:

In 2022, Forsyth County created a separate Behavioral Health Services Division to assure dedicated resources solely focused on managing the county's mental health, substance use, and intellectual/developmental disabilities responsibilities. The Division offers programs and services, manages Behavioral Health Maintenance of Effort and Opioid Settlement funds, and serves as a convener between the state, community providers, the LME/MCO, and the community. Services/supports

reporting to the Division include the Stepping Up Program to End Recidivism (SUPER) and Mental Health Court, Peer Support at the Central Library, Substance Use Health Education, and pharmacy.

The Behavioral Health Services Division works closely with Partners Health Management, the Local Management Entity / Managed Care Organization (LME/MCO) responsible for managing the Mental Health (MH), Substance Use (SU), Intellectual and Developmental Disability (I/DD), and Traumatic Brain Injury (TBI) needs of Forsyth County residents receiving Medicaid and/or state funded services. Beginning July 1, 2024, Partners Health Management will also be responsible for managing the physical health services for individuals that have MH, SU, I/DD needs.

Current Initiatives:

- Leading Forsyth Focused, a coalition of community stakeholders working collaboratively to reduce the number of deaths by suicide.
- o Continue Highland Avenue auditorium renovation.
- Continue 16-bed Adult Facility Based Crisis Center, second floor buildout, and pharmacy relocation at the Highland Avenue Center.
- Continue Facility renovation to support a 6-bed residential facility for youth in DSS custody pending placement at a treatment facility.

Budget Highlights: The FY25 Adopted Budget for Behavioral Health Services is \$6,390,236. This is a decrease from the FY24 Adopted Budget of \$12,488,039. This decrease is largely due to \$6,019,00 in Budget Reserve in FY24 Adopted Budget being accounted or in the Pandemic Response Special Revenue Fund and the transition of Maintenance of Effort expenditures from Behavioral Health to Social Services, the Sheriff's Office, and Emergency Services in FY25.

Forsyth County's allocation of \$4,026,677 for the provision of mental health, substance use, and developmental disability services within the County is allocated to several County-managed initiatives for direct service provision. As of FY23, the County manages all programs and projects. Internal County programs and projects include the EMS Paramedicine program in Emergency Services (MIH); Stepping Up, Pharmacy Inventory, and a Health Educator position for Substance Use in Behavioral Health Services; Partners Health Management Mental Health First Aid Training; Advisory Committees; Behavioral Health Units at the Law Enforcement Detention Center in the Sheriff's Office; and DSS efforts including adult emergency placements and child protective services placements. FY25 Mobile Integrated Healthcare's (MIH) expenses include \$850,000 paid from multi-year funding from the state. In addition, MIH added Peer Support Specialists to their team in FY24 through the Opioid Settlement Fund. Other allocations include \$2,000,131 in County funded initiatives on the following page.

BEHAVIORAL HEALTH SERVICES/PARTNERS HEALTH MANAGEMENT

FY25 County Funded Initiatives:

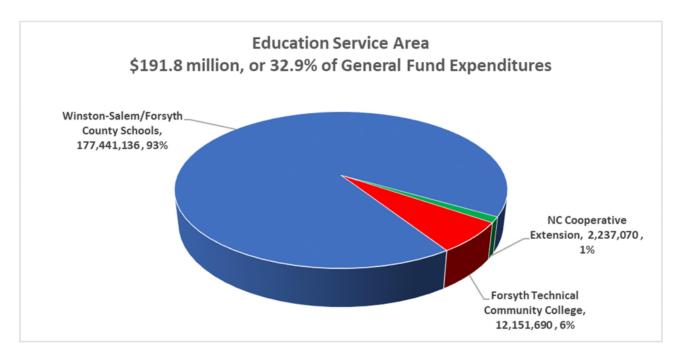
Pathways to Self-Reliance \$ School Health Allliance for Forsyth County - clinic \$ The Enrichment Center - Health/Nursing Access \$ The Shalom Project, Inc. \$ Union Community Development Center \$ Winston-Salem DSA \$ YMCA Northwest North Carolina \$	146,200 4,080 75,000 5,000 99,770 19,000 40,000 25,000 25,000
School Health Allliance for Forsyth County - clinic \$ The Enrichment Center - Health/Nursing Access \$ The Shalom Project, Inc. \$ Union Community Development Center \$ Winston-Salem DSA \$	4,080 75,000 5,000 99,770 19,000 40,000 25,000
School Health Allliance for Forsyth County - clinic \$ The Enrichment Center - Health/Nursing Access \$ The Shalom Project, Inc. \$ Union Community Development Center \$	4,080 75,000 5,000 99,770 19,000 40,000 25,000
School Health Allliance for Forsyth County - clinic \$ The Enrichment Center - Health/Nursing Access \$ The Shalom Project, Inc. \$	4,080 75,000 5,000 99,770 19,000
School Health Allliance for Forsyth County - clinic \$ The Enrichment Center - Health/Nursing Access \$	4,080 75,000 5,000 99,770
	4,080 75,000 5,000
Pathways to Self-Reliance \$	4,080 75,000
	4,080
Nuestra Comunidad \$	-
NAMI NC \$	146,200
Monarch - Studio 651 Day Program \$	446.000
Monarch - Peer Support Serviecs \$	34,100
Moji Coffee and More \$	25,000
Mental Health Association in Forsyth County \$	30,000
Imprints Cares \$	50,000
Horizons Residential Care Center - Respite \$	40,000
Horizons Residential Care Center - Camp \$	50,000
GreenTree Peer Support Program \$	78,000
Forsyth Technicla Community College \$	162,181
Forsyth County Sheriff's Department \$	5,000
Forsyth County - Stepping Up \$	5,000
Family Services, Inc. \$ Financial Pathways of the Piedmont \$	19,800
Exchange Club Center for the Prevention of Child Abuse of North Carolina, Inc. \$	10,000 50,000
Daymark Recoverty Services, Inc. \$	1,000,000

PROGRAM SUMMARY

	FY 22-23	FY 23-	FY 23-24		FY 24-25		
	Actual	Original	Estimate	Request	Recommend	Adopted	
Stepping Up Initiative	-	662,580	660,872	689,522	689,522	689,522	
Behavioral Health Services	3,037,870	8,701,253	7,758,501	2,485,237	2,479,365	2,479,365	
Pharmacy	-	3,124,206	3,118,088	3,221,349	3,221,349	3,221,349	
Total	3.037.870	12.488.039	11.537.461	_6.396.108	6.390.236	6.390.236	

BEHAVIORAL HEALTH SERVICES/PARTNERS HEALTH MANAGEMENT

	FY 22-23 FY 23-24			FY 24-25			
	Actual	Original	Estimate	Request	Recommend	Adopted	
<u>EXPENDITURES</u>							
Personal Services							
Salaries and Wages	543,387	990,009	1,002,926	989,161	989,161	989,161	
Employee Benefits	248,297	406,463	429,929	425,291	425,291	425,291	
Total Personal Services	791,684	1,396,472	1,432,855	1,414,452	1,414,452	1,414,452	
Operating Expenditures							
Purchased Services	1,079,565	2,043,987	2,066,027	67,030	67,030	67,030	
			Maintenance	Services, Con	nmunications, O	perating Services	
Training & Conference	4,477	17,584	10,288	32,172	26,300	26,300	
					Travel and p	ersonal mileage	
Materials and Supplies	6,569	2,616,891	2,597,484	2,775,449	2,775,449	2,775,449	
	General Supplies, Operating Supplies, and Inventory purchases						
Operating Supplies	5,149	9,105	2,584	6,874	6,874	6,874	
			Other Ger	neral & Admir	nistrative suppor	t and assistance	
Aid to Other Agencies	1,150,426	385,000	1,401,546	2,100,131	2,100,131	2,100,131	
Total Operating Expenditures	2,246,186	5,072,567	6,077,929	<u>4,981,656</u>	<u>4,975,784</u>	4,975,784	
Budget Reserve	-	6,019,000	-	-	-	-	
Total Expenditures	<u>3,037,870</u>	<u>12,488,039</u>	<u>7,510,784</u>	<u>6,396,108</u>	<u>6,390,236</u>	6,390,236	
POSITIONS (FT/PT)	9/0	16/1	16/1	17/1	17/1	17/1	
<u>REVENUES</u>	124,358	9,603,245	7,142,602	2,386,531	2,713,772	2,713,772	



Operating Goals & Objectives:

Create a community with educational opportunities for everyone. Create a community that is healthy, convenient, and pleasant. This will be accomplished by:

- a. Providing facilities that are conducive to learning for the Winston-Salem/Forsyth County School System and Forsyth Technical Community College.
- b. Providing additional teachers beyond the number that the State of North Carolina provides for the elementary, middle, and high school environments.
- c. Providing supplements to salaries of teachers and other personnel in the Winston-Salem/Forsyth County School System.
- d. Providing training and advice to improve farm and agri-business profitability, environmental quality and urban horticultures.
- e. Administering the 4-H Program which teaches science and technology, and their application to young people.
- f. Supporting strategies that will ensure clean air and water.
- g. Providing awards to local farmers for the installation of "Best Management Practices".

FORSYTH TECHNICAL COMMUNITY COLLEGE

Department Mission: To provide continuing education and technical/vocational training for individuals and industries to aid them in their response to changing economic conditions.

Accomplishments: Forsyth Technical Community College received funding from the Golden LEAF Foundation that will be directed towards the conversion of two traditional classrooms into state-of-the-art emergency service simulation labs to expand the college's emergency medical services programs, addressing the critical demand for highly skilled paramedics and EMTs across healthcare settings.

Spring enrollment was up nearly 10% over Spring 2023 with enrollment reaching the highest level since Spring 2014.

Duke Energy has made a significant investment of \$350,000 to support the development of the future energy workforce as part of a broader effort to prepare individuals for careers in the energy sector, particularly in roles that are crucial for maintaining and advancing the energy infrastructure.

Forsyth Tech's 2022 Report to the Community was selected for a Council for Advancement and Support of Education (CASE) Award – Best of District III. The report is a summary of a year's worth of achievements showcasing the vibrancy and diversity of the college.

The college was also fortunate to receive a significant contribution from TranSource Truck & Trailer Centers which donated an advanced emissions system to the college's Diesel and Heavy Equipment Program which is crucial for training the next generation of heavy truck technicians in modern maintenance and repair techniques.

Dr. Janet Spriggs was honored by the Triad Business Journal as a Power Player, solidifying Forsyth Technical Community College's status as a driving force in the business and educational communities.

Forsyth Tech entered into a partnership with Soelect and the Carolina Battery Institute to develop and advance training opportunities and expand an advanced technology workforce through an Active Community Education (ACE) workforce training program to prepare individuals for careers at the cutting edge of battery technology.

Thirteen members of faculty and staff received recognition as winners of the National Institute for Staff and Organizational Development (NISOD) Excellence Awards. Recipients were selected from a competitive pool of educators across the nation.

Forsyth Technical Community College announced a partnership with John Deere Electric Powertrain, LLC in their latest venture to establish a North American headquarters and battery and charger manufacturing facility in Kernersville. The college will work with John Deere to help to grow and upskill their workforce.

For more information about the operations of the Forsyth Technical Community College please visit: https://www.forsythtech.edu/

Budget Highlights: The Fiscal Year 2024-2025 Adopted Budget for Forsyth Technical Community College (FTCC) is \$340,680, or 2.9% higher than the Fiscal Year 2023-2024 Adopted Budget. There are no new facility openings this fiscal year which contributes to the lower increase in the budget. In addition to these allocations, funds have been set aside in Contingency in Non-Departmental that will be transferred to FTCC for salary and benefit increases depending on the final budget passed by the State. Forsyth Tech also submitted an Alternate Service Level request for its Trailblazer Promise program which would allow all North Carolina high school graduating seniors to attend FTCC through program completion entirely free of charge; this was not included by the Board of Commissioners.

FORSYTH TECHNICAL COMMUNITY COLLEGE

	FY 23-24	Dogwood	FY 24-25	Adontod
Personal Services	Budget	Request	Recommend	Adopted
Salaries	1,997,512	2,431,126	2,104,656	2,104,656
Longevity	169,500	163,000	163,000	163,000
Salary Supplements	1,932,000	1,932,000	1,871,013	1,871,013
Fringe Benefits	1,602,042	1,493,931	1,493,931	1,493,931
Training & Conference	19,000	15,350	15,350	15,350
Work Study	75,000	75,000	75,000	75,000
Total Personal Services	5,795,054	6,110,407	<i>5,722,950</i>	<i>5,722,950</i>
Contractual Services				
Legal Fees	25,000	25,000	25,000	25,000
Maintenance Service	658,500	670,190	670,190	670,190
Space Rental	75,000	85,000	85,000	85,000
Telephone	194,000	205,000	205,000	205,000
Electricity	1,300,000	1,325,000	1,325,000	1,325,000
Water	135,000	140,000	140,000	140,000
Natural Gas	355,000	373,987	373,987	373,987
Insurance	690,000	700,000	700,000	700,000
Janitorial	1,102,665	1,110,000	1,110,000	1,110,000
Grounds	257,500	265,000	265,000	265,000
Security	132,000	144,563	144,563	144,563
Total Contractual Services	4,924,665	5,043,740	5,043,740	5,043,740
Supplies & Materials				
Custodial Supplies	398,000	420,000	420,000	420,000
Maintenance Supplies	410,000	435,000	435,000	435,000
Auto Parts & Supplies	62,000	75,000	75,000	75,000
Total Supplies & Materials	870,000	930,000	930,000	930,000
Total Direct Expense	<u>11,589,719</u>	12,084,147	11,696,690	11,696,690
Capital Outlay (ongoing)	455,000	455,000	455,000	455,000
TOTAL	12,044,719	12,539,147	12,151,690	12,151,690

WINSTON-SALEM/FORSYTH COUNTY SCHOOLS

Department Mission: To provide students with an educational program that will ensure they become academically proficient, responsible citizens and productive workers in a rapidly changing world.

Program Descriptions:

Instructional Programs - 1) regular instruction covers instructional activities designed to prepare students as citizens, family members and employees; 2) special instruction covers pupils with special needs; 3) co-curricular instruction provides school sponsored activities; 4) student services covers social work, guidance and psychological services; and 5) other instructional programs include employee benefits and additional pay for instructional programs.

Support Services - 1) pupil support includes the direction and management of pupil support services as a group; 2) instructional staff support includes improvement in instructional, educational media, and career development services; 3) administrative staff support includes executive and general administration; 4) business support includes fiscal services, transportation, child nutrition, and plant maintenance; 5) central support includes research and development, informational, statistical and data processing services; and 6) other support services provides for employee benefits.

Capital Outlay - divided into specific purposes by program area: regular programs, co-curricular, school based support, technology support, operational support, and system-wide support.

Non-Programmed Charges - funds anticipated to be transferred to qualified charter schools by law and contingency funds.

Ancillary Services - includes the cost of daycare services at schools hosting the magnet express bus stop.

For more information about the operations of the Winston-Salem/Forsyth County Public Schools please visit: www.wsfcs.k12.nc.us

Budget Highlights: The Fiscal Year 2024-2025 Adopted Budget for the Winston-Salem/Forsyth County School System (WSFCS) provides an increase of \$8,343,151, or 4.9% over the Fiscal Year 2023-2024 Adopted Budget. This allocation provides funding for statutory responsibilities of the County. The Board of Commissioners approved additional funding of \$1,645,716 in order to fund social workers and Pre-K programming that had been funded by ESSR dollars. The total increase provides for State Budget directed expenditures for salaries and benefits, \$500,000 for an additional 2% pay increase for classified positions, and \$2,000,000 for part of the request for a computer refresh for students and staff. In addition to this funding, \$1,706,805 will be transferred to the County's Radio System Upgrade project to fund the WSFCS request for bus and school radios.

In addition to providing funding for social workers and Pre-K programming, rather than provide funding to the school system for five school health nurses previously funded by ESSR dollars, the Board of Commissioners increased funding in Public Health to fill these five positions.

Also included in the recommended increase is the allocation from the Article 46 Sales Tax that was approved by voters in March 2020 that the Board of Commissioners has committed to send to WSFCS to raise teacher supplements to the level of the top five school systems in the State. For Fiscal Year 2024-2025, this revenue source is projected to generate \$20,563,231. While this is just an increase of \$280,834 over Fiscal Year 2023-2024, it is \$9,513,231 more than what was projected in Fiscal Year 2020-2021, the first year this was levied.

Also listed in the Program Summary on the following page is a line detailing the amount of Debt Service to be paid by the County for debt on past bond referenda for WSFCS projects. This provides a truer accounting of the County's commitment to assist WSFCS with its mission.

SAT RESULTS									
Total Verbal & Math	<u>2021</u>	<u>2022</u>	<u>2023</u>						
WS/FC Average	1,149	1,140	1,170						
State Average	1,147	1,130	1,122						
Nation Average	1,038	1,028	1,003						

2022-2023 End of Grade Test Results								
<u>Grade 3</u> <u>Grade 5</u> <u>Grade 8</u>								
Reading/Math								
WS/FC - All Students	44.9/58.3	43.0/51.1	45.6/37.7 50.9/27.8					
State - All Students	47.9/61.1	48.0/55.9	50.9/27.8					
% of Students who scored at least Level 3								

WINSTON-SALEM/FORSYTH COUNTY SCHOOLS

PROGRAM SUMMARY						
	FY 22-23	FY 2	3-24		FY 24-25	
	Actual	Original	Estimate	Request	Recommend	Adopted
Instructional Programs	101,110,432	104,812,748	103,812,748	117,715,282	107,642,286	109,288,002
Support Services	46,418,520	48,584,434	48,584,434	55,090,829	50,376,660	50,376,660
Ancillary Services	73,588	77,022	77,022	87,337	79,864	79,864
Non-Programmed Charges	9,479,984	9,922,325	9,922,325	11,251,116	10,288,349	10,288,349
Capital Program	5,701,456	5,701,456	5,701,456	5,701,456	7,408,261	7,408,261
Total	<u>162,783,980</u>	<u>169,097,985</u>	<u>168,097,985</u>	<u>189,846,020</u>	<u>175,795,420</u>	<u>177,441,136</u>
Current Expense	157,082,524	163,396,529	162,396,529	184,144,564	168,387,159	170,032,875
Capital Outlay	5,701,456	5,701,456	5,701,456	5,701,456	7,408,261	7,408,261
Debt Service	52,170,454	61,961,762	59,866,080	61,777,164	61,777,164	61,777,164
Total	<u>214,954,434</u>	<u>231,059,747</u>	<u>227,964,065</u>	<u>251,623,184</u>	<u>237,572,584</u>	<u>239,218,300</u>
	FY 22-23	FY 2	3-24		FY 24-25	
	Actual	Original	Estimate	Request	Recommend	Adopted
Instructional Programs						
Regular	52,803,927	53,252,234	53,252,234	60,383,738	52,716,651	54,291,367
Special Population	8,309,522	8,697,249	8,697,249	9,861,979	9,018,081	9,018,081
Alternative	2,459,609	2,574,376	2,574,376	2,919,135	2,669,342	2,669,342
School Leadership	15,299,862	16,013,762	16,013,762	18,158,314	16,604,492	16,604,492
Co-Curricular	4,279,585	4,479,273	4,479,273	5,079,134	4,644,508	4,644,508
School Based Support	17,957,927	18,795,854	18,795,854	21,312,982	19,489,212	19,489,212
Budget Reserve-Classified Pay	-	1,000,000	-	-	500,000	500,000
Computer Refresh (one-time)	-	-	-	-	2,000,000	2,071,000
Total Instructional Programs	101,110,432	104,812,748	103,812,748	117,715,282	107,642,286	109,288,002
Support Services						
Support & Development	2,232,283	2,336,443	2,336,443	2,649,338	2,422,632	2,422,632
Special Population Support	560,500	586,653	586,653	665,217	608,294	608,294
Alternative Programs Support	368,745	385,951	385,951	437,637	400,188	400,188
Technology Support	2,322,945	2,431,335	2,431,335	2,756,938	2,521,024	2,521,024
Operational Support	29,258,828	30,624,061	30,624,061	34,725,215	31,753,749	31,753,749
Financial & HR	5,949,698	6,227,314	6,227,314	7,061,272	6,457,033	6,457,033
Accountability	948,429	992,683	992,683	1,125,622	1,029,302	1,029,302
System-Wide Pupil Support	1,327,072	1,388,994	1,388,994	1,575,007	1,440,232	1,440,232
Policy, Leadership & PR	3,450,020	3,611,000	3,611,000	4,094,583	3,744,206	3,744,206
Total Support Services	46,418,520	48,584,434	48,584,434	55,090,829	50,376,660	50,376,660
Ancillary Services						
Community Services	60,726	63,560	63,560	72,072	65,905	65,905
Nutrition Services	12,862	13,462	13,462	15,265	13,959	13,959
Total Anciallary Services	73,588	77,022	77,022	87,337	79,864	79,864
Non-Programmed Charges	0.470.004	0.022.225	0.022.225	44 254 446	40 200 240	10 200 240
Charter Schools	9,479,984	9,922,325	9,922,325	11,251,116	10,288,349	10,288,349
Total Non-Programmed Charges		9,922,325	9,922,325	11,251,116	10,288,349	10,288,349
Total Current Expense	157,082,524	163,396,529	162,396,529	184,144,564	168,387,159	170,032,875
Capital Outlay	057 200	057 200	057 200	057 200	057 200	057 200
Regular	857,208	857,208	857,208	857,208	857,208	857,208
Special Population	135,000	135,000	135,000	135,000	135,000	135,000
Operational Support	2,970,748 1,500	2,970,748 1,500	2,970,748	2,970,748 1,500	2,970,748	2,970,748 1,500
Accountability System Wide		2,000	1,500 2,000	2,000	1,500 2,000	
Tfr to Education Facilities CPO	2,000 1,735,000		2,000 1 735 000		2,000 1 735 000	2,000 1 735 000
Tfr to County Facilities CPO	1,733,000	1,735,000	1,735,000	1,735,000	1,735,000 1,706,805	1,735,000 1,706,805
Total Capital Outlay	5,701,456	5,701,456	5,701,456	5,701,456	7,408,261	1,706,805 7,408,261
Total	3,701,436 162,783,980	3,701,436 169,097,985	3,701,436 168,097,985	3,701,436 189,846,020	7,408,261 175,795,420	7,408,261 177,441,136
10tai	102,703,300	109,097,983		107,040,040	<u>11-1,15-1,44U</u>	1// 4 41/130

N.C. COOPERATIVE EXTENSION

Department Mission: Cooperative Extension partners with communities to deliver education and technology that enrich the lives, land, and economy of Forsyth County Citizens.

Program Descriptions:

<u>Soil and Water</u> – provides educational support to the Soil and Water Conservation District, provides state cost share assistance to local farmers and urban residents for installation of Best Management Practices, and works to preserve the county's working farmland.

<u>Economic Assistance</u> - provides training and advice to improve farm profitability, sustainability and environmental quality; educates and assists urban horticulture clients, large field crop, small farmers and urban farmers.

<u>Family and Consumer Science</u> - helps improve quality of living in the areas of food safety, preservation, nutrition and financial management, child development elder care, home management and indoor pest management.

<u>Community and Rural Development</u> - teaches leadership and community development to build community through community gardens, service on local boards and presenting at community events in an effort to increase access to healthy, local food.

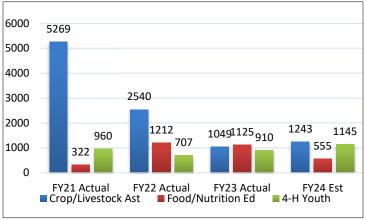
<u>Youth Development</u> - teaches science, technology, life skills and community service to youth ages 5-18.

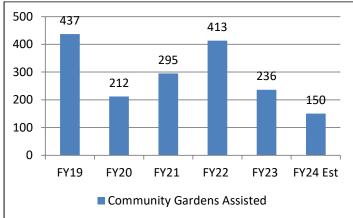
Current Initiatives:

 Provide technical and educational assistance to community, home, and commercial gardeners.

- Provide research-based educational information for farmers, inclusive of training and support to increase profitability, higher yields and better-quality products.
- Develop community leadership and capacity through asset-based community development model, such as the community gardening program.
- Support resident-led community gardening efforts to increase access to healthy food, improve environmental stewardship, cooking and nutrition, health, leadership, and career readiness.
- Promote positive behavior changes while elevating youth knowledge and skills in gardening, environmental stewardship, cooking and nutrition, health, leadership, career readiness, STEM, robotics, and large/small livestock.
- Provide Family and Consumer Sciences, researchbased education, and assistance to families to improving their quality of life, financial stability, elder care, childcare and home management.
- Provide educational programs for youth and adults about foods and nutrition, wellness, exercise and health and mindfulness.
- Create positive change by increasing youth-adult action and activity in natural resources and environmental sustainability.
- Provide a livestock program designed as a unique opportunity to utilize animals and educational projects to enhance producer knowledge.

Performance Measures:





Program Participants

Horticulture Calls Assisted

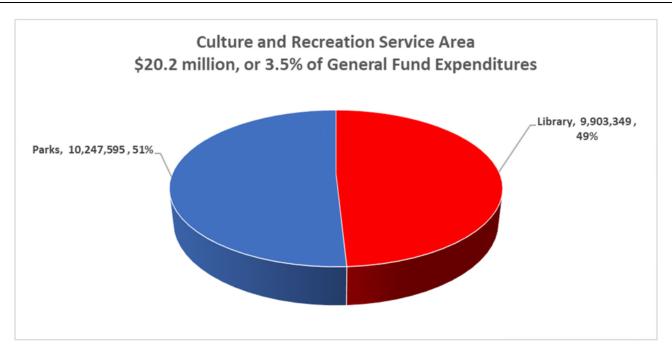
Budget Highlights: The FY25 Adopted Budget for Cooperative Extension is a net County dollar increase of \$65,855. This increase is driven by increases Salaries and Benefits for County and State employees and the conversion of a current part-time Soil and Water Conservationist position into a full-time position that was approved by the Board of Commissioners.

N.C. COOPERATIVE EXTENSION

PROGRAM SUMMARY						
	FY 22-23	FY 23	3-24		FY 24-25	
	Actual	Original	Estimate	Request	Recommend	Adopted
NC Cooperative Extension	765,654	940,644	731,144	955,633	955,633	955,633
Soil & Water	184,010	309,632	284,790	1,244,215	1,244,215	1,281,437
TOTAL	949,664	1,250,276	<u>1,015,934</u>	2,199,848	2,199,848	2,237,070
	FY 22-23	FY 23	3-24		FY 24-25	
	Actual	Original	Estimate	Request	Recommend	Adopted
<u>EXPENDITURES</u>						
Personal Services						
Salaries & Wages	154,174	188,928	163,091	202,500	202,500	223,757
Employee Benefits	118,164	126,293	101,747	128,473	128,473	144,438
Total Personal Services	272,338	315,221	264,838	330,973	330,973	368,195
Operating Expenditures						
Maintenance Service	1,947	4,350	3,470	4,360	4,360	4,360
Rent	754	1,320	870	1,870	1,870	1,870
				-	ce rental at Tang	
Utility Services	26,544	38,457	32,840	34,325	34,325	34,325
						/ater & sewer
Other Purchased Services	475,450	654,777	523,777	1,584,033	1,584,033	1,584,033
Includes salary/fringe for	•			-	· ·	
Training & Conference	9,698	23,953	16,692	28,480	28,480	28,480
General Supplies	31,406	46,603	43,044	48,418	48,418	48,418
					eral supplies, smo	
Operating Supplies	27,510	49,389	45,159	44,520	44,520	44,520
Other Operating Costs	4,651	11,454	7,444	12,414	12,414	12,414
				mberships, administration costs, insurance clai		
Total Operating Exps.	577,960	830,303	673,296	1,758,420	1,758,420	1,758,420
Capital	29,950	-	-	-	-	-
Payments T/O Agencies	69,416	104,752	77,800	110,455	110,455	110,455
TOTAL EXPENDITURES	949,664	<u>1,250,276</u>	<u>1,015,934</u>	2,199,848	<u>2,199,848</u>	2,237,070
REVENUES	123,818	218,323	206,856	1,120,262	1,120,262	1,120,262
POSITIONS (FT/PT)	17/2	18/3	18/3	19/3	18/3	19/2



CULTURE & RECREATION SERVICE AREA



Operating Goals & Objectives:

Create a community in which to live that is convenient and pleasant. This will be accomplished by:

- a. Preserving and expanding its parks and libraries.
- b. Providing a variety of materials, through the main library and nine (9) branch libraries and outreach programs, including research, genealogy, pleasure reading, audio-video, children's, career, education, and job related services, as well as public access computers and typewriters.
- c. Providing recreation programs at all County parks.
- d. Providing recreation programs at school sites and other County locations throughout the year.

FORSYTH COUNTY PUBLIC LIBRARIES

Department Mission: We equip, empower, and connect the community through library services.

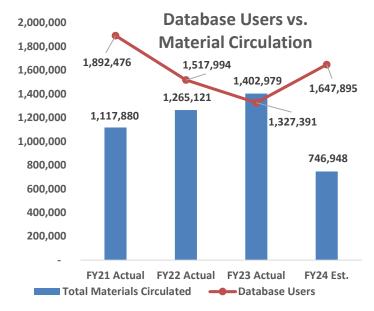
Goals:

- Be an effective leader and integral partner in our community's future.
- Strengthen Library collections, services, and programs to support community needs and interests.
- Create inspiring Library facilities that are valued as a source of community pride.
- Integrate appropriate technologies to improve services and information access.

Program Descriptions:

Central Library - provides research, genealogy, leisure reading, audio/visual, children's materials, and career education resources. The Library also offers public access computers, inter-library loans, and a number of on-line resources.

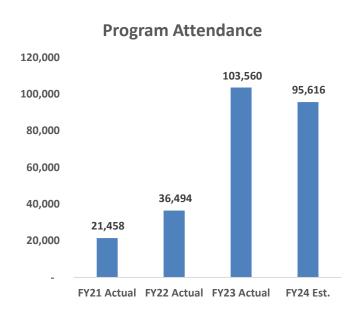
Performance Measures:



Extension Division – consists of nine branch libraries and the Outreach Services Departments which include Hispanic Services, Children's Outreach, and Homebound and Institutional services.

Current Initiatives:

- Identify and evaluate opportunities for collaboration or partnership.
- Evaluate current collections, services, programs, and staff development in support of the community's needs and interests.
- Work collaboratively with other departments to provide state of the art libraries by planning, and/or updating all library facilities.
- Maximize existing and emerging technology so that it complements traditional library services while strengthening staff competencies and infrastructure to support technology.
- Continue to implement the Library's Strategic Plan



Budget Highlights: The FY25 Adopted Budget reflects an increase in expenditures of \$131,168 or 1.34% over CYO, and a decrease in revenues of \$105,895 or 20.35% resulting in an overall increase in net County dollars of \$237,063 or 2.56%. Personal Services accounts for 87.3%% of the total increase of Expenditures due to annual salary increases and other increasing employee benefits, while the total Operating Budget is only increasing by 0.02%. The increase in the Materials and Supplies budget in addition to other smaller increases is almost completely offset by the removal of most of the Capital Outlay budget.

	PRO)GRA	M S	UMN	1ARY
--	-----	------	-----	-----	------

	FY 22-23	FY 23-24		FY 23-24		l-25
_	Actual	Original	Estimate	Request	Recommend	Adopted
Library Administration	1,888,122	2,611,105	2,132,741	2,637,525	2,578,583	2,578,583
Headquarter	728,248	826,369	658,491	750,021	748,521	748,521
Extension	393,194	364,304	405,935	465,462	465,462	465,462
Branches	5,154,607	5,970,403	5,704,393	6,110,783	6,110,783	6,110,783
TOTAL	8,164,171	9,772,181	8,901,560	9,963,791	9,903,349	9,903,349

FORSYTH COUNTY PUBLIC LIBRARIES

	FY 22-23		FY 23-24		FY 24	1-25
	Actual	Original	Estimate	Request	Recommend	Adopted
EXPENDITURES						
Personal Services						
Salaries & Wages	4,361,683	5,167,059	4,575,304	5,342,728	5,320,591	5,320,591
Other Employee Benefits	7,500	-	-	-	-	-
Employee Benefits	1,952,821	2,275,219	2,126,812	2,345,434		2,328,629
Total Personal Services	6,322,004	7,442,278	6,702,116	7,688,162	7,649,220	7,649,220
0						
Operating Expenditures	20.440	71 205	71 205	71 205	71 205	71 205
Maintenance Service	38,440	71,395	71,395	71,395	71,395	71,395
Rent	5,316	6,105	6,761	6,205	6,205	6,205
Kerre	3,310	0,103	0,701	0,203	0,203	0,203
Utility Services	362,116	418,518	418,542	418,518	418,518	418,518
,	•	•	ŕ	,	ŕ	•
Other Purchased Services	446,216	547,610	538,173	557,710	552,710	552,710
Travel	14,846	31,060	31,310	34,217	32,717	32,717
General Supplies	71,471	80,330	80,030	85,530	85,530	85,530
Onerating Counties	975 566	1 020 005	1 024 722	1 074 220	1.050.330	1 050 220
Operating Supplies	875,566	1,029,005	1,024,723	1,074,330	1,059,330	1,059,330
Other Operating Costs	28,196	20,660	21,010	20,660	20,660	20,660
		_0,000	,	_0,000		memberships
Total Operating Exps.	1,842,167	2,204,683	2,191,944	2,268,565	2,247,065	2,247,065
Capital Outlay	-	125,220	7,500	7,064	7,064	7,064
Total Expenditures	<u>8,164,171</u>	9,772,181	<u>8,901,560</u>	9,963,791	9,903,349	<u>9,903,349</u>
<u>REVENUES</u>	<u>599,930</u>	520,387	421,492	414,492	414,492	414,492
ILV LIVOLS	<u> </u>	<u> </u>	<u> </u>	<u> </u>	<u> </u>	717,72
POSITIONS (FT/PT)	94/46	94/46	94/46	94/47	94/46	94/46

PARKS

Department Mission: To operate, develop, and maintain a park system to meet the recreational needs of park visitors.

Goals:

- Provide extraordinary, safe, and well-maintained facilities to ensure that recreational and leisure opportunities are available for park visitors.
- Provide economic development impact through facilities with provision of leisure activities, such as Festival of Lights, golf, and events at amphitheaters.
- Actively look to retain open space and develop county assets to expand recreational and leisure opportunities for park visitors.

Program Descriptions:

Administration - provides human resources support, financial controls and reporting, and management of the parks system.

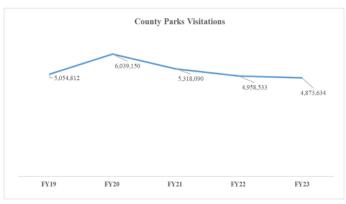
Park Maintenance - provides maintenance at parks and their associated facilities.

Park Operations - provides improvements and recreational programming at all County Parks.

Current Initiatives:

- Continue renovations of park facilities using 2/3rds bonds funding.
- Complete park projects designated with 2016 bond referendum funds.
- Complete Belews Lake site development.
- Meet/exceed Tanglewood \$1.5 million net subsidy.
- Achieve a high level of customer satisfaction.
- Maintain/improve visitation levels at County parks.
- Implement new facilities reservation system.
- Maintain/improve facility and shelter use rates at County parks.
- Maintain quality recreational and leisure activities.

Performance Measures:



TWP Golf Rounds Played

FY21

58,597

FY20

41,848

FY19

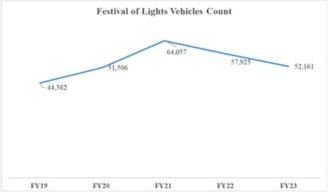
63,838

58,366

FY22

FY23







PARKS

Budget Highlights: The FY25 Recommended Budget consists of \$10,247,595 in expenditures and \$6,280,220 in revenue, resulting in a net County dollar impact of \$3,967,375. Compared with the Current Year Original (CYO) budget, the FY25 Recommended Budget reflects an increase of \$310,483 or 3.12% in expenditures and \$494,552, or 8.55% in revenue, decreasing the net County dollar impact by \$184,069 or 4.43%.

The primary budget driver is Operating Expenses which increased \$172,052 or 5.13% over the CYO Budget.

The main offsets to the increases are Tanglewood Park revenues – driven by adjustments in Golf Course fees for FY25. Other offsets include Other Operating Costs due to the transfer of claims to Non-Departmental, and Guilford County's contribution to the net operating agreement at Triad Park.

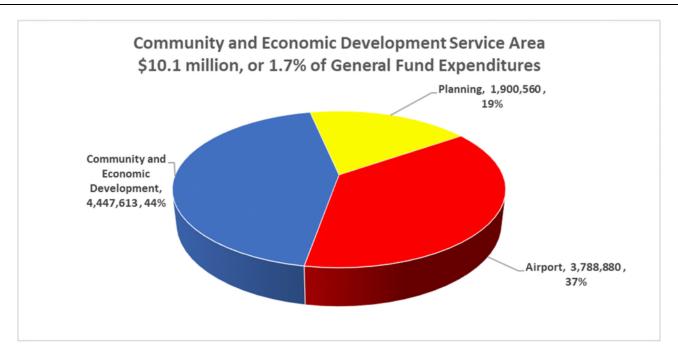
PROGRAM SUMMARY

	FY 22-23	FY 23-24		Y 22-23 FY 23-24			FY 24-25	
	Actual	Original	Estimate	Request	Recommend	Adopted		
Administration	705,937	635,552	547,758	683,837	683,837	683,837		
Park Maintenance	492,689	598,969	525,258	685,603	629,813	629,813		
Tanglewood Park	5,631,854	6,433,010	5,943,847	6,862,102	6,727,102	6,727,102		
Triad Park	878,323	1,420,445	1,156,816	1,426,454	1,412,954	1,412,954		
Community Parks	585,444	849,136	616,572	856,584	793,889	793,889		
TOTAL	<u>8,294,247</u>	9,937,112	<u>8,790,251</u>	<u>10,514,580</u>	<u>10,247,595</u>	<u> 10,247,595</u>		

PARKS

Nation
Personal Services Salaries & Wages 3,788,187 4,278,642 3,829,021 4,624,621 4,624,621 4,624,621 Other Employee Benefits 8,701 450 1,167 450 450 450 Employee Benefits 1,536,069 2,067,043 1,560,885 1,832,495 1,832,495 1,832,495 Total Personal Services 5,332,957 6,346,135 5,391,073 6,457,566
Salaries & Wages 3,788,187 4,278,642 3,829,021 4,624,621
Other Employee Benefits 8,701 450 1,167 450 450 450 Employee Benefits 1,536,069 2,067,043 1,560,885 1,832,495 2,832,000 2,330,200 2,330,200 2,330,200 2,330,200 2,312,000 2,32,100 1,824,205 1,824,205
Total Personal Services 1,536,069 2,067,043 1,560,885 1,832,495 1
Total Personal Services 1,536,069 2,067,043 1,560,885 1,832,495 1
Operating Expenditures Professional Fees 213,901 299,720 216,620 330,310 293,020 293,020 Maintenance Service 263,418 325,922 411,700 358,659 341,659 341,659 Rent 199,387 215,240 209,230 288,230 287,480 287,480 Golf cart lease, light tower, digital message board, water color rentals It litity Services 473,851 602,975 502,190 596,740 541,295 541,295 Clithig Services 473,851 602,975 502,190 596,740 541,295 541,295 Telectricity, natural gas, public water and sewer accounts that serve Parks sites and facilities Clithig Services 664,381 812,600 829,213 903,295 899,04
Professional Fees 213,901 299,720 216,620 330,310 293,020 293,020 Maintenance Service 263,418 325,922 411,700 358,659 341,659 341,659 Rent 199,387 215,240 209,230 288,230 287,480 287,480 Utility Services 473,851 602,975 502,190 596,740 541,295 541,295 Other Purchased Services 664,381 812,600 829,213 903,295 899,045 899,045 Bank charges, insurance premiums, geese control, telephone lines, life guards, tree removal 14,875 14,875 14,875 General Supplies 343,633 432,815 473,325 456,425 450,175 450,175 Gil & Gasoline 23,984 32,000 28,000 23,500 23,500 23,500 23,500 23,500 498,100 498,100 498,100 498,100 69,00 168,900 168,900 168,900 168,900 168,900 168,900 168,900 168,900 168,900 168,900 168,900
Professional Fees 213,901 299,720 216,620 330,310 293,020 293,020 Maintenance Service 263,418 325,922 411,700 358,659 341,659 341,659 Rent 199,387 215,240 209,230 288,230 287,480 287,480 Utility Services 473,851 602,975 502,190 596,740 541,295 541,295 Other Purchased Services 664,381 812,600 829,213 903,295 899,045 899,045 Bank charges, insurance premiums, geese control, telephone lines, life guards, tree removal 14,875 14,875 14,875 General Supplies 343,633 432,815 473,325 456,425 450,175 450,175 Gil & Gasoline 23,984 32,000 28,000 23,500 23,500 23,500 23,500 23,500 498,100 498,100 498,100 498,100 69,00 168,900 168,900 168,900 168,900 168,900 168,900 168,900 168,900 168,900 168,900 168,900
Contracted security services and events Maintenance Service 263,418 325,922 411,700 358,659 341,659 341,659 Rent 199,387 215,240 209,230 288,230 287,480 287,480 Golf cart lease, light tower, digital message board, water cooler rentals Itility Services 473,851 602,975 502,190 596,740 541,295 541,295 Electricty, natural gas, public water and sewer accounts that serve Parks sites and facilities 899,045 899,045 899,045 Other Purchased Services 664,381 812,600 829,213 903,295 899,045 899,045 Bank charges, insurance premiums, geese counts, Itelephone lines, life guards, tree removal 8,900 13,275 13,050 14,875 14,875 14,875 14,875 14,875 14,875 14,875 14,875 14,875 14,875 14,875 14,875 14,875 14,875 14,875 14,875 14,875 450,175 450,175 450,175 450,175 450,175 450,175 450,175 </td
Maintenance Service 263,418 325,922 411,700 358,659 341,659 341,659 Rent 199,387 215,240 209,230 288,230 287,480 287,480 Golf cart lease, light tower, digital message board, water cooler rentals Utility Services 473,851 602,975 502,190 596,740 541,295 541,295 Electricity, natural gas, public water and sewer accounts that serve Parks sites and facilities Other Purchased Services 664,381 812,600 829,213 903,295 899,045 899,045 Bank charges, insurance premiums, geese control, telephone lines, life guards, tree removal Training & Conference 8,900 13,275 13,050 14,875 <
Rent 199,387 215,240 209,230 288,230 287,480 287,480 Golf cart lease, light tower, digital message board, water color rentals Utility Services 473,851 602,975 502,190 596,740 541,295 541,295 Electricity, natural gas, public water and sewer accounts that serve Parks sites and facilities Other Purchased Services 664,381 812,600 829,213 903,295 899,045 899,045 Bank charges, insurance premiums, geese control, telephone lines, life guards, tree removal Training & Conference 8,900 13,275 13,050 14,875 14
Golf cart lease, light tower, digital message board, water coler rentals Utility Services 473,851 602,975 502,190 596,740 541,295 541,295 Electricity, natural gas, public water and sewer accounts that serve Parks sites and facilities Other Purchased Services 664,381 812,600 829,213 903,295 899,045 899,045 Bank charges, insurance premiums, geese control, telephone lines, life guards, tree removal Training & Conference 8,900 13,275 13,050 14,875 14,875 14,875 Professional development, pesticide training, golf semiar, certification maintenance General Supplies 343,633 432,815 473,325 456,425 450,175 450,175 Includes uniforms, repair supplies, janitorial supplies, small equipment, office supplies Oil & Gasoline 23,984 32,000 28,000 23,500 23,500 23,500 Gasoline/diesel for equipment/vehicles at Tanglewood and Triad Parks Operating Supplies 398,297 480,600 492,700 503,100 498,100 498,100 Sand, sod/seed, pesticides, fertilizer, range balls, paint, lumber, locks, shingles, co
Utility Services 473,851 602,975 502,190 596,740 541,295 541,295 Other Purchased Services 664,381 812,600 829,213 903,295 899,045 899,045 Bank charges, insurance premiums, geese control, telephone lines, life guards, tree removal Training & Conference 8,900 13,275 13,050 14,875 14,875 14,875 Professional development, pesticide training, golf seminar, certification maintenance General Supplies 343,633 432,815 473,325 456,425 450,175 450,175 Includes uniforms, repair supplies, janitorial supplies, small equipment, office supplies Oil & Gasoline 23,984 32,000 28,000 23,500 23,500 23,500 23,500 23,500 23,500 23,500 23,500 498,100 498,100 Sand, sod/seed, pesticides, fertilizer, range balls, paint, lumber, locks, shingles, concrete Inventory Purchases 132,139 128,400 135,500 168,900 168,900 168,900 168,900
Other Purchased Services $664,381 812,600 829,213 903,295 899,045 899,045$ $Bank \ charges, \ insurance \ premiums, \ geese \ control, \ telephone \ lines, \ life \ guards, \ tree \ removal$ $Training \& \ Conference \qquad 8,900 \qquad 13,275 \qquad 13,050 \qquad 14,875 \qquad 14,875 \qquad 14,875$ $Professional \ development, \ pesticide \ training, \ golf \ seminar, \ certification \ maintenance$ $General \ Supplies \qquad 343,633 \qquad 432,815 \qquad 473,325 \qquad 456,425 \qquad 450,175 \qquad 450,175$ $Includes \ uniforms, \ repair \ supplies, \ janitorial \ supplies, \ small \ equipment, \ office \ supplies$ $Oil \& \ Gasoline \qquad 23,984 \qquad 32,000 \qquad 28,000 \qquad 23,500 \qquad 23,500 \qquad 23,500$ $Gasoline/diesel \ for \ equipment/vehicles \ at \ Tanglewood \ and \ Triad \ Parks$ $Operating \ Supplies \qquad 398,297 \qquad 480,600 \qquad 492,700 \qquad 503,100 \qquad 498,100 \qquad 498,100$ $Sand, \ sod/seed, \ pesticides, \ fertilizer, \ range \ balls, \ paint, \ lumber, \ locks, \ shingles, \ concrete$ $Inventory \ Purchases \qquad 132,139 \qquad 128,400 \qquad 135,500 \qquad 168,900 \qquad 168,900 \qquad 168,900$
Other Purchased Services $664,381$ $812,600$ $829,213$ $903,295$ $899,045$ $899,045$ Bank charges, insurance premiums, geese control, telephone lines, life guards, tree removalTraining & Conference $8,900$ $13,275$ $13,050$ $14,875$ $14,875$ $14,875$ Professional development, pesticide training, golf seminar, certification maintenanceGeneral Supplies $343,633$ $432,815$ $473,325$ $456,425$ $450,175$ $450,175$ Includes uniforms, repair supplies, janitorial supplies, small equipment, office suppliesOil & Gasoline $23,984$ $32,000$ $28,000$ $23,500$ $23,500$ $23,500$ Gasoline/diesel for equipment/vehicles at Tanglewood and Triad ParksOperating Supplies $398,297$ $480,600$ $492,700$ $503,100$ $498,100$ $498,100$ Sand, sod/seed, pesticides, fertilizer, range balls, paint, lumber, locks, shingles, concreteInventory Purchases $132,139$ $128,400$ $135,500$ $168,900$ $168,900$ $168,900$
Training & Conference $8,900$ $13,275$ $13,050$ $14,875$
Training & Conference 8,900 13,275 13,050 14,875 14,875 14,875 14,875 Professional development, pesticide training, golf seminar, certification maintenance General Supplies 343,633 432,815 473,325 456,425 450,175 450,175 Includes uniforms, repair supplies, janitorial supplies, small equipment, office supplies Gasoline/diesel for equipment/vehicles at Tanglewood and Triad Parks Operating Supplies 398,297 480,600 492,700 503,100 498,100 498,100 Sand, sod/seed, pesticides, fertilizer, range balls, paint, lumber, locks, shingles, concrete Inventory Purchases 132,139 128,400 135,500 168,900 168,900 168,900
General Supplies 343,633 432,815 473,325 456,425 450,175 450,175 $Includes \ uniforms, repair \ supplies, janitorial \ supplies, small \ equipment, office \ supplies}$ Oil & Gasoline 23,984 32,000 28,000 23,500 23,500 23,500 23,500 $Gasoline/diesel \ for \ equipment/vehicles \ at \ Tanglewood \ and \ Triad \ Parks$ Operating Supplies 398,297 480,600 492,700 503,100 498,100 498,100 $Sand, sod/seed, \ pesticides, fertilizer, range \ balls, \ paint, \ lumber, \ locks, \ shingles, \ concrete$ Inventory Purchases 132,139 128,400 135,500 168,900 168,900 168,900
General Supplies 343,633 432,815 473,325 456,425 450,175 450,175 Includes uniforms, repair supplies, janitorial supplies, small equipment, office supplies Oil & Gasoline 23,984 32,000 28,000 23,500 23,500 23,500 23,500 Gasoline/diesel for equipment/vehicles at Tanglewood and Triad Parks Operating Supplies 398,297 480,600 492,700 503,100 498,100 498,100 Sand, sod/seed, pesticides, fertilizer, range balls, paint, lumber, locks, shingles, concrete Inventory Purchases 132,139 128,400 135,500 168,900 168,900 168,900
Oil & Gasoline 23,984 32,000 28,000 23,500 23,500 23,500 23,500
Oil & Gasoline 23,984 32,000 28,000 23,500 23,500 23,500 Gasoline/diesel for equipment/vehicles at Tanglewood and Triad Parks Operating Supplies 398,297 480,600 492,700 503,100 498,100 498,100 Sand, sod/seed, pesticides, fertilizer, range balls, paint, lumber, locks, shingles, concrete Inventory Purchases 132,139 128,400 135,500 168,900 168,900 168,900
Gasoline/diesel for equipment/vehicles at Tanglewood and Triad Parks Operating Supplies 398,297 480,600 492,700 503,100 498,100 498,100 Sand, sod/seed, pesticides, fertilizer, range balls, paint, lumber, locks, shingles, concrete Inventory Purchases 132,139 128,400 135,500 168,900 168,900 168,900
Operating Supplies 398,297 480,600 492,700 503,100 498,100 498,100
Sand, sod/seed, pesticides, fertilizer, range balls, paint, lumber, locks, shingles, concrete Inventory Purchases 132,139 128,400 135,500 168,900 168,900 168,900
Inventory Purchases 132,139 128,400 135,500 168,900 168,900 168,900
Alcohol, food, and merchandise for resale at Tanalewood Park
Alconoi, joud, and increndingse joi resule at rangewood rank
Other Operating Costs 162,693 10,950 7,650 8,500 8,500 8,500
Permit fees, audiometric testing services, memberships and dues
Total Operating Exps. 2,884,584 3,354,497 3,319,178 3,652,534 3,526,549 3,526,549
Capital Outlay 76,706 85,000 80,000 253,000 112,000 112,000
Land Improvements, Lifecycle replacement equipment
Transfer t/o funds - 151,480 - 151,480 151,480 151,480
TOTAL EXPENDITURES <u>8,294,247</u> <u>9,937,112</u> <u>8,790,251</u> <u>10,514,580</u> <u>10,247,595</u> <u>10,247,595</u>
10 TAL EAFENDHORES <u>8,234,247</u> <u>3,537,112</u> <u>8,730,231</u> <u>10,314,360</u> <u>10,247,333</u> <u>10,247,333</u>
REVENUES5,282,0225,785,6685,737,3606,280,2206,280,2206,280,220
<u>FEVENUES</u> <u>5,282,022</u> <u>5,785,668</u> <u>5,737,360</u> <u>6,280,220</u> <u>6,280,220</u> <u>6,280,220</u>
POSITIONS (FT/PT) 66/119 67/120 67/125 68/127 68/127 68/127

COMMUNITY & ECONOMIC DEVELOPMENT SERVICE AREA



Operating Goals & Objectives:

Create a community with economic opportunities for everyone. This will be accomplished by:

- a. Assisting and expanding existing businesses, as well as recruiting targeted new industry to Forsyth County.
- b. Providing affordable housing for low and moderate-income residents.
- c. Developing a comprehensive plan to guide land use, development and public investment decisions in the County.
- d. Providing planning and zoning information to the public.
- e. Managing, operating, maintaining, and developing Smith Reynolds Airport to meet the current and future aviation facilities and service needs of the Piedmont Triad.
- f. Transforming Smith Reynolds Airport to become a catalyst for community and economic development.

AIRPORT

Department Mission: To manage, operate, maintain, and develop Smith Reynolds Airport to meet the current and future aviation facility and service needs of the Piedmont Triad and North Carolina.

Goals:

- Capitalize upon the existing and future assets at Smith Reynolds Airport.
- Transform Smith Reynolds Airport into a catalyst for community and economic development.
- Continue integrating the airport staff into the established County culture by stressing the WeCare Principles and County government activities.

Program Descriptions:

Airport Administration – provides management support to airport operations through the implementation of human resources, financial, project, and grant management.

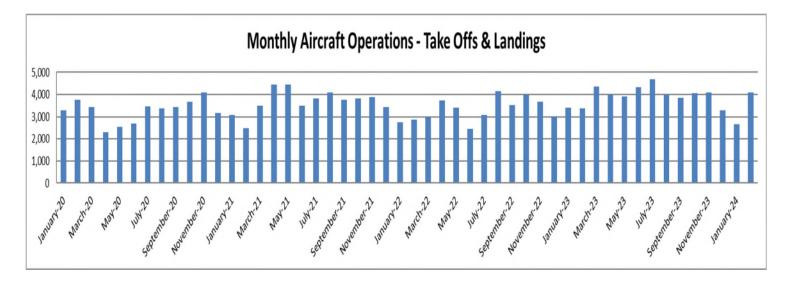
Facilities – maintains and repairs airport buildings to ensure a safe and pleasant environment for tenants, the public, and staff.

Airfield Maintenance – provides safe aircraft movement surfaces, roads, walkways, and other exterior airport infrastructure through efficient and effective inspections, repairs, and maintenance management procedures. Duties include ground maintenance, snow, and wildlife removal.

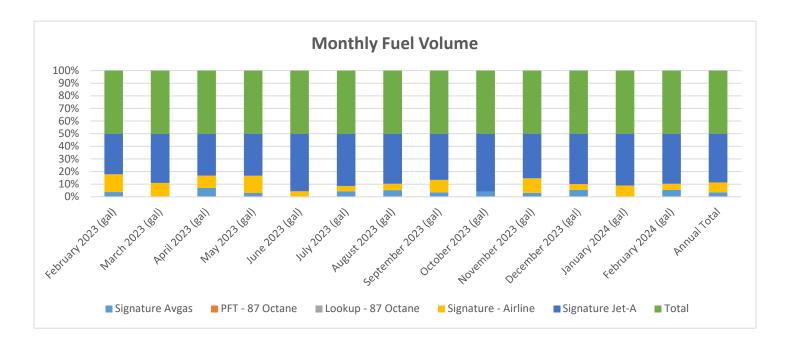
Current Initiatives:

- To maintain safety, the Airport Department will keep approaches clear of obstacles and take measures to maintain the Airport's Federal Aviation Regulation (FAR) Part 139 certificate.
- Implement vision and share the importance of the Airport to the community while developing it as an economic catalyst.
- Identify the needed airside, landside, and airspace improvements and establish a schedule for short, intermediate, and long-term improvements to ensure that they are financially feasible.
- Identify and incubate new business at the Airport to expand aviation-related business clusters.
- Foster and maintain good relationships with internal and external customers, stakeholders, and community neighbors. Communicate information in a timely and accurate manner.

Performance Measures:



AIRPORT



Budget Highlights:

The FY25 Adopted Budget for the Airport consists of \$3,788,880 in revenue and \$3,577,188 in expenditures, resulting in \$211,692 in Net Operating Income (NOI), which is budgeted in Reserves to balance the budget at \$3,788,880. This reflects a \$360,577 decrease in Net Operating Income over the FY24 Budget and is driven by a \$114,885 decrease in revenue, offset by a \$245,692 increase in expenditures.

Expenditures consist of \$2,368,909 in operational costs and \$1,208,279 in debt service obligation. This reflects an increase of \$312,692, or 9.58% over FY24 budgeted expenditures, driven primarily by an increase in Personal Services and Purchased Services.

Revenue reflects a decrease of \$114,885 or 2.94% from the FY24 Budget.

PROGRAM SUMMARY

	FY 22-23	FY 23-24			FY 23-24		
	Actual	Original	Estimate	Request	Recommend	Adopted	
Airport Administration	1,345,352	2,324,527	530,534	1,989,353	1,989,153	1,989,153	
Airport Maintenance	535,844	547,816	524,576	600,226	600,226	600,226	
Airport Facilities	887,059	1,031,422	1,103,533	1,199,501	1,199,501	1,199,501	
Total	2,768,255	3,903,765	2,158,643	3,789,080	3,788,880	3,788,880	

AIRPORT

	FY 22-23	FY 23-			FY 23-24	_
	Actual	Original	Estimate	Request	Recommend	Adopted
<u>EXPENDITURES</u>						
Personal Services						
Salaries & Wages	662,054	684,737	660,789	713,926	713,926	713,926
Other Employee Benefits	3,563	2,500	2,340	940	940	940
Employee Benefits	245,899	244,655	239,156	288,868	288,868	288,868
Total Personal Services	911,516	931,892	902,285	1,003,734	1,003,734	1,003,734
Operating Expenditures						
Professional Fees	1,177	100	3,238	20,150	20,150	20,150
	•		•	· ·	or commissions, sto	-
Maintenance Service	164,689	233,630	256,830	387,917	387,917	387,917
					al, elevator maint.,	· ·
Rent	2,038	9,130	13,130	9,130	9,130	9,130
	Projects at Airf	ield and Maintena	nce shops: lighting	, excavator, equi	pment to cut slope	s, water cooler
Utility Services	641,279	619,916	650,417	656,168	656,168	656,168
	Wat	er/sewer utility se	rvice charges to m	etered accounts	at Airport properti	es; natural gas
Construction Services	-	_	-	-	-	-
			Co.	sts budgeted for j	fence repair and de	emolition costs.
Other Purchased Services	100,502	119,761	123,042	129,220	129,020	129,020
	Insurance _I	premiums, alarm n	nonitoring, mainte	enance software,	Quick Books, telep	hones/telecom
Training & Conference	17,947	11,600	11,900	14,090	14,090	14,090
	Tr	raining & travel for	r professional deve	lopment and mai	intenance of contin	uing education
General Supplies	46,033	60,150	63,225	73,150	73,150	73,150
	Building repair sup	oplies & tools, maii	ntenance shop sup	plies, uniforms, o	ffice supplies, ID bo	adges, cleaners
Oil & Gasoline	11,047	12,360	15,000	15,000	15,000	15,000
	Electric and	natural gas service	e to Airport propei	rties, and gasoline	e and diesel service	for equipment
Operating Supplies	38,708	40,720	45,801	56,800	56,800	56,800
	Ballasts & bulbs, sno	ow melt, equipmei	nt tires for mowers	s & tractors, airfi	eld lighting, whistle	s, bird bangers
Other Operating Costs	3,918	3,825	3,825	3,750	3,750	3,750
		Permit fees, au	diometric services,	memberships &	dues in professiona	ıl organizations
Total Operating Exps.	1,027,338	1,111,192	1,186,408	1,365,375	1,365,175	1,365,175
Contingency & Reserves	-	572,269	-	211,692	211,692	211,692
3 ,		•	Surplus re		for future capital a	
Capital Outlay	5,400	67,000	66,950	-	, , , <u>-</u>	
,	·	-	-	ment replacemen	it, improvements, l	and acquisition
Debt Service	824,000	1,221,412	-	1,208,279	1,208,279	1,208,279
	,		nto Capital Reserve		rvice on Limited O	
		•	,	•		3
TOTAL EXPENDITURES	2,768,255	3,903,765	2,158,643	3,789,080	3,788,880	3,788,880
Cost-Sharing Expenses	-	-	-	-	-	-
REVENUES	3,863,615	3,903,765	3,997,737	3,788,880	3,788,880	3,788,880
	3,303,013	<u> </u>	<u> </u>	3,, 30,000	<u> </u>	3,700,000
POSITIONS (FT/PT)	10/0	10/0	10/0	10/0	10/0	10/0
1 031110113 (11/11/	10/0	10/0	10/0	10/0	10,0	10/0



Department Mission: To provide affordable housing for low and moderate income residents in unincorporated areas and small municipalities by effective use for State and Federal Grant Programs; and to attract new industries and businesses which diversify and expand the economic base and create quality job opportunities; and to promote existing business expansion and new business formation.

Goals:

- Provide services to citizens in a caring and efficient manner
- Collaborate with community partners to increase the impact of work and create navigable systems to serve citizens.
- Foster an economic environment where all citizens have opportunities to lead prosperous, rewarding lives through partnering with & funding community agencies.
- Work with partners to establish Forsyth County as a community that is desirable to create, grow, and locate businesses.
- Increase the overall health and wealth of the community and its citizens.
- Develop a passionate, creative, and knowledgeable staff dedicated to serving the citizens of Forsyth County.
- Leverage dollars from other governmental, nonprofit, and private sources to maximize the impact of Forsyth County dollars.
- Use data to analyze community economic needs and trends and identify programs and strategies to address them.

Economic Development – working with community partners to increase the number of new businesses and jobs as well as workforce development efforts.

Rehabilitation and Home Ownership - rehabilitation of existing homes; building of new houses where appropriate; down payment assistance to first-time homebuyers.

Rental Construction Financing – provide subordinate, gap financing for tax credit multi-family affordable housing.

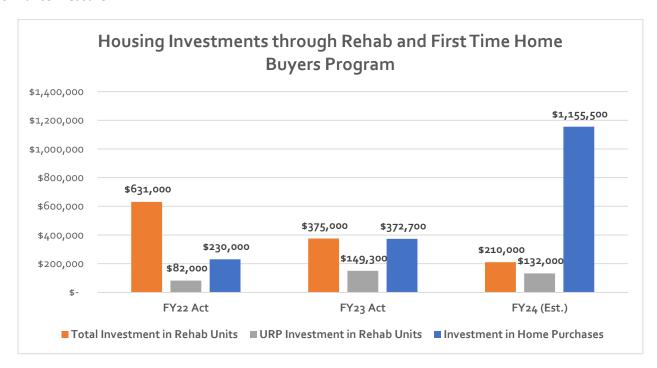
Minimum Housing Code Enforcement – protect the health and safety of residents while strengthening the values of surrounding property.

Current Initiatives:

 Provide quality housing rehabilitation services for low- and moderate-income homeowners.

- Utilize software to manage rehab activities.
- Recruit and maintain professional general and subcontractors to bid on rehabilitation projects.
- Market activities and programs to County citizens.
- Continue providing CPLP & HOME Down Payment Assistance to Low & Moderate Income Households.
- Provide increased assistance to County Loan Officer and create mechanisms for efficiencies in the loan process such as online applications.
- Partner with W-S to develop new affordable homes to low/moderate income households.
- Increase capacity of the IDA program through staffing, outreach to Latino community, and engaging additional funders, including City of WS.
- Fully implement software to manage code enforcement activities.
- Meet with municipalities served by County MHC to review the Code and answer questions.
- Increase community knowledge of MHC and CED department services.
- Expand number of inspections, hearings, orders, and dwellings brought into compliance & increase number of dilapidated dwellings cleared in the County primarily through volunteer demolition or where necessary by the County.
- Develop community grants as requested.
- Establish and grow partnerships in community coalitions such as the Asset Building Coalition.
- Increase engagement with ED partners to develop and implement an ED strategy.
- Create a greater knowledge of economic and workforce development resources to existing and recruited businesses.
- Identify and assist with the funding of critical economic development infrastructure projects
- Build business collaborative in targeted industries to address critical workforce issues
- Identify & apply for grant programs that assist in economic and workforce development efforts
- Research & implement strategies that address economic mobility with community partners
- Support & develop entrepreneurship among low and-moderate-income individuals.
- Explore partnerships with agencies such as the JCPC to increase economic resilience and mobility.
- Provide regular & strategic communication between ED partners and County leadership.

Performance Measure:



Budget Highlights: The Adopted Budget for FY25 is \$4,447,613 in expenditures and \$1,344,587 in revenues, reflecting a net County cost of \$3,103,026. This budget reflects a net County dollar increase of \$13,905, or 0.5% above the FY24 Adopted budget.

Expenditures are decreasing \$798,508, or 15.22% below the FY24 Adopted budget, driven by decreases in Other Agency – Economic Incentives. Another driver is Other Contractual Services due to a small business IDA match for the Winston-Salem Foundation.

The primary driver of the 37.1% revenue decrease is associated with economic development incentives due to decreases in NC Department of Commerce funds.

A portion of the Alternate Service Level request for \$77,745 for a Greater Winston-Salem, Inc. Economic Development Analyst was approved at \$50,000 to allow Greater Winston-Salem, Inc. to contract for this requested position.

	FY 22-23	FY 23-24		FY 24-25		
	Actual	Original	Estimate	Request	Recommend	Adopted
Administration	561,900	607,021	639,052	1,001,387	1,001,387	1,001,387
Emergency Rehab.	15,000	15,075	15,075	15,150	15,150	15,150
Property Abatement	6,669	53,650	26,380	51,050	51,050	51,050
Economic Development	2,630,473	4,570,375	2,862,818	3,407,771	3,330,026	3,380,026
TOTAL	3,214,042	5,246,121	3,543,325	4,475,358	4,397,613	4,447,613

	FY 22-23	FY 23	3-24		FY 24-25	
	Actual	Original	Estimate	Request	Recommend	Adopted
<u>EXPENDITURES</u>						
Personal Services						
Salaries & Wages	463,993	493,338	478,209	515,913	515,913	515,913
Other Employee Benefits	250	-	22,271	-	-	-
Employee Benefits	201,168	200,807	224,066	231,748	231,748	231,748
Total Personal Services	665,411	694,145	724,546	747,661	747,661	747,661
Operating Expenditures						
Professional & Technical Services	•	5,000	500	5,000	5,000	5,000
	•				o code enforcen	
Purchased Services	80,907	280,475	266,320	245,775	245,775	245,775
					, AmeriCorps Vi	
Training & Conference	8,808	8,700	8,700	10,000	10,000	10,000
		-	•	-	onferences, and	-
Materials and Supplies	7,270	3,150	6,621	2,950	2,950	2,950
					e supplies, smal	• •
Other Operating Costs	15,981	57,765	37,765	58,100	58,100	58,100
	<u>-</u>	_		•	ng fees, membe	•
Other Contracts, Grants	2,380,175	4,144,696	2,403,142	3,345,872	3,268,127	3,318,127
			•		ive and service	•
Transfer to Housing GPO	52,190	52,190	52,190	60,000	•	60,000
					r of matching fu	
Total Operating Exps.	2,548,631	4,551,976	2,775,238	3,727,697	3,649,952	3,699,952
Constitut Continue						
Capital Outlay	-	-	-	-	-	-
Total Expenditures	3,214,042	5,246,121	3,499,784	4,475,358	4,397,613	4,447,613
Total Experiultures	3,214,042	3,240,121	3,433,764	4,473,336	4,397,013	4,447,013
REVENUES	53,531	2,137,000	940,000	1,344,587	1,344,587	1,344,587
			<u> </u>			
POSITIONS (FT/PT)	9/1	8/1	8/1	8/1	8/1	8/1

ECONOMIC DEVELOPMENT PROGR		<u>RY</u>				
	FY 22-23	FY 23			FY 24-25	
-	Actual	Original	Estimate	Request	Recommend	Adopted
Economic Development	2,630,473	4,570,375	2,862,818	3,407,771		3,380,026
TOTAL	2,630,473	4,570,375	2,862,818	3,407,771	3,330,026	3,380,026
	FY 22-23	FY 23	3-24		FY 24-25	
	Actual	Original	Estimate	Request	Recommend	Adopted
<u>EXPENDITURES</u>						
Grantee Agencies:						
Downtown W-S Partnership	20,000	20,000	20,000	-	-	-
KVL Chamber of Commerce Greater Winston-Salem, Inc.	5,172 235,000	5,172 235,000	5,172 235,000	312,745	235,000	285,000
Film Commission	30,000	35,000	35,000	312,743	233,000	283,000
Center for Creative Economy	25,000	25,000	25,000	-	_	_
Subtotal Grantee Agencies	315,172	320,172	320,172	312,745	235,000	285,000
Inconting						
Incentives Wake Forest Univ. HIth Sci.	354,654	355,000	354,651	354,651	354,651	354,651
wake forest only. Then sei.	334,034	333,000	334,031		f 13 on Building	•
Caterpillar, Inc/Progress Rail	314,894	735,000	616,435	710,578	710,578	710,578
,				FY25 A	greement statu	ıs: 12 of 15.
Wexford WFU	206,941	225,000	204,850	225,000	225,000	225,000
				FY25 Ag	reement statu	s: 12 of 21.
Corning	153,948	76 <i>,</i> 974	76,974	-	-	-
Crass America		F0 000	47 206		! Agreement st	
Grass America	-	50,000	47,206	66,666 EV25	66,666 Agreement sta	66,666 tus: 2 of 5
The Clearing House	23,045	35,000	31,578	42,049	42,049	42,049
The oleaning frouse	23,0 .3	33,000	31,373	•	Agreement st	•
Bunzl Distribution	35,522	36,750	36,004	36,076	36,076	36,076
				FY25	Agreement st	atus: 5 of 5.
Johnson Controls	-	160,000	95,050	81,088	81,088	81,088
				FY25	Agreement st	atus: 5 of 5.
Whitaker Park	176,000	-	-	-	_	-
Ardagh Metal Beverage USA, Inc.	-	253,800	253,763	372,332	372,332	372,332
	F	Y21 Agreeme	nt Status: 1 Y	'ear Pass-Thro	ugh Building R	e-Use Grant
Ardagh Metal Beverage - NC Comm	500,000	750,000	250,000	250,000	250,000	250,000
Nelipak - NC Commerce	-	72,000	-	72,000	72,000	72,000
Ziehl Abegg - NC Commerce	-	400,000	-	400,000	400,000	400,000
Cathtek - NC Commerce	300,000	300,000	_	-	-	-
Frank L. Blum - NC Commerce	-	250,000	160,000	_	_	_
Tex-Tech Engineered Composites - N	_	125,000	-	125,000	125,000	125,000
Subtotal Incentives	2,065,004		2 126 511			
Subtotui intentives	2,003,004	3,824,524	2,126,511	2,735,440	2,735,440	2,735,440
ADMINISTRATIVE COSTS					_	
Personal Services	250,299	261,779	252,235	277,786	277,786	277,786
Operating Expenses	-	163,900	163,900	81,800	81,800	81,800
Subtotal Administrative Costs	250,299	425,679	416,135	359,586	359,586	359,586
Total Expenditures	2,630,473	4,570,375	2,862,818	3,407,771	3,330,026	3,380,026
REVENUES	2,531	2,057,000	880,000	927,000	927,000	927,000

CITY/COUNTY PLANNING AND DEVELOPMENT SERVICES

Department Mission: The mission of the Planning and Development Services Department is to assist the community and its decision makers in preparing for future growth and improvement and to administer in a fair, consistent and efficient way the development regulations and building codes where applicable in our county.

Program Descriptions:

Comprehensive Planning and Implementation - Develops a comprehensive plan to guide land use, development and public investment decisions in Winston-Salem and Forsyth County. Works with citizens to create area plans to translate the comprehensive plan (currently Legacy 2030) into sitespecific recommendations.

Land Use Administration - Provides planning and zoning information, maps and aerial photography to the public via customer service counter, telephone, website and/or email. Processes and reviews zoning request changes, proposed subdivisions and site plans in the City of Winston-Salem and for most of Forsyth County. Prepares or reviews proposed amendments to the Unified Development Ordinances (UDO). Provides recommendations to the City-County Planning Board and elected bodies through staff reports, presentations, and recommendations.

Community Character - Provides planning for activities that have a city/countywide scope, including transportation; parks, greenways, and open spaces; environmental planning/review; community appearance and historic resources. Provides staff support to the Transportation Advisory Committee. Supports the Historic Resources Commission in its promotion, preservation and appreciation of our historic resources. Supports the Community Appearance Commission in its review of public and private projects and in its work to enhance community appearance through advocacy, education, and recognition.

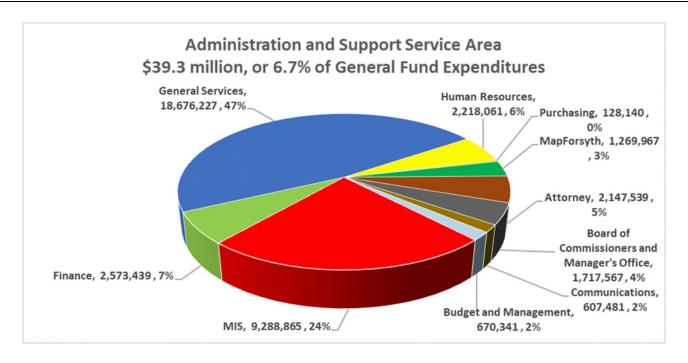
Mapping and Graphics - Produces a wide variety of map, data, graphic and information services to enable and support planning decisions and recommendations. Provides technical support to the Census on behalf of the City and County. Provides map, graphic and production support for planning efforts and departmental publications.

The Planning & Development Services Department is a joint City-County agency administered by the City of Winston-Salem. For more information, please visit: http://www.cityofws.org/departments/planning

PROGRAM SUMMARY

	FY 22-23	FY 23-24		FY 24-25			
	Actual	Original	Estimate	Request	Recommend	Adopted	
Planning Board	1,012,009	1,401,790	1,401,790	1,522,820	1,522,820	1,522,820	
Transportation Planning	235,916	326,780	326,780	377,740	377,740	377,740	
County Share	1,247,925	1,728,570	1,728,570	1,900,560	1,900,560	1,900,560	

ADMINISTRATION & SUPPORT SERVICE AREA



Operating Goals & Objectives:

To provide a sound basis for all budgeting, accounting and financial reporting, and to maintain County facilities, technology and staffing procedures. This will be accomplished by:

- a. Maintaining the County's Aaa/AAA bond ratings (Moody's Investors Service, Standard & poor's, Fitch Investors' Service).
- b. Maintaining a Fund Balance available for appropriation in the General Fund of at least 14% of the subsequent year's budget.
- c. Annually updating projections of revenues, expenditures and fund balances for the next five years and developing longer range projections as appropriate.
- d. Annually updating the Capital Improvement Plan, which includes anticipated capital projects and related debt service and operating costs for the subsequent five years.
- e. Limit (as preferred by Commissioners) the growth in the annual operating budget to an amount which can be accommodated by growth in the tax base as well as other local, state, and federal revenues, without a tax rate increase, whenever possible.
- f. Undertaking no major new programs, projects or expansion of services without substantial public support for both the services and the tax rate increase, if necessary, to support them.
- g. Maintaining aggressive safety and risk management programs to protect employees and minimize financial exposure to the County.
- h. Regularly and professionally maintaining grounds, buildings, and HVAC systems.
- i. Regularly and professionally maintaining computer systems and equipment.
- j. Effectively screening applications and advertising for and filling vacant County positions.
- k. Evidence the quality of our Comprehensive Annual Financial Report and our Annual Budget by receiving the GFOA Certificate for Excellence in Financial Reporting and the Distinguished Budget Presentation Award.
- I. Providing expertise for advice in legal matters and proceedings affecting the County.

BUDGET & MANAGEMENT

Department Mission: To provide management analyses, problem-solving assistance, and advice to County Commissioners, County Management, and operating departments in an effort to establish the optimal type and level of resources that the organization requires to fulfill its missions, goals, and objectives.

Goals:

- Work across the organization to develop and implement the annual operating and capital budget by providing accurate and timely information to make management and policy decisions at all levels of the organization.
- Continue to develop as a trusted and unbiased subject matter expert in service to departments, elected officials, and citizens to guide and influence the organization's effectiveness.
- Develop, guide, and monitor special management/financial studies across all departments to support policy and management decisions, improve efficiency and effectiveness, and ensure fiscal and management integrity.

Program Descriptions:

Budget & Management - provides required analyses, negotiations, and document production for the creation of the annual budget; management analyses and advice to County Management on various activities; problem solving assistance to operating departments and County Management; monitoring of budget and budgetary control; generation of monthly, mid-year and annual reports to the Manager and/or County Commissioners. Provide administrative support to the Juvenile Crime Prevention Council.

Current Initiatives:

- Prepare Continuation and Alternate Service Level budget documents for presentation to the Board of Commissioners ensuring compliance with Chapter 159A of the Local Government Budget and Fiscal Control Act by assigned deadlines.
- Complete management studies resulting from Board Directed Initiatives and other Manager Office requests by assigned deadlines.
- Analysts will review contracts within five days of contract being entered into Contract Control when reasonable and enter comments explaining reason for taking longer than five days to approve.
- Analysts will review NeoGov requisitions within five days of HR review and enter comments explaining the reason for not approving requisition within five days of applicable.
- Enhance performance measurement efforts throughout the County by incorporating measures identified in departmental strategic planning process into County Measures and develop dashboard concept to assist with data analytics, and complete operations reports on quarterly basis.

Performance Measures:

- Completion of Budget Documents by assigned deadlines.
- Submission for GFOA Distinguished Budget Presentation Award.
- Completion of studies in final format by assigned deadlines.
- Contracts moved out of Budget Office, or having a comment noted explaining delay, within five days of being submitted to Budget.
- Positions approved or placed on hold with explanation within five days of being submitted to Budget.

PROGRAM SUMMARY:

	FY 22-23	FY 23-24				
	Actual	Recommend	Adopted	Request	Recommend	Adopted
Budget & Management	517,587	643,787	643,787	670,341	670,341	670,341
TOTAL	517,587	643,787	643,787	670,341	670,341	670,341

Budget Highlights: The FY25 Adopted Budget reflects a \$26,554 or 4.1% increase over Current Year Original largely due to increases in Personal Services due to annualized salary and benefit increases. There are decreases in Purchased Services and Materials & Supplies due to funds for contractual services being shifted to the County Manager's Office and small equipment purchases made in FY24.

BUDGET & MANAGEMENT

	FY 22-23	-23 FY 23-24		FY 24-25			
	Actual	Original	Estimate	Request	Recommend	Adopted	
EXPENDITURES							
Personal Services							
Salaries & Wages	348,522	407,765	407,765	456,232	456,232	456,232	
Other Employee Benefits	500	-	-		-	-	
Employee Benefits	141,297	183,642	183,642	187,129	187,129	187,129	
Total Personal Services	490,319	591,407	591,407	643,361	643,361	643,361	
Operating Expenditures							
Professional & Tech Services	725	750	725	750	750	750	
				F	ee to submit docu	ment to GFOA	
Rent	148	400	150	400	400	400	
Other Purchased Services	20,919	36,980	4,933	11,980	11,980	11,980	
				Contractual	studies and insura	nce premiums	
Training & Conference	2,128	10,500	9,347	10,500	10,500	10,500	
General Supplies	3,037	2,750	1,200	2,350	2,350	2,350	
Other Operating Costs	311	1,000	350	1,000	1,000	1,000	
				Insura	nce claims, memb	erships & dues	
Total Operating Exps.	27,268	52,380	16,705	26,980	26,980	26,980	
TOTAL EXPENDITURES	517,587	643,787	608,112	670,341	670,341	670,341	
POSITIONS (FT/PT)	6/0	7/0	7/0	7/0	7/0	7/0	

FINANCE

Department Mission: To provide strong fiscal stewardship in accordance with laws and standards, and efficient and effective financial support services through sound, innovative policies and practices, education, and exceptional customer service for the benefit of the County and its citizens.

Goals:

- Replace legacy accounting and related financial systems with fully integrated accounting, purchasing, payroll, budgeting, and HR system.
- Update procurement (non-federal), P-Card, and travel policies.
- Improve effectiveness and efficiency of financial business processes.
- Improve cross-training and development of existing staff to provide broader position redundancy.

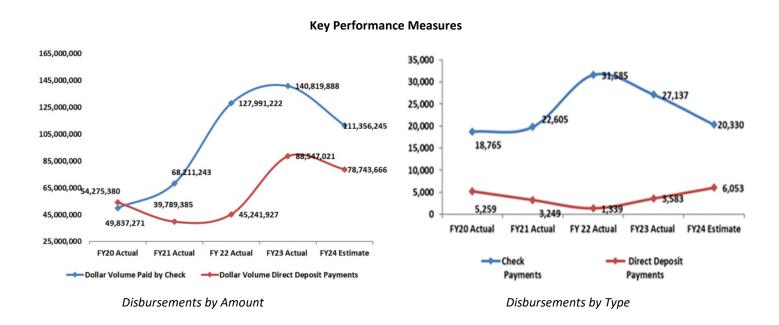
Program Descriptions:

Finance - provides general accounting, payroll, disbursing, cash forecasting, investing, debt management and bond issuance, budgetary control, grant accounting and compliance, record retention, financial systems analysis, and fixed asset accounting services; quarterly, mid-year, and

annual reports to the Manager and/or Board of County Commissioners and the public; financial advice to the Manager and/or Board of Commissioners and to County departments/agencies. Finance also provides County Management with appraisals and analyses.

Current Initiatives:

- Design, configure, test, and implement new accounting system and related financial system modules (accounts payable, accounts receivable, purchasing, payroll, investment, debt, and fixed asset management).
- Guided by industry best practices and management directives, review and revise all financial policies (procurement, P-card, and travel.
- Guided by industry best practices and new system capabilities, develop administrative procedure guidance for all financial policies and business processes.
- Develop written procedure requirements for each department position. Include in "expected employee outcomes," for position. Identify and conduct regular cross training among designated positions.



Budget Highlights: The FY25 Adopted Budget reflects an overall increase in expenditure of \$66,219 or 2.6% and an increase in revenues of \$149,122 or 56.8%. The increase in revenues is due to an appropriation of fund balance generated through the Pandemic Response Fund revenue loss calculation to support a compliance position that will allow the County to more closely monitor the various grants supporting the organization.

PROGRAM SUMMARY						
	FY 22-23	FY 23	-24		FY 24-25	
	Actual	Original	Estimate	Request	Recommend	Adopted
Finance	2,953,668	2,507,220	2,215,272	2,573,439	2,573,439	2,573,439
TOTAL	<u>2,953,668</u>	<u>2,507,220</u>	<u>2,215,272</u>	<u>2,573,439</u>	<u>2,573,439</u>	<u>2,573,439</u>
	FY 22-23	FY 23	-24		FY 24-25	
	Actual	Original	Estimate	Request	Recommend	Adopted
EXPENDITURES						
Personal Services						
Salaries & Wages	1,385,267	1,334,962	1,243,001	1,432,016	1,432,016	1,432,016
Other Employee Benefits	2,626	340	594	-	-	-
					Cell ph	one stipends
Employee Benefits	530,652	517,068	495,810	563,068	563,068	563,068
Total Personal Services	1,918,545	1,852,370	1,739,405	1,995,084	1,995,084	1,995,084
Operating Expenditures						
Professional Fees	252,691	120,500	134,128	153,000	153,000	153,000
				tuarial study,	arbitrage rebate	/tax services
Maintenance Service	-	1,000	500	-	-	-
Rent	96	100	173	200	200	200
Other Purchased Services	126,784	433,250	292,237	348,250	348,250	348,250
					vice, and insuran	
Training & Conference	10,947	44,000	31,614	35,905	35,905	35,905
Conoral Supplies	12 222		-	-	r specialized traii	
General Supplies	13,222	16,500	13,937	16,500	16,500 bscriptions, sma	16,500
Operating Supplies	278	3,500	1,000	3,500 3,500	3,500	3,500
Operating Supplies	276	· ·	•	•	management sa	
Other Operating Costs	3,970	6,000	2,278	6,000	6,000	6,000
other operating costs	3,370	0,000	2,270	· ·	claims, member	•
Total Operating Exps.	407,988	624,850	475,867	563,355	563,355	563,355
. 5 .	,	·	•	•	•	•
Capital Outlay	627,135	30,000	-	15,000	15,000	15,000
TOTAL EXPENDITURES	<u>2,953,668</u>	2,507,220	2,215,272	<u>2,573,439</u>	<u>2,573,439</u>	<u>2,573,439</u>
DEVENUES.	246.57	202 500	244 477	444	***	444.000
<u>REVENUES</u>	<u>346,274</u>	<u>262,500</u>	211,435	411,622	411,622	411,622
POSITIONS (FT/PT)	23/0	23/0	24/0	21/0	21/0	21/0
- 3 (//	_0,0	_5,0	, o	, 0	, 0	, 5

GENERAL SERVICES

Department Mission: To provide quality management of the County's facilities, fleet and property assets in order to support and meet the needs of our customers in a manner consistent with the goals of Forsyth County.

Goals:

- Provide outstanding service to departments with anticipated needs to the extent possible, timely response, perform work professionally and comprehensively, and communicate effectively.
- Develop and maintain a safety and security program that identifies and catalogs all safety regulations and reporting requirements, ensures compliance, identifies critical facility components that present unexpected and subtle risks, provides ongoing training to departmental personnel and other County staff to manage and avoid risks, and communicates to divisions the elements of the program and their responsibility.
- Implement and maintain a capital maintenance program that identifies and prioritizes needs across all departments and facilities, establishes realistic estimates for project costs and schedules, communicates how and why projects rate where they are on the priority list, and relies on strategic delivery methods that provide the most effective, efficient end-result.
- Provide design and construction services to user departments based on applicable standards, best practices, and fiscal responsibility and deliver facilities that are cost-effective, energy efficient, affordable to maintain, and comply with current codes
- Implement and maintain a comprehensive vehicle replacement program that identifies and prioritizes replacement needs across all departments, communicates how and why vehicles rank where they do on the replacement list, and ensures purchasing procedures adhere to the Forsyth County procurement policy.

Program Descriptions:

Construction Management - oversees the County capital projects program including the planning, design and construction of new and renovated County facilities.

Facilities Operations – maintains County facilities including buildings, utilities, HVAC, plumbing, and electrical systems.

Facilities Services - provides custodial services for all County facilities.

Automotive Services - maintains the County's fleet, inventory, motor pool locations and fueling sites.

Grounds Maintenance - provides mowing, landscaping, hardscape construction, and exterior building maintenance for all county facilities and parks locations.

Property Management - manages real estate and personal property matters for the County including acquisition & disposition, leasing, space planning, parking, access, and recycling services. Oversees the mailroom and print shop services, and provides event setup/breakdown support.

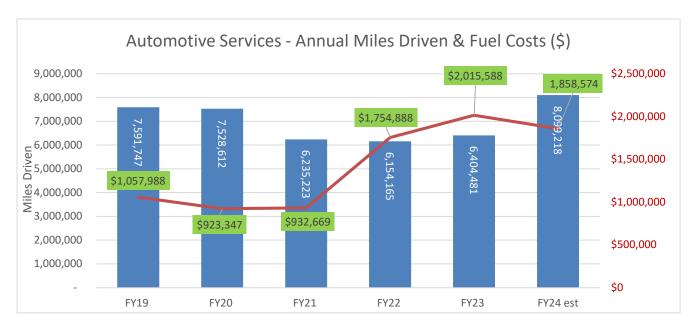
Administration - provides support to the divisions within the department as well as oversight of contracted security services for the County.

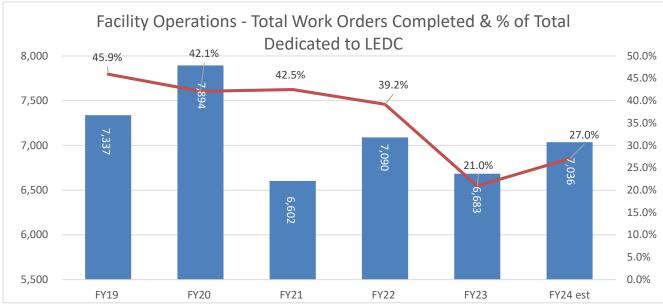
Current Initiatives:

- Maintain a high level of cleanliness at all facilities.
- Implement annual safety training program for the department, including departmental & divisionspecific training.
- Conduct regular facility & worksite safety inspections.
- Implement Active Shooter Hostile Event Response (ASHER) training.
- Oversee development and implementation of Capital Renewal and Improvement (CIP) projects.
- Continue construction of the Airport Terminal Renovation and Tanglewood Clubhouse projects.
- Begin construction for Airport Corporate Hangars & Quonset Hut Renovation Projects.
- Complete construction of the Idols Rd. Lift Station access road.
- Begin construction of the Multi-Use Ag Event Center.
- Establish vehicle replacement priorities and recommendations, and green fleet opportunities and initiatives

GENERAL SERVICES

Performance Measures:





Budget Highlights: The General Services Adopted budget for FY25 is \$18,676,227, reflecting an increase of \$997,791, or 5.6% in expenditures over the Current Year Original (CYO) budget. FY25 Adopted revenues are \$1,323,692, reflecting an increase of \$165,292 or 14.3% from the CYO budget. The budget-to-budget impact on the net County dollar is an increase of \$832,499 or 5.0%.

There are several drivers in the FY25 Adopted budget, with the primary driver being Personal Services with a \$442,024 increase, reflecting annualized salary and benefit increases. Operating expenditures are increasing by \$587,267, or 6.1%, largely due to the County adding 65,000 square feet of property in FY25. This will be the first full year of maintenance and utility costs for the new courthouse, there are continuing costs related to the old Hall of Justice facility, there is a new 911 center lease at the Public Safety Center, and there are ownership costs for the Sci-Works facility. A new contract for automotive parts management increases the FY25 Adopted budget slightly, but most of the contract costs have been offset by a reduction in parts and supplies. In FY25, General Services eliminated one position to fund the new parts management contract and added one Custodian position. One ASL request was approved in the amount of \$94,500 for security enhancements at the HHS campus through additional private security positions.

GENERAL SERVICES

PROGRAM SUMMARY						
TROCKINI SCHWIART	FY 22-23	FY 23	-24		FY 24-25	
	Actual	Original	Estimate	Request	Recommend	Adopted
Administration	2,225,520	2,628,509	2,299,674	2,941,285	2,715,971	2,810,471
Automotive Services	3,688,932	3,819,003	3,586,663	4,005,995	4,005,995	4,005,995
Central Services	2,525,915	3,164,078	3,035,224	3,330,008	3,330,008	3,330,008
Construction Management	356,571	435,786	450,674	460,879	460,879	460,879
Facilities Operations	2,393,713	2,037,382	1,806,910	2,143,623	2,143,623	2,143,623
Grounds Maintenance	1,151,780	1,307,543	1,297,951	1,445,997	1,381,997	1,381,997
Facility Expenses	2,071,010	2,963,583	3,079,413	3,293,849	3,219,349	3,219,349
Support Services	1,458,597	1,322,552	1,307,759	1,323,905	1,323,905	1,323,905
TOTAL	15,872,038	<u>17,678,436</u>	16,864,268	<u> 18,945,541</u>	<u> 18,581,727</u>	18,676,227
	FY 22-23	FY 23	-24		FY 24-25	
EXPENDITURES	Actual	Original	Estimate	Request	Recommend	Adopted
Personal Services						_
Salaries & Wages	4,655,246	5,335,200	4,745,803	5,622,574	5,622,574	5,622,574
Other Employee Benefits	11,608	625	6,783	625	625	625
Employee Benefits	2,311,718	2,590,068	2,352,380	2,743,818	2,743,818	2,743,818
Board Compensation	-	-	7,200	900	900	900
Total Personal Services	<i>6,978,572</i>	7,925,893	7,112,166	8,367,917	8,367,917	8,367,917
Operating Expenditures						
Professional Fees	1,239,891	1,486,353	1,531,254	1,531,254	1,531,254	1,625,754
1 Tolessional Tees	1,233,031		curity services fo			
Maintenance Service	1,512,493	1,745,787	1,781,580	1,838,080	1,824,080	1,824,080
Marrienaniee sei viee	1,312,133	2,7 13,737			nd mechanical sy	
Rent	294,144	179,711	61,500	61,500	49,000	49,000
	•	ole, Probation & C	•	•	•	•
Utility Services	1,168,797	1,542,546	1,720,669	1,788,324	1,740,324	1,740,324
,	, ,	, ,			counts to multi-te	
Communications	19,469	20,000	12,000	12,000	12,000	12,000
	•	•	,	•		Telephones
Operating Services	525,593	551,534	1,303,612	1,282,883	1,282,883	1,282,883
	Alarm-monitorin	g, software license	es, on-line service	s, Other Contra	ctual Services, To	wing Charges
Insurance Premiums	379,712	472,170	5,000	472,170	472,170	472,170
Travel	14,167	13,930	13,110	13,300	13,300	13,300
	Emergency callback	compensation, co	ertification & lice	nsure maintena	nce, professiona	l development
General Supplies	827,110	806,425	877,050	906,050	906,050	906,050
	Janito	rial and building	repair supplies; ι	ıniforms, postag	ge, small equipm	ent purchases
Oil and Gasoline	1,975,588	2,004,000	1,954,000	1,954,000	1,954,000	1,954,000
	Electric, natur	al gas, and fuel o	•	t facilities; unle	•	r fueling tanks
Operating Supplies	851,175	866,978	402,050	402,050	402,050	402,050
					plies, protective	
Other General & Administrative	10,895	16,109	10,775	11,199	11,199	11,199
			Member	ships & dues, pe	ermit fees, audio	metric services
Claims	16,676	-	-	-	-	
Total Operating Exps.	8,835,710	9,705,543	9,672,600	10,272,810	10,198,310	10,292,810
Capital Outlay	57,752	47,000	79,500	79,500	15,500	15,500
Budget Reserve				225,314		
TOTAL EXPENDITURES	<u>15,872,034</u>	<u> 17,678,436</u>	16,864,266	18,945,541	<u> 18,581,727</u>	18,676,227
REVENUES	1,200,448	1,158,400	1,360,754	1,323,692	1,323,692	1,323,692
POSITIONS (FT/PT)	117/1	117/1	117/1	117/1	117/1	117/1
	,-	, _	,-		,-	, -



HUMAN RESOURCES

Department Mission: Human Resources provides quality, professional services to attract, develop, motivate and retain a diverse workforce. As a strategic partner, HR provides comprehensive human resources services along with guidance in the development, implementation and equitable administration of policies and procedures, thus fostering a positive work environment. The values of continuous improvement, teamwork and achieving results are woven into every aspect of human resources management.

Goals:

- Develop and implement a comprehensive approach to workforce recruitment, hiring, retention and planning; resulting in a diverse, effective workforce to meet the present and future needs of Forsyth County.
- Improve supervisory and performance management practices across the County in the following key areas: Human Resource policies and procedures, employee professional development, coaching, feedback, and conflict resolution.
- Be a trusted agent across all departments by providing high quality consultative and advisory services to ensure full compliance with the myriad of State & Federal regulations affecting all aspects of employment activities.
- Actively encourage healthy behaviors among County employees, dependents, and retirees.

Program Descriptions:

Personnel Management - focuses on providing key support and resources for all departments by facilitating recruitment,

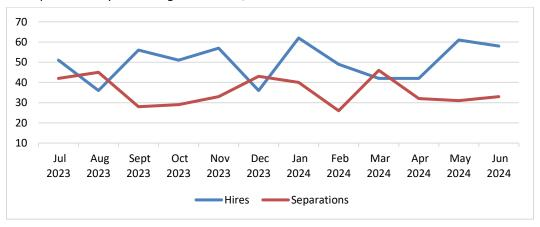
vetting and managing compensation and classification, benefits, and facilitating employee relations for Forsyth County government departments. The Human Resources Department supports all departments and acts as a resource to the County Manager and executive staff in managing the most important resources of the County: the employees.

In-Service Training - supports all County employees and departments by providing training opportunities, encouraging training and development participation, developing courses to meet training and development needs and coordinating with external vendors to meet unique training needs.

Risk Management - identify and control the risk of accidental loss to which the County and participating local agencies are exposed and arrange appropriate funding mechanisms for covered losses.

Current Initiatives:

- Implement a new Human Resource Information System with self-service modules.
- Implement a Workforce Planning Strategy to ensure the County has a workforce plan.
- Expand outreach activities to reach diverse candidate pools that meet job needs and ensure compliance with the County's Equal Employment Opportunity Plan.
- Continue to provide comprehensive supervisory and management training across the County. Increased programming for non-supervisory staff.
- Continue to develop programming designed to increase employee awareness of healthy practices and move them from contemplation to action.



Turnover % by Service Area	FY20	FY21	FY22	FY23	FY24
Administration & Support	8.9%	14.4%	13.3%	15.0%	13.3%
Community & Economic Dev.	0.0%	42.9%	11.8%	5.6%	9.5%
Cultural & Recreation	14.5%	20.7%	22.2%	14.9%	20.2%
Environmental Management	4.6%	4.4%	13.0%	13.6%	7.7%
General Government	10.4%	14.9%	31.5%	17.6%	16.5%
Health	15.1%	22.5%	25.6%	20.6%	15.7%
Public Safety	13.2%	14.9%	27.4%	22.1%	26.6%
Social Services	16.3%	14.2%	25.6%	29.2%	15.4%
Total Turnover	<u>13.7%</u>	<u>16.1%</u>	<u>24.5%</u>	<u>21.6%</u>	<u>19.9%</u>

HUMAN RESOURCES

Budget Highlights: The FY25 Adopted Budget for Human Resources is \$2,218,061, and represents a net County Dollar decrease of \$28,606, or -1.3% from CYO. This decrease is driven by Personal Services, as salaries were reduced to better align with actuals. Human Resources requested one ASL for FY25, in Non-Departmental, for a strategic, county-wide retention and recruitment plan totaling \$3,207,361. This ASL request was not funded in the FY25 Adopted Budget.

PROGRAM SUMMARY						
	FY22-23	FY23	3-24		FY24-25	
	Actual	Original	Estimate	Request	Recommend	Adopted
Human Resources	1,775,945	2,246,667	1,939,954	2,270,463	2,218,061	2,218,061
TOTAL	4 775 045	2 246 667	4 020 054	2 270 462	2 240 064	2 240 004
TOTAL	<u>1,775,945</u>	<u>2,246,667</u>	1,939,954	2,270,463	<u>2,218,061</u>	<u>2,218,061</u>
	FY22-23	FY23	3-24		FY24-25	
	Actual	Original	Estimate	Request	Recommend	Adopted
EXPENDITURES				•		
Personal Services						
Salaries & Wages	961,694	1,256,762	951,294	1,163,845	1,163,845	1,163,845
Employee Benefits	371,176	450,060	438,612	483,636	483,636	483,636
Total Personal Services	1,332,870	1,706,822	1,389,906	1,647,481	1,647,481	1,647,481
Operating Eugenditures						
Operating Expenditures Professional Fees	32,526	35,000	84,325	40,000	40,000	40,000
1 Totessional Lees	32,320	33,000	-	•	s Employee Assisto	· ·
Rent	750	1,300	1,200	1,300	1,300	1,300
		_,	_,	_,,,,,	_,	_,
Operating Servicecs	369,613	414,288	361,321	422,670	422,670	422,670
Crimina	l & drivers license	checks, COBRA	& Flex Progran	n Admin., Neo G	ov contracts, Com	np/Class Study
Insurance Premiums	3,496	5,060	5,060	5,060	5,060	5,060
Training & Conference	2,749	13,750	13,000	16,750	14,750	14,750
Conoral Supplies	E 70E	11 050	10.050	15 500	15 100	15 100
General Supplies	5,705	11,850	10,850	15,500	15,100 uipment, books &	15,100
Operating Supplies	9,118	29,000	28,000	84,200	40,500	40,500
operating supplies	3,110	23,000	20,000	04,200	40,300	40,300
Other General & Administrative	19,118	29,597	36,000	37,502	31,200	31,200
	•	•	•	Tuition reimb	ursement, Memb	ership & dues
Claims	-	-	10,292	-	-	-
					included in Non-L	
Total Operating Exps.	443,075	539,845	550,048	622,982	570,580	<i>570,580</i>
TOTAL EXPENDITURES	1 775 045	2 246 667	1 020 054	2 270 462	2 210 061	2 210 061
TOTAL EXPENDITORES	<u>1,775,945</u>	<u>2,246,667</u>	<u>1,939,954</u>	2,270,463	<u>2,218,061</u>	<u>2,218,061</u>
REVENUES	6,400	6,400	6,400	6,400	6,400	6,400
	-,	-,	-,	-,	-,	-, , , -
POSITIONS (FT/PT)	15/5	16/5	16/5	16/5	16/5	16/5

MANAGEMENT INFORMATION SYSTEMS

Department Mission: To further the goals of Forsyth County Government by providing a flexible information network that can deliver services securely, timely and within budget.

Goals:

- Develop strategies, work processes and relationships to ensure the integrity of data, the appropriate access to data, the security of data, and the efficient formatting and structure of systems that store and give access to data across all departments.
- Acquire, maintain, manage, and develop technology to ensure the security of internal and external users, operability of reliable systems, and functional operation of technology across all departments, and the successful integration of new technologies.
- Develop and maintain user capability that provides quality assurance, awareness of existing or new processes and technologies, and identification of opportunities for efficiencies.

Program Descriptions:

Administration – Manages and provides support to the divisions within the department to direct and guide the provision of the County's information network.

Client Relations - Oversees high-level departmental contact between MIS and other departments. This unit is responsible for establishing and maintaining a single point of contact for departments and providing training and education for IT related subject matter for Forsyth County employees.

Technology Services - Oversees technological infrastructure for County departments, including wired and wireless networks, high-end centralized computer platforms, endpoint computer platforms, phones, printers, copiers, video surveillance for departmental requirements, and IT security services. This unit also actively searches for future technologies to enhance IT service delivery and efficiency. Technology Services is organized into the following subdivisions: Integrations; Application Solutions; Infrastructure; Applied Technologies; Security; and Database Administration.

Current Initiatives:

- Implementation of an Enterprise Resource Planning (ERP) system to replace the many different systems that currently support our Human Resources, Budget, Payroll and Finance functions.
- Maintain and continue phased implementation of the Laserfiche Imaging product.
- Migration strategy to the cloud and Chromebook to enhance security and availability.
- Continue training and support program that meets the needs of departments and effectively communicates this program to the user departments.
- Expand support for other Departments to include a more direct understanding of and assistance with all data processes, software solutions, and technology needs within each department.

Performance Measures:

2,012
Total Phones

2,097
Endpoints
Managed

235
Wireless
Access Points

622
Printers

Budget Highlights: The FY25 Adopted Budget for MIS reflects expenditures of \$9,288,865, an increase of \$518,153 or 5.9% over the Current Year Original (CYO) budget. The driver of the increase is found in Personal Services due to annualized performance increases as well as in Other Purchased Services due to software licensing and in General Supplies.

MANAGEMENT INFORMATION SYSTEMS

PROGRAM SUMMARY						
PROGRAM SOMMAN	FY 22-23	FY 23	-24		FY 24-25	
	Actual	Original	Estimate	Request	Recommend	Adopted
- Administration	459,937	587,987	657,118	767,964	767,964	767,964
Technology Solutions	6,288,811	6,950,671	6,789,952	6,056,953	5,906,553	5,906,553
Application Solutions	425,038	422,679	355,830	1,620,888	1,591,448	1,591,448
Cybersecurity	-	809,375	809,375	1,022,900	1,022,900	1,022,900
TOTAL	<u>7,173,786</u>	<u>8,770,712</u>	<u>8,612,275</u>	<u>9,468,705</u>	<u>9,288,865</u>	9,288,865
	FY 22-23	FY 23		Dogwood	FY 24-25	Adontod
EVDENDITUBES	Actual	Original	Estimate	Request	Recommend	Adopted
EXPENDITURES Personal Services						
Salaries & Wages	2,685,981	3,010,153	2,663,666	3,164,143	3,164,143	3,164,143
Other Employee Benefits	8,294	3,432	3,564	3,432	3,432	3,432
Employee Benefits	1,091,019	1,157,632	1,068,858	1,249,560	1,249,560	1,249,560
Total Personal Services	3,785,294	4,171,217	3,736,088	4,417,135	4,417,135	4,417,135
	-,, -	, ,	.,,	, , ,	, , ,	, , ,
Operating Expenditures						
Maintenance Service	418,498	320,100	532,498	304,400	304,400	304,400
	Support	for hardware, s	ervers, power su	ipply, network	security, infrastr	ucture
Rent	114,178	115,800	114,260	115,000	115,000	115,000
			Ca	ountywide copi	er lease, bottled	water service
Construction Services	6,502	10,000	10,000	20,000	20,000	20,000
				Cabling and	wiring infrastru	cture projects
Communications	636,480	664,000	650,940	721,100	721,100	721,100
				-	e and telecommu	
Other Purchased Services	1,483,498	2,640,385	2,692,985	3,000,932	2,851,092	2,851,092
		-	icenses, docume	_	nt, baseline secu	-
Insurance Premiums	19,748	25,300	-	25,300	25,300	25,300
	44.070	00.550	0.5.600	25.522		nce premiums
Training & Conference	11,073	23,650	35,638	35,638	35,638	35,638
Consideration	505.072	. .	•		erences, persona	_
General Supplies	585,072	507,860	509,655	587,300	582,300	582,300
Operating Supplies					all equipment, re	
Operating Supplies	51,827	167,000	167,000	123,500	98,500	98,500
Other Operating Costs	12,748	10,400	10,000	e, puper, prime 10,400	er supplies, comp 10,400	10,400
Other Operating Costs			•	•	10,400 books & subscrip	
Total Operating Exps.	3,339,624	4,484,495	4,722,976	4,943,570	4,763,730	4,763,730
rotal operating Exper	3,333,62 .	.,,	.,, ==,5 , 0	.,5 .5,5 . 6	.,, 00,, 00	.,,,,,,,,,
Capital Outlay	48,869	115,000	153,211	108,000	108,000	108,000
,	•		-		ment for County	
		- ,	-	. ,	•	-
TOTAL EXPENDITURES	<u>7,173,786</u>	<u>8,770,712</u>	<u>8,612,275</u>	9,468,705	9,288,865	9,288,865
<u>REVENUES</u>	219	<u>-</u>	<u>-</u>	<u>-</u>		
POSITIONS (FT/PT)	39/0	37/0	37/0	37/0	37/0	37/0

MAPFORSYTH

Department Mission: To effectively use innovative technology to serve the citizens and municipalities of Forsyth County by providing comprehensive, reliable GIS and addressing products, data, and services.

Goals:

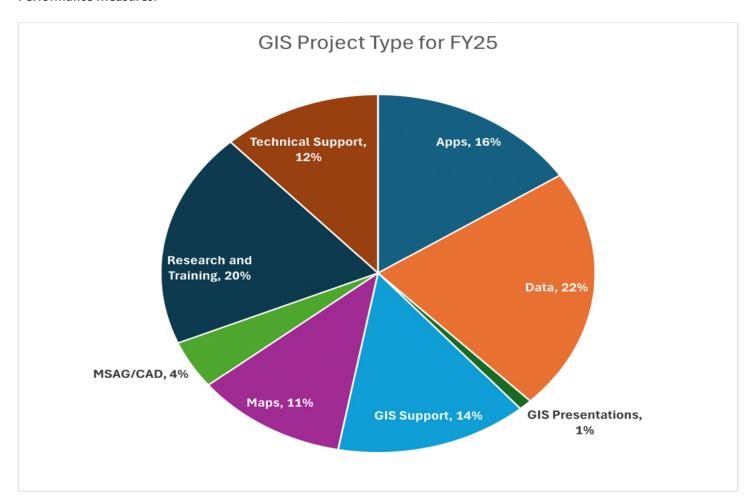
- Support all municipalities, County, and non-profit organizations by sharing access and maintaining a Centralized GIS Data Repository and a Master Address Repository (MAR)
- Assist all municipalities, County and non-profit organizations with data driven decisions using geospatial data and solutions.
- Continue the analysis and organization of data to improve the quality of decision-making.

Program Description: MapForsyth is an enterprise GIS and Addressing office, designed to support departments and municipalities that use GIS Addressing information, while supporting and training others who do not have GIS staff. Projects include providing Maps, GIS Support, Data, GIS Presentations, GIS Trainings, and Addressing.

Current Initiatives:

- Master Address Repository (MAR) Integration with other databases (Ongoing)
- Open Sources GIS Project (Ongoing)
- Infrastructure Upgrades
- GIS Outreach (Ongoing)
- Application Redesign & Rebuild
- Emergency Greenway & Trails Marker Project

Performance Measures:



Budget Highlights: The FY25 Adopted Budget for MapForsyth represents a \$24,833 or 2.6% increase in net County dollars over the FY24 Adopted Budget. Expenditures increased by \$49,644 and revenues increased by \$24,811. The significant driver is an increase in Personal Services of \$104,481.

MAPFORSYTH

PROGRAM SUMMARY						
	FY 22-23	FY 23	3-24		FY 24-25	
	Actual	Original	Estimate	Request	Recommend	Adopted
GIS	806,889	1,037,589	1,003,404	1,079,789	1,079,789	1,079,789
Addressing	179,504	182,734	181,779	190,178	190,178	190,178
TOTAL	986,393	1,220,323	1,185,183	1,269,967	1,269,967	1,269,967
	FY 22-23	FY 23			FY 24-25	
-	Actual	Original	Estimate	Request	Recommend	Adopted
EXPENDITURES						
Personal Services						
Salaries & Wages	684,457	696,759	696,851	748,208	748,208	748,208
Other Employee Compensation	1,313	275	297	-	-	-
Employee Benefits	268,216	249,305	283,600	302,612	302,612	302,612
Total Personal Services	953,986	946,339	980,748	1,050,820	1,050,820	1,050,820
Operating Expenditures						
Rent	179	180	180	180	180	180
Other Purchased Services	2,819	254,684	186,222	192,470	192,470	192,470
So	ftware Licensir	ng and Mainte	nance, Other (Contractual Se	ervices, Insuran	ce Premiums
Training & Conference	9,973	10,800	10,800	10,877	10,877	10,877
Materials & Supplies	1,948	5,210	4,123	4,510	4,510	4,510
	Office Supp	olies, Small Equ	ipment, Books	s & Subscription	ons, Other Gene	eral Supplies
Other Operating Costs	1,138	3,110	3,110	3,110	3,110	3,110
				Insurance C	Claims, Member	rship & Dues
Total Operating Exps.	16,057	273,984	204,435	211,147	211,147	211,147
Captial Outlay-Equipment	16,348	-	-	8,000	8,000	8,000
TOTAL EXPENDITURES	<u>986,391</u>	<u>1,220,323</u>	<u>1,185,183</u>	<u>1,269,967</u>	<u> 1,269,967</u>	<u>1,269,967</u>
<u>REVENUES</u>	<u>245,571</u>	<u>263,369</u>	<u>255,785</u>	<u>288,180</u>	<u>288,180</u>	<u>288,180</u>
POSITIONS (FT/PT)	7/0	9/0	9/0	9/0	9/0	9/0

PURCHASING

Department Mission: To provide centralized procurement services for the City of Winston-Salem, the County of Forsyth, the City/County Utilities Commission, and the Winston-Salem Transit Authority.

Program Descriptions:

Purchasing - procures equipment and supplies for the City & County; prepares formal construction contract bids as

required by law; prepares informal construction and equipment contracts; holds pre-bid conferences.

Winston-Salem/Forsyth County Purchasing is a joint City/County agency administered by the City of Winston-Salem. For more information, please visit: http://www.cityofws.org/departments/finance/purchasing

PROGRAM SUMMARY

	FY 22-23	FY 23-24		FY 24-25			
	Actual	Original	Estimate	Request	Recommend	Adopted	
Purchasing	134,393	150,980	150,980	128,140	128,140	128,140	
County Share	134,393	150,980	150,980	128,140	128,140	128,140	

^{*}The expenses of the City/County Purchasing Department, excluding any services provided exclusively for the City or County are apportioned to the City and County by computing an average of: a) Percentage of purchase order line item activity by each jurisdiction; b) The percentage of total dollar volume of purchase orders by each jurisdiction; c) The percentage of administrative time that this department dedicates to each jurisdiction. The percentages are based on the actual percentage breakdown for the most recent audited year.



ATTORNEY

Department Mission: To protect and preserve the interests of Forsyth County Government through the initiation and defense of legal proceedings and the successful conclusion of these proceedings and to provide accurate legal advice upon which decisions can be made by the Board and County departments.

Goals:

- Provide prompt, accurate, comprehensive legal advice and assistance.
- Engage departments and work cooperatively to draft and revise legal documents, research legal issues, litigate cases, advise officials on legal implications, and study County policies, procedures, and actions to assure compliance with the law.
- Continuously improve the efficient, effective delivery of legal services.
- Represent the Board of County Commissioners capably and preserve the Board's authority.

Current Initiatives:

- Provide timely, accurate review of contracts; encourage other departments to be more responsive in entering and processing contracts; assist in design and implementation of Contracts' portion ERP (Ongoing).
- Facilitate Board's Legislative Agenda (Ongoing).
- Represent the County by handling claims and litigation in-house where possible; oversee and train staff to handle more complex matters inhouse. (Ongoing)

Program Descriptions:

Attorney — Represents County to protect its interests through the initiation, defense, and conclusion of legal proceedings including lawsuits, administrative proceedings, and claims; provides advice to Board of Commissioners, County departments and agencies on legal matters; prepares & reviews documents such as contracts, ordinances, resolutions, legislation, and notices.

Attorney – Social Services – Provides legal services to the Department of Social Services for child welfare and child support cases.

PROGRAM SUMMARY

Total	1,964,591	2,120,708	1,952,410	2,350,931	2,147,539	2,147,539
Attorney - Social Services	1,131,585	1,192,242	1,092,583	1,260,906	1,193,170	1,193,170
Attorney	833,006	928,466	859,827	1,090,025	954,369	954,369
	Actual	Original	Estimate	Request	Recommend	Adopted
	FY 22-23	FY 23-24		FY 24-25		

Budget Highlights: The FY25 Adopted Budget reflects an increase of \$26,831, or 1.27% over CYO. This is mostly due to Personal Services increases, as well as other small increases in operating costs, including Training and Conference, Legal and Court Costs, and Teleprocessing.

ATTORNEY

	FY 22-23	FY 23	3-24		FY 24-25		
	Actual	Original	Estimate	Request	Recommend	Adopted	
EXPENDITURES							
Personal Services							
Salaries & Wages	1,426,597	1,525,523	1,417,200	1,680,271	1,536,689	1,536,689	
Other Employee Benefits	3,063	275	297	275	275	275	
Employee Benefits	497,989	524,890	498,647	587,924	530,115	530,115	
Total Personal Services	1,927,649	2,050,688	1,916,144	<i>2,268,470</i>	2,067,079	2,067,079	
Operating Expenditures Professional & Technical							
Services	-	3,500	2,300	3,500	3,500	3,500	
						Legal fees	
Purchased Services	15,068	17,720	4,716	18,460	18,460	18,460	
	Pr	inting costs, or	nline law referei	nces and mus	ic licenses, equip	oment repair	
Travel	13,085	22,800	12,400	33,350	31,350	31,350	
					l mileage and red	quired travel	
Materials and Supplies	3,371	15,700	10,150	16,050	16,050	16,050	
			Office supplies	•	bscriptions, sma	ll equipment	
Other Operating Costs	5,418	10,300	6,700	11,100	11,100	11,100	
			•	•	t costs, insuran		
Total Operating Exps.	36,942	70,020	<i>36,266</i>	<i>82,460</i>	80,460	80,460	
Total Expenditures	<u>1,964,591</u>	2,120,708	<u>1,952,410</u>	2,350,931	2,147,539	2,147,539	
POSITIONS (FT/PT)	15/0	15/0	15/0	15/0	14/0	14/0	

COUNTY COMMISSIONERS & MANAGER

Department Mission: To provide legislative and policy leadership for County Government. To supervise and direct the administration of all County departments, boards, commissions, and agencies under the general control of the Board of County Commissioners.

Goals:

- To ensure all systems are managed effectively.
- To maintain a culture of cooperation and service to the community.
- To be a great employer through competitive compensation, benefits, and career development opportunities.
- To provide accurate and accessible information on issues and initiatives in a timely manner.

Program Descriptions: *County Commissioners* set policies and adopt ordinances that impact the direction of Forsyth County.

County Manager - Forsyth County operates under a Commissioner-Manager form of government. The Manager is tasked with translating and implementing the policies and programs established by the Board of Commissioners. The Manager is also the Chief Administrator of County government, is responsible to the Board of Commissioners for

administering the departments of County government under the Board's general control, and serves as liaison officer to the public and groups within the County and between the County, State, and Federal agencies. The Manager is also responsible for coordinating, supervising, and recommending alternative solutions to problems and issues.

Clerk to the Board - The Clerk to the Board responds to informational requests and administrative needs of the Board and Manager. The Clerk also maintains the minutes of the Commissioners' meetings.

Internal Audit – Internal Audit provides County Management with appraisals, analyses, recommendations, and pertinent comments concerning periodic and ongoing reviews of various County activities.

Initiatives:

- Completion of Board Directed Initiatives as outlined in Budget Ordinance.
- Completion of Management Work Plan as directed by Board of Commissioners.

PROGRAM SUMMARY

Commissioners & Manager	Actual 1,538,165	Original 1,607,200	Estimate 1,592,117	Request 1,496,743	1,496,743	Adopted 1,496,743
Internal Audit	160,879	140,583	131,616	220,824	220,824	220,824
TOTAL	1,699,044	1,747,783	1,723,733	1,717,567	1,717,567	1,717,567

Budget Highlights: The FY25 Adopted Budget reflects a net County dollar decrease of \$30,216, or 1.73% below CYO. This is due to the Personal Services budget decreasing by \$66,182, or 4.47%, because of the County Manager and Deputy County Manager's retirements. There are slight increases offsetting that amount in Purchased Services, Travel, Materials and Supplies, and Other Operating Costs.

COUNTY COMMISSIONERS & MANAGER

	FY22-23	FY23-24			FY24-25	
	Actual	Original	Estimate	Request	Recommend	Adopted
EXPENDITURES - Total Department						
Personal Services						
Salaries & Wages	1,121,734	1,084,163	1,090,642	1,055,163	1,055,163	1,055,163
Other Employee Compensation	2,880	2,200	1,485	2,200	2,200	2,200
Employee Benefits	356,204	392,500	391,036	357,118	357,118	357,118
Special Payments	393	1,800	-	-	-	-
Total Personal Services	1,481,211	1,480,663	1,483,163	1,414,481	1,414,481	1,414,481
Operating Expenditures						
Purchased Services	128,194	137,470	134,470	155,436	155,436	155,436
Travel	56,966	68,200	68,200	82,700	82,700	82,700
Materials and Supplies	27,190	51,350	29,000	52,850	52,850	52,850
• •	·	·	·	·	·	·
Other Operating Costs	5,483	10,100	8,900	12,100	12,100	12,100
	,	•	Insu	rance claims	and profession	•
Total Operating Exps.	217,833	267,120	240,570	303,086	303,086	303,086
	-	·	·		-	•
Contingency	-	-	-	-	_	-
,						
Capital Outlay	_	-	-	_	-	-
•						
TOTAL EXPENDITURES	1,699,044	1,747,783	1,723,733	1,717,567	<u>1,717,567</u>	1,717,567
	-,,	<u>,,</u>	<u></u>	<u>,,</u>		
POSITIONS (FT/PT)	7/0	7/0	8/0	8/0	8/0	8/0
	., -	., -	-, -	٠, ٠	٠, ٠	٥, ٥

COMMUNICATIONS

Mission: To coordinate a comprehensive effort to inform the public about Forsyth County services and activities through various media outlets. The Communications Department also works to inform over 2100 Forsyth County Employees of necessary internal notices and information.

Program Descriptions:

Communications- assist with the writing, publication, and production of all communication products including printed materials, photos/videos, website, and social media postings, for the Forsyth County Commissioners, County Management, and County Departments.

The Communications Department was created through the FY23 budget process and was fully staffed and funded midyear in FY23. The department includes one Public Information Officer, one Communications Specialist, one Video Specialist, and two IT Web Developers.

FY24 Achievements

Video Projects Includes Weekly Commissioner Meetings	136
Graphic Projects Includes newsletter, campaign elements, advertisements, logos, etc.	350
Number of Facebook Posts Includes posts for Public Health	1561
News Stories Written	72

PROGRAM SUMMARY

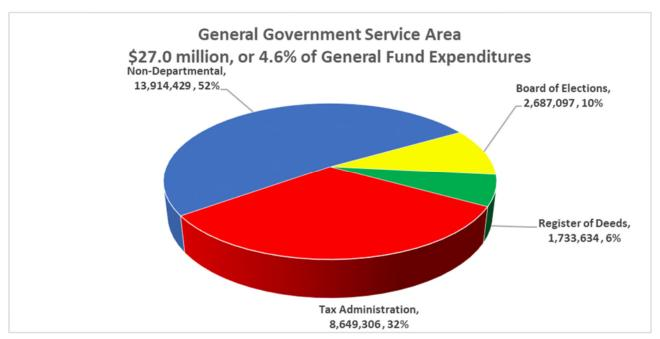
	FY 22-23	FY 23	3-24		FY 24-25	
	Actual	Original	Estimate	Request	Recommended	Adopted
Communications	304,542	615,810	599,141	607,481	607,481	607,481
Total	304,542	<u>615,810</u>	<u>599,141</u>	607,481	607,481	607,481

Budget Highlights: The FY25 Communications Adopted Budget reflects a county-wide decrease of \$8,329, or 1.4%, compared to the Fiscal Year 2024 Adopted Budget. This reduction is attributed to the non-occurrence of the community survey – this was completed in Fiscal Year 2024 and the next one is not anticipated until Fiscal Yer 2026.

COMMUNICATIONS

	FY 22-23	FY 23	3-24		FY 24-25	
_	Actual	Original	Estimate	Request	Recommended	Adopted
<u>EXPENDITURES</u>						
Personal Services						
Salaries and Wages	180,546	331,739	325,681	352,856	352,856	352,856
Employee Benefits	76,807	137,671	137,460	145,225	145,225	145,225
Total Personal Services	257,353	469,410	463,141	498,081	498,081	498,081
Operating Expenditures						
Purchased Property Services	-	-	-	-	-	-
Other Purchased Services	12,870	131,400	128,900	95,000	95,000	95,000
				A	dvertising, Commເ	inity Survey
Training & Conference	-	-	-	-	-	-
Materials & Supplies	34,199	13,000	7,100	12,400	12,400	12,400
					Camera	Equipment
Other Operating Costs	120	2,000	-	2,000	2,000	2,000
Total Operating Exps.	47,189	146,400	136,000	109,400	109,400	109,400
TOTAL EXPENDITURES	304,542	615,810	<u>599,141</u>	607,481	607,481	607,481
POSITIONS (FT/PT)	-	5/0	5/0	5/0	5/0	5/0





Operating Goals & Objectives:

To provide certain services and functions which are the responsibilities of all county governments, and other services, which the Board of Commissioners has determined to be necessary and appropriate. This will be accomplished by:

- a. Administering fair and impartial elections and maintaining accurate voting records.
- b. Settling and executing County policies.
- c. Maintaining public records in accordance with regulations and statutes and making these records readily available to the public.
- d. Appraising property, processing property tax billings, and collecting taxes and fees.
- e. Appropriating funds for principal/interest requirements for general obligation bonds/installment purchases in the Debt Service Fund when due.

BOARD OF ELECTIONS

Department Mission: To administer fair and impartial elections, register voters & accept campaign reports in accordance with Federal, State, County and Municipal laws and regulations.

Goals:

- Promote integrity and innovation in the administration of fair and impartial elections.
- Ensure accuracy and proper maintenance of the voter registration files.
- Streamline and improve poll worker recruitment, retention, and performance.
- Enhance understanding of the elections process through voter education and community outreach.

Program Descriptions:

Registration & Maintenance - Maintain current records, ensure accurate counts of new and changed registrations, assign voters to correct districts (congress, state, senate, judicial, state house, municipality, ward, commissioner & school) and maintain voter records. Facilitates the implementation of the National Voter Registration Act & NC's voter registration laws, sends verifications and confirmations to voters and keeps track of returns, and ensures the local

registration system is compatible with the State's registration system.

State, County & Municipal Elections - conducts elections as required and/or requested by Federal, State and Local Governments.

Accomplishments: The Board of Elections conducted and certified the November 8, 2023 municipal election and March 5, 2024 primary election, with 6.8% and 24.86% total turnout, respectively; implemented the new state voter ID law in both elections; implemented free voter ID-making services at BOE office; and offered public seminars about the voter ID law and free voter ID-making outreach services.

FY25 Goals: Effectively administer the November 5, 2024 general election; implement new ballot-on-demand system printers for early voting; conduct the third biennial Election Academy, a four-week program for Forsyth County residents to gain first-hand knowledge of the voting process; continue to expand on community outreach and voter engagement programming; and enhance professional development for staff.

Key Performance Measures:

264,291

Number of Registered Voters in Forsyth County (as of 4/10/2024)

1

Election to be Held

(County-wide General Election)

29,144

New/Changed Registrations
(as of 4/10/2024)

108 / 17

Number of Precincts /
Number of Early Voting Sites

Budget Highlights: The FY25 Adopted Budget for Board of Elections is a \$455,928 increase in expenditures over the FY24 Adopted Budget with net County dollars increasing \$627,943, or 24.0%. The primary drivers of this increase are increases in Personal Services, Temporary Help, and Materials & Supplies on the expenditure side. However, revenue is decreasing significantly as there is only one election in Fiscal Year 2025 and it requires all precincts to be open so municipalities will not reimburse the County for election costs.

BOARD OF ELECTIONS

PROGRAM SUMMARY						
	FY 22-23	FY 23-	24		FY 24-25	
	Actual	Original	Estimate	Request	Recommend	Adopted
Registration & Maint.	1,326,149	1,156,336	984,973	2,295,941	2,166,341	2,166,341
State, County & Mun. Elect.	326,567	1,074,833	882,053	520,756	520,756	520,756
Total	<u>1,652,716</u>	2,231,169	<u>1,867,026</u>	<u>2,816,697</u>	<u>2,687,097</u>	<u>2,687,097</u>
	FY 22-23	FY 23-		_	FY 24-25	
	Actual	Original	Estimate	Request	Recommend	Adopted
EXPENDITURES .						
Personal Services						
Salaries & Wages	586,009	737,321	676,778	723,459	723,459	723,459
Employee Benefits	195,910	223,261	288,219	235,323	235,323	235,323
Board Compensation	14,700	14,700	14,700	24,000	24,000	24,000
Total Personal Services	796,619	975,282	979,697	982,782	982,782	982,782
Operating Expenditures						
Professional Fees	471,126	667,924	578,533	1,005,444	1,005,444	1,005,444
		ncy workers to				
Maintenance Service	88,446	91,769	8,714	119,826	119,826	119,826
		uired maintenai	_			
Rent	42,123	43,600	17,511	62,748	62,748	62,748
					transport votir	ng equipment
Other Purchased Services	216,746	387,819	268,386	348,189	348,189	348,189
Voter card printing, software			_			hone services
Training & Conference	15,326	15,905	2,748	13,318	13,318	13,318
					mileage for ele	ction workers
General Supplies	15,633	43,316	9,047	271,320	141,720	141,720
			Supp	olies & small e	quipment for of	fice, elections
Operating Supplies	5,567	4,194	2,152	10,081	10,081	10,081
					Supplies, comp	uter software
Other Operating Costs	1,130	1,360	238	2,989	2,989	2,989
Total Operating Exps.	856,097	1,255,887	887,329	1,833,915	1,704,315	1,704,315
Equipment		-	-	-	-	-
TOTAL EXPENDITURES	<u>1,652,716</u>	2,231,169	<u>1,867,026</u>	<u>2,816,697</u>	<u>2,687,097</u>	<u>2,687,097</u>
Cost-Sharing Expenses						
<u>REVENUES</u>	-	126,868	-	135	135	135
POSITIONS (FT/PT)	10/28	10/28	10/18	10/18	10/18	10/18

REGISTER OF DEEDS

Mission: To serve the public in an efficient, courteous, and professional manner, while upholding the general statutes governing the Register of Deeds' practices, as set forth by the State of North Carolina. The office is responsible for recording, managing, preserving, and issuing all Forsyth County records pertaining to real property transactions, vital information on births, deaths and marriages, military service records and administering the notary oath.

Goals:

- Adhere to NC laws and statutes for the issuing, viewing, processing, and retrieving of public records.
- Ensure there is up to date operational information on the Register of Deeds and Forsyth County website.
- Continue to provide professional, courteous, and efficient customer service.

Program Descriptions:

Register of Deeds - provides the following services: Vital Records: files birth, death and marriage licenses; Real Estate Intake: receives & records real property deeds,

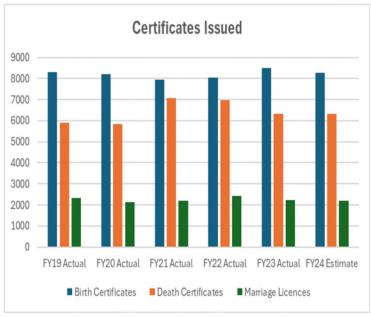
deeds of trust, business incorporations, and other legal documents; Scanning Department: creates images for all real estate & vital records documents; Record Storage & Retrieval: area in which real estate records are stored and retrieved; UCC: files and maintains Uniform Commercial Code Financing Statements for storage and retrieval.

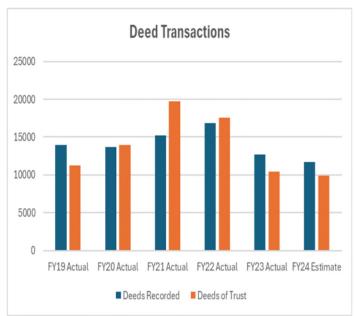
Automation Fund - provides funds to increase technology within the Register of Deeds' Office. Funds generated are set by the North Carolina General Statute and may be used only to enhance the department's technology and not supplant County funding for the Register of Deeds' Office.

Current Initiatives

- Work and collaborate with MIS and BIS for technology support needs for the office computers, printers, and software.
- Stay up-to-date on North Carolina laws and regulations concerning the Register of Deeds operations.

Key Performance Measures:





Budget Highlights: The FY25 Adopted Budget for the Register of Deeds reflects an increase of \$149,865 in expenditures and an increase of \$415,000 in revenue. These changes result in a \$265,135 or 6.1% decrease in net County dollars for FY25. The increase in expenditures is driven by an increase in Personal Services and Small Equipment. The increase in revenues is driven by projected increases in Statutory Fees and Excise Stamp revenues. The Register of Deeds has completed the digitization and scanning of old and backlog Birth, Death, Deed, and Deeds of Trust Books. Over one million historical records, approximately 1,292,400 pages, of original aged, brittle, fragile documents and deteriorated microfilm have been converted to digital images, making public records more easily accessible.

REGISTER OF DEEDS

PROGRAM SUMMARY						
	FY 22-23	FY 23	3-24		FY 24-24	
	Actual	Original	Estimate	Request	Recommend	Adopted
Register of Deeds	1,260,148	1,468,299	1,316,903	1,614,134	1,614,134	1,614,134
Automation Enhancement	203,152	115,470	93,187	119,500	119,500	119,500
Total	1,463,300	<u>1,583,769</u>	1,410,090	1,733,634	1,733,634	<u>1,733,634</u>
	FY 22-23	FY 23			FY 24-24	
_	Actual	Original	Estimate	Request	Recommend	Adopted
<u>EXPENDITURES</u>						
Personal Services						
Salaries & Wages	840,593	983,626	855,074	1,066,368	1,066,368	1,066,368
Other Employee Benefits	1,563	315	297	315	315	315
					•	ne stipends
Employee Benefits	404,008	456,923	434,517	518,291	518,291	518,291
					supplemental	
Total Personal Services	1,246,164	1,440,864	1,289,888	1,584,974	1,584,974	1,584,974
Operating Expenditures						
Maintenance Service	19,608	24,000		24,000	24,000	24,000
		_			& other office	•
Other Purchased Services	183,283	83,785	95,627	84,010	84,010	84,010
		-	-	_	al imaging of o	-
Training & Conference	450	2,300	400	2,300	2,300	2,300
General Supplies	7,958	28,700	16,234	28,700	28,700	28,700
On a nation Committee	2.004	2 470	C 100		e updates, offi	
Operating Supplies	3,984	2,470	6,190	6,500	6,500	6,500
Oth an On anating Coats	4.053	-			microfilm supp	
Other Operating Costs	1,853	1,650	1,751	3,150	3,150	3,150
Total On susting Free	247.426				hips & dues, Sp	
Total Operating Exps.	217,136	142,905	120,202	148,660	148,660	148,660
Capital Outlay						
Capital Outlay	-	-			-	-
TOTAL EXPENDITURES	<u>1,463,300</u>	<u>1,583,769</u>	<u>1,410,090</u>	<u>1,733,634</u>	<u>1,733,634</u>	<u>1,733,634</u>
REVENUES	5,514,943	5,920,970	7,408,188	6,335,970	6,335,970	6,335,970
POSITIONS (FT/PT)	21/0	21/0	21/0	21/0	21/0	21/0

TAX ADMINISTRATION

Department Mission: To list, discover, appraise, and maintain the ownership of all taxable property located in Forsyth County for ad valorem tax purposes as set forth in the Machinery Act of North Carolina. To process payments and enforce collection of ad valorem taxes and non-tax revenue within the limits of the General Statutes and applicable ordinances.

Goals:

- Administer the system to appraise and collect property taxes as the primary revenue source responsible for funding County services.
- Develop and maintain a system to establish all types of property values to meet the statutory requirements of "true value" while being transparent with the information that influences value.

Program Descriptions:

Tax Assessing - carries out services and activities regarding the general administration of Ad Valorem taxation.

Quadrennial Reappraisal - carries out the reappraisal of all real estate on a 4-year cycle, in house.

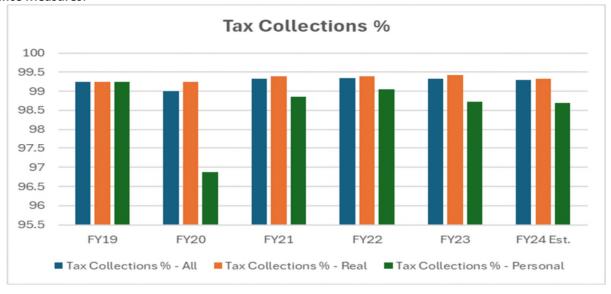
Tax Collection - processes payments on all taxes, licenses, parking tickets, hotel/motel tourism tax, City of Winston-

Salem sanitation liens, street assessments and mapping fees.

Current Initiatives:

- Maintain a current year levy collection rate of 99.30% for all annual bills charged to the Tax Collector, after accounting for bankruptcy appeals and foreclosure proceedings.
- Maintain timely data on Tax Parcel Viewer and the two PWAs (Public Web Access) for the public.
- Extend demolition and sanitation lien services to the Town of Kernersville and continue to develop and implement services currently in place for the City of Winston-Salem inter-local agreement and establish appropriate staff levels to accommodate needs.
- Increase MAR compliance.
- Complete the 2025 Reappraisal accurately, utilizing appropriate approaches to value for each property, with a January 1, 2025 mailout.
- Develop a formal on-boarding process for new staff including exposure to each area within the Tax Administration office.

Performance Measures:



FY22-23 Median Sales Ratio-Level – 68.38% FY22-23 Price-Related Differential – 102.82%

Budget Highlights: The FY25 Adopted Budget for Tax Administration reflects a \$492,009 increase in expenditures and a \$1,241 increase in revenue over the FY24 Adopted Budget resulting in a \$490,768 or 6.5% increase in net County dollars for FY25. The drivers are Personal Services, Professional & Technical Services, and Purchased Services. The largest driver for the increase is \$332,224 in Personal Services due to annualized performance increases and other increases in employee benefits.

TAX ADMINISTRATION

PROGRAM SUMMARY						
THO GIVANI SONAVIANI	FY 22-23	FY 23	FY 23-24 FY 24-25			
	Actual	Original	Estimate	Request	Recommend	Adopted
Tax Assessing	4,107,307	4,198,559	4,377,461	5,097,363	5,031,585	5,031,585
Quadrennial Reappraisal	435,251	1,011,740	524,082	881,090	763,570	763,570
Tax Collection	2,581,607	2,946,998	2,560,560	2,854,151	2,854,151	2,854,151
Total	<u>7,124,165</u>	<u>8,157,297</u>	<u>7,462,103</u>	<u>8,832,604</u>	<u>8,649,306</u>	<u>8,649,306</u>
	FY 22-23	FY 23	3-24		FY 24-25	
<u>-</u>	Actual	Original	Estimate	Request	Recommend	Adopted
<u>EXPENDITURES</u>						
Personal Services						
Salaries & Wages	3,364,300	3,798,651	3,370,455	3,914,572	3,873,658	3,873,658
Other Employee Benefits	5,313	-	385	-	-	-
Employee Benefits	1,531,053	1,643,368	1,545,593	1,923,710	1,900,585	1,900,585
Board Compensation	3,400	5,000	4,600	5,000	5,000	5,000
Total Personal Services	4,904,066	5,447,019	4,921,033	5,843,282	5,779,243	5,779,243
Operating Expenditures						
Professional Fees	442,485	705,372	610,380	795,372	795,372	795,372
					ice, legal fees fo	-
Maintenance Service	2,822	5,500	3,964	6,700	6,700	6,700
	101	222	250		Лар reproducer,	
Rent	191	230	258	250	250	250
Other Purchased Services	1,649,438	1,850,516	1,800,283	2,029,647	1,912,037	1,912,037
	Software li	cense, advertisii	ng, tax mail pro	cessing, collecti	ion svcs., insurai	nce premiums
Training & Conference	43,109	61,484	40,987	61,787	61,787	61,787
			Training for ce	ertification, requ	uired travel, pers	onal mileage
General Supplies	17,104	44,041	20,843	52,133	50,483	50,483
					subscriptions, c	ffice supplies
Operating Supplies	2,085	9,100	6,375	9,284	9,284	9,284
					er, plotting pap	er, tapes, files
Other Operating Costs	62,865	34,035	57,981	34,150	34,150	34,150
				-	hips & dues, ins	
Total Operating Exps.	2,220,099	2,710,278	2,541,071	2,989,323	2,870,063	2,870,063
Capital Outlay	-	-	-	-	-	-
TOTAL EVENINITURES	7.424.465	0.457.007	7.462.402	0.000.004	0.640.206	0.640.206
TOTAL EXPENDITURES	<u>7,124,165</u>	<u>8,157,297</u>	<u> </u>	<u>8,832,604</u>	<u>8,649,306</u>	<u>8,649,306</u>
DEVENILIES	1 615 260	1 EQ2 10 <i>6</i>	1 167 907	1 504 427	1 504 427	1 504 427
<u>REVENUES</u>	<u>1,615,269</u>	<u>1,593,186</u>	<u>1,167,897</u>	<u>1,594,427</u>	<u>1,594,427</u>	<u>1,594,427</u>
POSITIONS (FT/PT)	75/2	75/2	74/4	74/4	74/4	74/4
FUSITIONS (FI/FI)	13/2	13/2	74/4	74/4	74/4	74/4

NON-DEPARTMENTAL

Purpose: Non-Departmental is a group of accounts that are general in nature and apply to more than one department. These accounts are more centrally controlled by appropriating the funds in Non-Departmental. Every effort is made to include all feasible expenditures and revenues within operating budgets so that the accounts included in Non-Departmental are kept to a minimum.

Account Descriptions:

Personal Services - includes funds for costs associated with Retiree Health Insurance (\$3,400,000), partially offset by Retiree paid premiums; costs associated with the County's Unemployment expenditures (\$75,000); OPEB (Other Post Employee Benefits) [\$1,600,000]; Salary Savings - since there is no way to predict which departments will have vacancies or how many vacancies there will be in a given year, Salaries & Wages are budgeted at 100% but a negative \$4,000,000 is included here to capture those vacancies. Departments are unable to claim vacant position savings until the County is able reach this negative savings number. Also included in the Personal Services category of Non-Departmental is the projected costs for the annual Employment Performance Pay System. For Fiscal Year 2024-2025, the average increase is 3.63% with a range of 1% to 6% - the same percentage as Fiscal Year 2023-2024. This is based on an average employee rating of 3.1. An additional \$1,890,000 is included for compensation and classification adjustments.

Operating Expenditures - includes the costs associated with the Annual Audit (Financial and Single audits); costs for membership & dues for various County associations and organizations such as the NCACC, NaCO, UNC School of Government, and Piedmont Triad Regional Council of Governments.

Payments to Other Agencies - Pass through funds to Utilities Commission for tire disposal fees, solid waste fees, electronic recycling funds, and School PEG channel. All of these payments are 100% revenue offset.

Operating Transfers Out - Accounts for the annual transfer out to Subfund 107 for vehicle replacements Equipment Replacement CPO and transfers to other funds and capital project ordinances.

Revenues - Account for all state, federal, and other reimbursements, fees associated with the Payments to Other Agencies not specific to a particular departmental program or function.

PROGRAM SUMMARY

TROCKAW SOMMAN	FY 22-23	FY 23	3-24	FY 24-25		
	Actual	Original	Estimate	Request	Recommend	Adopted
Non-Departmental	28,685,979	15,787,885	9,264,993	17,539,311	14,024,429	13,914,429

Budget Highlights: The Fiscal Year 2024-2025 Adopted Budget for Non-Departmental includes funds for salary increases based on performance appraisals and compensation and classification adjustments based on a review of a study completed by the Piedmont Triad Regional Council. Other expenditures include pass-through funds based on revenue that is projected to be distributed to the County in Fiscal Year 2024-2025, funding for vehicle replacements, and funding for unexpected situations that may arise in Contingency.

NON-DEPARTMENTAL

	FY 22-23	FY 23	3-24		FY 24-25	
	Actual	Original	Estimate	Request	Recommend	Adopted
EXPENDITURES						
Personal Services						
Salary Savings	-	(4,000,000)	-	(4,000,000)	(4,000,000)	(4,000,000)
Retiree Hospitalization	3,454,662	3,400,000	3,500,000	3,400,000	3,400,000	3,400,000
Post Employment Benefits	-	1,600,000	=	1,600,000	1,600,000	1,600,000
Employment Performance Pay	-	2,681,160	=	2,795,781	2,795,781	2,795,781
Employer Share - 401k	-	-	=	2,607,705	-	=
Salary - Comp & Class	-	2,800,000	-	2,000,000	2,000,000	1,890,000
Retiree Life Insurance	-	-	-	10,000	10,000	10,000
Salaries	-	-	-	407,177	-	-
Unemployment	64,931	60,000	150,000	75,000	75,000	75,000
Total Personal Services	3,519,593	6,541,160	3,650,000	8,895,663	5,880,781	5,770,781
Operating Expenditures						
Professional Fees	30,000	113,000	41,125	113,000	113,000	113,000
				Fe	e for year-end a	nd single audit
Purchased Property Services	-	100,000	=	100,000	100,000	100,000
					Мо	ves and Upfits
Other Operating Costs	280,774	1,864,858	1,793,868	1,870,648	1,870,648	1,870,648
		Membe	rships \$181,648	, survivor benef	its \$20,000, Clair	ns \$1,669,000
Prior Year Encumbrances	-	1,800,000	-	1,800,000	1,800,000	1,800,000
Contingency	-	1,988,867	-	1,250,000	1,250,000	1,250,000
	\$450,00	0 general conting	gency, \$500,000	enhanced cont	ingency, \$300,00	00 special gifts
			-			
Total Operating Exps.	310,774	5,866,725	1,834,993	5,133,648	5,133,648	5,133,648
Payments T/O Agencies	789,064	630,000	1,030,000	760,000	760,000	760,000
Pass-throu	gh funds tire dis	posal fees, solid v	waste, electroni	c recycling (\$73.	5K), School PEG c	hannel (\$25K)
					100% i	revenue offset
Operating Transfers Out	24,066,547	2,750,000	2,750,000	2,750,000	2,250,000	2,250,000
	Opera	nting Transfers in	clude the Transf	^f er to the Motor	Vehicle Replace	ment Subfund
TOTAL SYDENG: TUBES	20 667 677	45 707 005	0.264.005	47 500 044	44.004.405	42.064.425
TOTAL EXPENDITURES	<u>28,685,978</u>	<u>15,787,885</u>	9,264,993	<u>17,539,311</u>	<u>14,024,429</u>	<u>13,914,429</u>
DE1/E111/E0	207 744 255	404 000 705	446 056 555	440 000 000	444 000 0-0	446 054 055
<u>REVENUES</u>	385,541,246	401,808,726	446,356,787	412,363,835	414,330,952	416,954,384

COMMUNITY GRANTS

Forsyth County funds various non-profit agencies and initiatives to provide services that span areas of County involvement not necessarily associated with departmental responsibilities. These requests are evaluated and approved on a year-by-year basis by the Board of Commissioners during the budget process.

	FY 22-23	FY 2	3-24		FY 24-25	
_	Actual	Original	Estimate	Request	Recommend	Adopted
Social Services						
Addiction Recovery Care Association, Inc.	-	-	-	2,584,000	-	-
Agency for Families in Distress	-	-	-	20,000	-	-
City of Lights Ministry	-	-	-	50,000	-	-
City of Winston Salem	-	-	-	441,669	-	-
Children's Law Center	157,872	50,000	50,000	50,000	-	50,000
Crisis Control Ministry	-	-	-	85,000	-	25,000
Eliza's Helping Hands	15,000	15,000	15,000	15,000	-	15,000
Experiment in Self-Reliance - IDA	26,695	50,000	50,000	75,000	-	50,000
Experiment in Self-Reliance - Operating	40,000	40,000	40,000	90,750	-	40,000
Family Services, Inc.	-	-	-	500,000	-	100,000
Friendship Resource Center	-	-	-	75,000	-	25,000
GIDE	100,000	-	-	-	-	-
HARRY Veterans	30,000	75,000	75,000	75,000	_	75,000
Healing Ministries	-	-	-	64,000	_	-
Horizons Residential Care Center	-	-	-	500,000	_	50,000
Housing Authority of Winston-Salem	-	-	-	2,000,000	-	-
My Brother's Second Chance	25,000	-	-	-	-	-
Morris Transportation LLC	-	_	-	15,000	_	-
Neighborhood's Hands	-	100,000	100,000	150,000	-	100,000
Neighbors for Better Neighborhoods	70,200	100,000	100,000	120,000	-	-
Senior Services, Inc.	_	375,000	375,000	400,000	-	385,000
Shepherd's Center of Kernersville, Inc	-	22,000	22,000	25,000	-	35,000
Shepherd's Center of Winston-Salem, Inc	-	33,000	33,000	40,000	-	24,000
The Wells Center, Inc. for Women in		•	·			·
Transit	-	-	-	200,000	-	-
Transaid – County	499,930	368,050	368,050	368,050	368,050	368,050
Triad Restorative Justice	-	-	-	23,000	-	-
United Way – Housing Matters	9,695	10,000	10,000	30,000	-	-
United Way – Partnership for	_	_	_	50,000	_	_
Prosperity	_	_	_	30,000	_	_
United Way – Community	-	-	_	500,000	_	-
Empowerment Center						
Whole Man Ministries	-	-	-	109,000	-	-
Winston-Salem Industries for the Blind	-	-	-	150,000	-	-
Winston-Salem Permaculture Collective	-	-	-	26,000	-	-
Winston-Salem Permaculture Collective	-	-	-	51,000	-	-
YMCA of Northwest North Carolina	-	-	-	500,000	-	50,000
Subtotal	974,392	1,238,050	1,238,050	9,382,469	368,050	1,392,050
<u>Cultural</u>						
Aspire Youth & Family, Inc.	-	-	-	27,086	-	-
Center for Creative Economy	-		_	35,000	-	25,000
		156				

COMMUNITY GRANTS

<u>1,819,857</u> <u>2,012,800</u> <u>2,012,800</u> <u>12,479,011</u>	<u>2,012,800</u>	2,012,800	<u>1,819,857</u>	otal County Funds
155,465 163,750 163,750 1,763,306	163,750	163,750	155,465	Subtotal
	-	-	-	Payments to Other Agencies
- 28,000	-	=	-	Commerce
mher of				Winston-Salem Black Chamber of
350,000	-	-	-	Corporation
13,750 13,750 - nment	13,/50	13,750	13,750	xpo Jnion Community Development
	12 750	42.750	40.750	riad Minority and Women's Business
	-	=	-	Smart Start of Forsyth County
- 100,000 100,000 100,000	100,000	100,000	-	Carolina)
				Miracles in Sight (The Eye Bank of North
•	-	_	-	Viemoriai industriai Community Development Corporation
	-	-	-	iving is Finally Enjoyable W-S Inc Memorial Industrial Community
	<u>-</u>	-	-	EAD Girls of NC
35,000		-	-	
		-	20,000	Kernersville Auto Museum Kernersville Chamber of Commerce
	-	-	- 20.000	mprints Cares Kernersville Auto Museum
10,000 150,000 250,000		-	10,000	HUSTLE Winston-Salem
11,715 150,000 10,000 - 150,000	-	-	•	Forsyth Humane Society
•	-	-	- 11 71	Downtown Winston-Salem Partnership
,	50,000	50,000	-	
·	50 000	-	100,000	Boston-Thurmond Community Network Crossnore Communities for Children
	<u>-</u> -	-	100 000	Action4Equity
64,125	<u>-</u> -	-	-	ABC of North Carolina
263,000 50,000	-	-	-	Nomen
				The A. Bailey Legacy Foundation for
				Non-Departmental
690,000 611,000 611,000 1,333,236	011,000	611,000	690,000	abtotai
690,000 611,000 611,000 1,333,236	- 611 000	- 611 000	690 <u>000</u>	Filad Cultural Arts Subtotal
101,150	-	-	-	riad Cultural Arts
	_	_	_	Corporation The Winston-Salem Symphony
evelopment 200,000	-	-	-	G.G. Atkins Community Development
- 40,000 40,000 -	40,000	40,000	-	Conservation Fund
mission 30,000	-	-	-	Piedmont Triad Film Commission
100,000	-	-	100,000	Korner's Folly
275,000 275,000 275,000 275,000	275,000	275,000	275,000	Caleideum
stival 75,000 75,000 -	75,000	75,000	75,000	National Black Theatre Festival
250,000	-	-	-	MUSE Winston-Salem
25,000 5,000 5,000 75,000	5,000	5,000	25,000	Reynolda House
15,000 15,000 15,000 15,000	15,000	15,000	15,000	RiverRun Film Festival
100,000 100,000 100,000 125,000	100,000	100,000	100,000	Old Salem, Inc.
100,000 100,000 100,000 175,000	100,000	100,000	100,000	Arts Council
- 1,000 1,000 -	,	•		LLove Festival

DEBT SERVICE

Mission: To meet the legal requirement that the full amount of debt from bonds and installment purchases is included in the County's annual budget.

Budget Highlights: Debt Service payments in the Fiscal Year 2024-2025 Adopted Budget are budgeted at \$86,707,683. While payments will total \$86,707,683, the total amount budgeted for Debt Service is \$89,976,334 due to some debt expenditures being budgeted in the Airport's budget and some reserves being generated in the 2008 Education Debt Leveling Plan, the 2014 Library Debt Leveling Plan, and a \$2,000,000 transfer into the 2016 Public Improvement Debt Leveling Plan.

Revenue for Debt Service includes appropriated fund balance from the 2006 Education Debt Leveling Plan, the 20216 Public Improvement Debt Leveling Plan, and the Courthouse Debt Leveling Plan. Other revenue includes Intergovernmental revenue from the City of Winston-Salem for their share of debt service related to the construction of the First and Chestnut Parking Deck and tax credit payments from Qualified School Construction Bonds. The last piece of revenue associated with Debt Service is a Transfer from the State Public School Building Capital Fund which are the lottery proceeds available to the County from lottery sales.

		FY 22-23	FY 2	3-24		FY 24-25	
		Actual	Original	Estimate	Request	Recommend	Adopted
General Obligation Bonds	_	64,601,144	75,351,599	74,252,023	74,476,429	74,476,429	74,476,429
Non-General Obligation Debt		11,860,795	11,761,162	11,752,264	11,580,508	11,580,508	11,580,508
Installment Purchase Contracts	6	4,821,555	691,683	691,683	660,752	660,752	660,752
Total		81,283,494	87,804,444	86,695,970	86,717,689	86,717,689	86,717,689
Debt By Service Area:							
	<u>24-25%</u>						
Emergency Communications	0.2%	136,395	71,450	71,449	142,371	142,371	142,371
EMS	0.1%	29,432	28,408	28,408	56,615	56,615	56,615
Sheriff Administration	2.1%	7,666,220	7,481,335	7,507,329	1,825,187	1,825,187	1,825,187
Courts	2.5%	2,150,515	1,709,257	1,910,022	2,161,541	2,161,541	2,161,541
Total Public Safety	4.8%	9,982,561	9,290,450	9,517,208	4,185,715	4,185,715	4,185,715
Health	0.5%	383,348	232,348	375,823	435,427	435,427	435,427
Social Services	2.7%	1,975,956	944,759	944,760	2,355,675	2,355,675	2,355,675
Total Health/Social Svcs.	3.2%	2,359,304	1,177,107	1,320,583	2,791,102	2,791,102	2,791,102
Forsyth Tech	8.2%	7,687,005	7,553,449	8,587,082	7,081,845	7,081,845	7,081,845
Schools	71.2%	52,170,454	61,961,762	59,866,080	61,777,164	61,777,164	61,777,164
Total Education	79.4%	59,857,459	69,515,211	68,453,162	68,859,009	68,859,009	68,859,009
Library	2.6%	1,786,816	2,128,592	2,128,592	2,239,965	2,239,965	2,239,965
Parks	3.1%	2,325,719	2,423,005	2,396,839	2,645,570	2,645,570	2,645,570
Total Culture & Rec.	5.6%	4,112,536	4,551,597	4,525,431	4,885,535	4,885,535	4,885,535
Technology	0.3%	211,257	105,017	105,016	238,846	238,846	238,846
General Services	1.7%	1,159,393	1,130,270	985,023	1,448,184	1,448,184	1,448,184
Administration/Other	5.0%	3,600,985	2,034,792	1,789,548	4,309,298	4,309,298	4,309,298
Total Admin./Other	6.9%	4,971,634	3,270,079	2,879,587	5,996,328	5,996,328	5,996,328
Total	100%	81,283,494	87,804,444	86,695,970	86,717,689	86,717,689	86,717,689

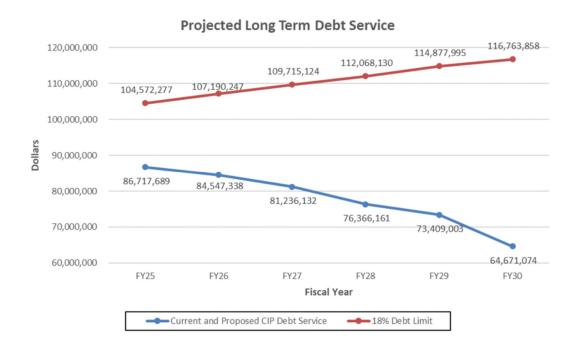
DEBT SERVICE

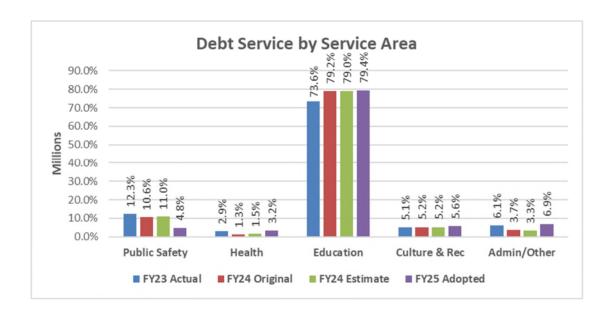
	FY 22-23	FY 2	3-24		FY 24-25	
	Actual	Original	Estimate	Request	Recommend	Adopted
Debt by Issuance						
2010D QSCBs -Bonds	1,378,459	1,316,554	1,316,553	6,971,554	6,971,554	6,971,554
2010E Refunding	6,061,750	5,125,000	5,125,000	-	-	-
2013 Public Improvement 2/3rds	832,969	809,969	809,969	786,969	786,969	786,969
2013 Educational Facilities	292,094	287,594	287,594	283,094	283,094	283,094
2013 Refunding	2,880,650	2,780,376	2,780,375	5,541,125	5,541,125	5,541,125
2014 Public Improvement 2/3rds	821,500	796,500	796,500	771,500	771,500	771,500
2014 Library Bonds	1,608,000	1,956,000	1,956,000	1,896,000	1,896,000	1,896,000
2015 Refunding Bonds	11,386,000	11,570,376	10,671,875	13,316,626	13,316,626	13,316,626
2017A Public Improvement 2/3rds	1,603,628	1,582,928	1,582,928	1,531,178	1,531,178	1,531,178
2017B GO P/I	5,982,181	5,843,682	5,843,681	5,705,182	5,705,182	5,705,182
2019A Public Improvement 2/3rds	1,810,213	1,756,713	1,756,713	1,703,213	1,703,213	1,703,213
2019B GO P/I	8,351,700	8,105,700	8,105,700	7,859,700	7,859,700	7,859,700
2020 Refunding	6,680,800	6,510,051	6,526,565	1,601,300	1,601,300	1,601,300
2021A Public Improvement 2/3rds	1,099,700	1,066,950	1,066,950	1,034,200	1,034,200	1,034,200
2021B GO P/I	9,170,750	8,938,750	8,938,750	8,706,750	8,706,750	8,706,750
2021C Refunding	4,640,750	4,608,751	4,608,750	4,573,750	4,573,750	4,573,750
2023A Public Improvement 2/3rds	-	2,820,847	2,774,094	2,794,350	2,794,350	2,794,350
2023B GO P/I	_	9,474,858	9,304,026	9,399,938	9,399,938	9,399,938
2014 Installment Purch (Refund)	722,985	691,683	691,683	660,752	660,752	660,752
2015 Installment Purch (Refund)	4,098,570	-	-	-	-	-
2021A LOBS New	3,758,115	3,756,499	3,756,501	9,366,500	9,366,500	9,366,500
2021A LOBS Ref	258,000	258,000	258,000	258,000	258,000	258,000
2021B LOBS New	5,729,941	5,716,809	5,712,909	5,000	5,000	5,000
2021B LOBS Ref	1,765,719	1,700,666	1,695,666	1,626,566	1,626,566	1,626,566
2019 CWSRF Loan	349,020	329,188	329,188	324,442	324,442	324,442
Total Expenditures	81,283,494	87,804,444	86,695,970	86,717,689	86,717,689	86,717,689
iotai Experiattares	32,200,404	27,00-1,-1-1			20,121,000	20,7 27,000
REVENUE	5,177,629	13,085,065	5,293,130	15,320,249	15,320,249	15,320,249

DEBT SERVICE

On April 27, 2015, the Board of Commissioners amended the County debt policy on the maximum annual debt service percentage allowable. In 2012, the Commissioners established a debt policy limiting the annual debt to fifteen percent (15%) of the total budget net of applicable revenue. The amended policy increases the maximum percentage to a straight eighteen percent (18%) maximum of the appropriations in the annually adopted budgets as reflected in the budget ordinance.

The chart below compares current long-term debt service to projected budgets for fiscal years 2025 through 2030. Decisions related to the funding of new projects are considered within the framework of the debt policy.





TOTAL DEBT OUTSTANDING Approved/Issued

			FISCAL	
MATURITY			AGENT	
DATE	PRINCIPAL	<u>INTEREST</u>	<u>FEES</u>	<u>TOTAL</u>
JUNE 30,				
2025	59,868,500	26,839,189	10,000	86,717,689
2026	60,483,500	24,063,838	-	84,547,338
2027	59,693,500	21,542,632	-	81,236,132
2028	57,466,310	18,899,851	-	76,366,161
2029	56,718,443	16,690,560	-	73,409,003
2030	50,133,443	14,537,631	-	64,671,074
2031	42,720,376	12,434,012	-	55,154,388
2032	42,479,712	10,698,966	-	53,178,678
2033	38,527,716	9,113,784	-	47,641,500
2034	35,148,500	7,657,352	-	42,805,852
2035	35,148,500	6,454,631	-	41,603,131
2036	35,148,500	5,249,766	-	40,398,266
2037	28,788,500	4,157,100	-	32,945,600
2038	24,663,500	3,265,039	-	27,928,539
2039	24,663,500	2,451,161	-	27,114,661
2040	18,678,500	1,631,134	-	20,309,634
2041	18,420,000	1,074,188	-	19,494,188
2042	6,375,000	522,288	-	6,897,288
2043	6,375,000	261,144	-	6,636,144
TOTAL	\$ 701,501,000	\$ 187,544,266	\$ 10,000	\$ 889,055,266

LEGAL DEBT LIMIT AND AVAILABLE CAPACITY

Restrictions on the amount of debt a county may incur are imposed by statute as well as by the State Constitution. G.S. 159-55 provides that the net debt of a county may not exceed 8% of the appraised value of the property subject to taxation by the county. Forsyth County's total legal debt capacity, outstanding debt, and remaining capacity for additional projects are shown below.

As mentioned earlier, in FY2015, the Board of Commissioners amended its official debt policy limiting debt service to 18% of the total annually appropriated budget. The amended policy increases the County's capacity to take on additional debt for future projects while limiting future outstanding debt to a level much lower than the legal capacity allowed by General Statute.

Legal Debt Margin	Outstanding Debt (Approved/Issued)	Unused Capacity
3,686,094,447	701,501,000	2,984,593,447



Special Revenue Funds Table of Contents

This section accounts for the proceeds of specific revenue sources that are legally restricted to expenditures for specific purposes.

PANDEMIC RESPONSE SPECIAL REVENUE FUND	162
EMERGENCY TELEPHONE SYSTEM SPECIAL REVENUE FUND	164
LAW ENFORCEMENT EQUITABLE DISTRIBUTION FUND	166
MOSER BEQUEST FOR CARE OF THE ELDERLY FUND	168
NC OPIOID SETTLEMENT FUND	170
STATE PUBLIC SCHOOL BUILDING CAPITAL FUND	172
Special Fire Tax District Fund	173
Special Fire Tax District Fund	173
Housing Grant Project	174

PANDEMIC RESPONSE SPECIAL REVENUE FUND

MISSION STATEMENT

This fund was initially adopted to account for funding received from the State as part of S.L. 2020-4, the 2020 COVID-19 Recovery Act, which could be used for necessary expenditures incurred during the period of March 1, 2020 through December 30, 2020, due to the public health emergency related to the Coronavirus Disease 2019.

The Fund has been amended to reflect funds for additional relief programs including the Emergency Rental Assistance Program (ERAP) and the American Rescue Plan Act.

BUDGET HIGHLIGHTS

For Fiscal Year 2024-2025, the Pandemic Response Special Revenue Fund is funding existing projects approved by the Board of Commissioners over the past few years. Essentially all funding has been allocated to various projects and a significant amount will be closed by the end of December 2024.

DDC)GRA	NA CH	INANA	ΛDV
PRU	JURA	เพเวน	IIVIIVI	ARI

	FY 24-25	FY 23-24		
<u>Adopted</u>	Recommend	<u>Request</u>	<u>Estimate</u>	<u>Original</u>
18,819,369	18,819,369	18,819,369	40,009,206	55,418,407

PANDEMIC RESPONSE SPECIAL REVENUE FUND

	FY 23-24			FY 24-25		
	<u>Original</u>	<u>Estimate</u>	<u>Request</u>	<u>Recommend</u>	<u>Adopted</u>	
Beginning Fund Balance	57,104,752	57,104,752	18,819,369	18,819,369	18,819,369	
Revenues:						
Intergovernmental-ERAP	-	-	-	-	-	
Intergovernmental-ARPA	-	-	-	-	-	
Intergovernmental-LIEAP	-	-	-	-	-	
Intergovernmental-State BH Crisis Funds	-	-	-	-	-	
Interest Earnings	-	1,723,823	-	-	-	
Total	-	1,723,823	-	-	-	
Total Resources	<u>57,104,752</u>	<u>58,828,575</u>	<u>18,819,369</u>	<u>18,819,369</u>	<u>18,819,369</u>	
Evmonditures						
Expenditures:						
ERAP Funds	1,238,298	1,238,298	-	-	-	
Personal Services-County	550,173	550,173	-	-	-	
Administrative Costs	411,342	411,342	-	-	-	
Emergency Assistance Payments	276,783	276,783	-	-	-	
Payments to Other Agencies	-	-	-	-	-	
American Rescue Plan Act (ARPA)	41,711,109	36,308,426	8,812,851	8,812,851	8,812,851	
Personal Services	3,236,463	13,000	75,000	75,000	75,000	
Premium Pay	-	-	-	-	-	
Other Purchased Services	-	-	-	-	-	
Travel	27,420	851	-	-	-	
Materials and Supplies	500	-	-	-	-	
Emergency Vehicles	3,109,031	3,109,031	-	-	-	
Capital Projects	5,595,690	4,000,000	-	-	-	
Payments to Other Agencies	23,677,290	23,120,829	-	-	-	
Budget Reserve	-	-	5,502,500	5,502,500	5,502,500	
Transfer to General Fund	6,064,715	6,064,715	3,235,351	3,235,351	3,235,351	
State Allocation-Crisis BH Partnership	12,469,000	2,462,482	10,006,518	10,006,518	10,006,518	
MIHP Program	-	-	-	904,853	904,853	
Security	-	190,000	210,000	210,000	210,000	
Construction	-	2,272,482	4,063,758	4,063,758	4,063,758	
Reserve	12,469,000	-	5,732,760	4,827,907	4,827,907	
Total	55,418,407	40,009,206	18,819,369	18,819,369	18,819,369	
Estimated Fund Balance	<u>1,686,345</u>	<u>18,819,369</u>	<u>-</u>			

EMERGENCY TELEPHONE SYSTEM SPECIAL REVENUE FUND

MISSION STATEMENT

To provide funds from the collection of E911 surcharge fees to be used to offset the cost of providing E911 services within Forsyth County as authorized by G.S. 62A-4.

BUDGET HIGHLIGHTS

Revenue in this fund is generated by a \$0.65 per month E911 surcharge collected by the State of N.C. Use of funds is restricted to allowable expenditures in support of the County 911 System, as specified by State Statute. Due to the County's current fund balance in the Emergency Telephone System Special Revenue Fund, the State will not distribute additional funds until the County reduces its fund balance.

Expenditures offset with this revenue include, but are not limited to, CAD maintenance and telephone system, including TDD lines for the hard of hearing and language lines for translation services.

PROGRAM SUMMARY					
	FY 23-	-24		FY 24-25	
	<u>Original</u>	Estimate	Request	Recommend	<u>Adopted</u>
	290,000	290,000	833,000	833,000	833,000

EMERGENCY TELEPHONE SYSTEM SPECIAL REVENUE FUND

	FY 23-24				
	Original	Estimate	Request	Recommend	Adopted
Beginning Fund Balance	2,117,585	2,117,585	1,959,311	1,959,311	1,959,311
Revenues:					
E911 Surcharge	-	-	-	-	-
Interest Earnings	-	66,888	-	-	-
Fund Balance	-	-	-	-	-
Total	-	66,888	-	-	-
Total Resources	2,117,585	2,184,473	1,959,311	1,959,311	1,959,311
Expenditures:					
Maintenance Service	90,000	64,263	90,000	90,000	90,000
Other Purchased Services	16,000	18,767	30,000	30,000	30,000
Travel/Training	5,000	3,551	5,000	5,000	5,000
General Supplies	25,000	6,341	53,000	53,000	53,000
Other Operating Costs	4,000	-	-	-	-
Equipment	150,000	-	655,000	655,000	655,000
Aid to the Government Agencies	-	-	-	-	-
Other Financing Uses	-	-	-	-	-
Total Expenditures	290,000	92,790	833,000	833,000	833,000
Estimated Fund Balance	1,985,213	1,959,311	<u>1,126,311</u>	1,126,311	1,126,311

LAW ENFORCEMENT EQUITABLE DISTRIBUTION SPECIAL REVENUE FUND

MISSION STATEMENT

To provide funds from drug seizure revenue for the eradication of drug trafficking in Forsyth County. These monies are to be used exclusively for equipment, personnel, and training as designated by the Sheriff.

BUDGET HIGHLIGHTS

Revenue in this fund is generated from the sale of assets and the taxes on drugs seized by the Sheriff's Office. Revenues are shared among the government agencies participating in the drug seizure.

Expenditures are limited by Federal DEA guidelines to activities supporting community policing activities, training, and law enforcement activities. Acceptable uses are identified in the U.S. Department of Justice Guide to Equitable Sharing of Federally Forfeited Property for State and Local Law Enforcement Agencies.

Expenditures from this fund include specialized training opportunities for officers, specialized interdiction equipment and supplies for officers and various other projects. The Sheriff will also match a Governor's Crime Grant with these funds.

PROGRAM SUMMARY					
	FY 23-	-24	FY 24-25		
	Original	Estimate	Request	Recommend	<u>Adopted</u>
	332,670	398,174	140,111	140,111	200,811

LAW ENFORCEMENT EQUITABLE DISTRIBUTION SPECIAL REVENUE FUND

	FY 23-24			FY 24-25		
	<u>Original</u>	<u>Estimate</u>	Request	Recommend	Adopted	
Beginning Fund Balance	1,137,595	1,137,595	840,431	840,431	840,431	
Revenues:						
Intergovernmental	20,000	86,223	20,000	20,000	20,000	
Interest Earnings	2,000	14,787	2,000	2,000	2,000	
Fund Balance	-	-	-	-	-	
Total	22,000	101,010	22,000	22,000	22,000	
Total Resources	1,159,595	1,238,605	<u>862,431</u>	<u>862,431</u>	862,431	
Expenditures:						
Salaries	-	-	-	-	-	
Supplies & Small Equipment	-	-	-	-	-	
Training	-	-	-	-	-	
Capital Equipment > \$5,000	-	-	25,000	25,000	40,700	
Emergency Vehicles	-	-	-	-	45,000	
Payments to other Agencies	-	-	115,111	115,111	115,111	
Other Financing Uses	332,670	398,174	-	-	-	
Total	332,670	398,174	140,111	140,111	200,811	
Estimated Fund Balance	826,925	840,431	722,320	722,320	661,620	

MOSER BEQUEST FOR CARE OF ELDERLY SPECIAL REVENUE FUND

MISSION STATEMENT

To grant residents over age 55 of Forsyth County that have a chronic or life threatening illness a request using proceeds from a generous gift by a former Forsyth County resident, Mr. O. Moser.

BUDGET HIGHLIGHTS

In October 2005, the Forsyth County Department of Social Services received a bequest of \$269,277 from the estate of Mr. O. Moser. The program is designed to provide assistance and special requests for the elderly population of Forsyth County.

PROGRAM SUMMARY					
	FY 23-24				
	<u>Original</u>	Estimate	Request	Recommend	<u>Adopted</u>
	50,000	6,719	50,000	50,000	50,000

MOSER BEQUEST FOR CARE OF ELDERLY SPECIAL REVENUE FUND

	FY 23 <u>Original</u>	3-24 <u>Estimate</u>	Request	FY 24-25 Recommend	Adopted
Opening Balance	298,321	302,863	302,822	302,822	302,822
Revenues:					
Interest Earnings	500	11,220	500	500	500
Total	500	11,220	500	500	500
Total Resources:	<u>298,821</u>	<u>309,541</u>	303,322	303,322	303,322
Expenditures:					
Assistance to Elderly	50,000	6,719	50,000	50,000	50,000
Total	50,000	6,719	50,000	50,000	50,000
Estimated Fund Balance	253,863	302,822	<u>253,322</u>	253,322	253,322

NORTH CAROLINA OPIOID SETTLEMENT SPECIAL REVENUE FUND

Along with numerous local governments across the nation, Forsyth County filed a lawsuit against opioid manufacturers and pharmaceutical distribution companies to hold them accountable for the opioid epidemic. The County has recently settled its lawsuit against three distributors and a manufacturer, as part of a nationwide settlement. The County executed a Memorandum of Agreement, prepared by the North Carolina Association of County Commissioners' 555 Committee and the North Carolina Department of Justice that provides for the equitable distribution of proceeds from this settlement. As part of this settlement, the County is projected to receive \$19,761,328 and these amounts are required to be spent on opioid-related expenditures.

BUDGET HIGHLIGHTS

For Fiscal Year 2024-2025, funds within the North Carolina Opioid Settlement Special Revenue Fund are being used for several strategies including Evidence-based Addiction Treatment, Recovery Support Services, Naloxone Distribution, a Syringe Service Program, Treatment of Opioid Use Disorder, Preventing Misuse of Opioids, Prevention of Overdose Deaths and Other Harms, and Leadership, Planning, and Coordination.

PROGRAM SUMMARY						
	FY 23	FY 23-24		FY 24-25		
	<u>Original</u>	Estimate	Request	Recommend	Adopted	
	2 428 898	1 388 097	3 323 965	3 323 965	3 323 965	

NORTH CAROLINA OPIOID SETTLEMENT SPECIAL REVENUE FUND

	FY 23 <u>Original</u>	FY 23-24 Original Estimate		FY 24-25 Request Recommend	
Beginning Fund Balance	64,866	64,866	4,828,593	4,828,593	Adopted 4,828,593
Revenues:					
Intergovernmental Interest Earnings	1,981,389 -	5,424,624 133,908	3,323,965	3,323,965 -	3,326,965
Total	1,981,389	5,558,532	3,323,965	3,323,965	3,323,965
Total Resources	2,046,255	<u>6,216,690</u>	8,152,558	<u>8,152,558</u>	<u>8,152,558</u>
Expenditures:					
Strategy 1	-	152,335	137,826	137,826	137,826
Strategy 2	-	34,591	225,000	225,000	225,000
Strategy 3	=	357,303	278,407	278,407	278,407
Strategy 4	-	350,311	480,300	480,300	480,300
Strategy 5	-	120,658	1,231,823	1,231,823	1,231,823
Strategy 6	-	286,000	142,375	142,375	142,375
Strategy 7	-	35,600	147,000	147,000	147,000
Strategy 8	-	51,299	532,234	532,234	532,234
Strategy 9	-	-	149,000	149,000	149,000
Budget Reserve	1,981,389	-	-	-	-
Total	-	1,388,097	3,323,965	3,323,965	3,323,965
Estimated Fund Balance	<u>64,866</u>	<u>4,828,593</u>	<u>4,828,593</u>	<u>4,828,593</u>	<u>4,828,593</u>

STATE PUBLIC SCHOOL BUILDING CAPITAL FUND

The 1987 Session of the North Carolina General Assembly passed legislation (the School Facilities Finance Act) establishing the Public School Building Capital Fund. The purpose of this fund is to assist county governments in meeting their public school building capital needs and their equipment needs under their local school technology plans. One part, the ADM Fund, is funded through corporate income taxes. The second part, the Lottery Fund, is funded through the North Carolina Education Lottery, which began in 2006. In Forsyth County, the Lottery portion of the PSBCF is used for debt service payments on school related capital projects.

				ESTIMATE	
	ORIGINAL	CURRENT	TOTALS	ACTIVITY	FUTURE
	BUDGET	BUDGET	AT 6-30-24	2024-25	ACTIVITY
Opening Balance	-	-	-	-	
Revenues					
Tfr From Special Revenue Fund	-	-	1,145,757	-	
Tfr Fr SR FdRes. Equity	-	-	184,565	-	
Fund Balance	145,400	1,330,150	-	-	
State Public School Bldg. Cap.	436,200	39,512,375	36,707,227	-	
Lottery Proceeds	-	71,169,545	74,196,187	3,650,000	
County Match (Bond Fd)	-	10,662,299	10,661,097	-	
Interest Earnings	-	162,074	162,074	-	
Total	581,600	122,836,443	123,056,907	3,650,000	
					Estimated
					future activity
Total Resources	581,600	122,836,443	123,056,907	3,650,000	depends on
					availability of
					funds from
					the State.
Expenditures					
School Construction Projects	581,600	59,714,442	60,572,651	-	
Debt Service Paid with Lottery Proceeds		63,122,001	62,484,256	3,650,000	
Total	581,600	122,836,443	123,056,907	3,650,000	
Estimated Fund Balance	-	-	-	-	

SPECIAL TAX DISTRICT FUNDS

	FY24 Approp.	FY24 Tax <u>Rate</u>	FY25 Req. Tax <u>Rate</u>	FY25 Recom. Tax <u>Rate</u>	FY25 Adopted Tax <u>Rate</u>	Tax Rate <u>Revenue</u>	Fund Balance <u>Approp.</u>	Total Approp.
Beeson Cross Rds* (F)	400,677	.0950	.0950	.0950	.0950	395,495	15,000	410,495
Beeson Cross Rds SD	52,374	.0950	.0950	.0950	.0950	42,758	3,500	46,258
Belews Creek** (P)	515,498	.1100	.1100	.1100	.1100	525,751	23,164	548,915
City View* (P)	49,670	.1000	.1000	.1000	.1000	49,164	1,270	50,434
Clemmons** (F)	2,063,484	.0600	.1000	.0800	.0800	2,717,724	74,000	2,791,724
Forest Hill**	14,921	.1200	.1200	.1200	.1200	13,768	1,173	14,941
Griffith* (P)	245,319	.0850	.1250	.1100	.1100	316,799	3,705	320,504
Gumtree** (P)	111,582	.1225	.1225	.1225	.1225	110,246	5,782	116,028
Horneytown** (P)	386,627	.1500	.1500	.1500	.1500	389,913	11,199	401,112
King of Forsyth Co.** (F)	667,710	.0850	.0850	.0850	.0850	671,001	-	671,001
Lewisville** (F)	1,960,639	.0850	.0900	.0900	.0900	2,096,459	56,034	2,152,493
Mineral Springs** (P)	276,527	.1200	.1200	.1200	.1200	272,691	16,254	288,945
Min. Springs SD	11,111	.1200	.1200	.1200	.1200	11,261	162	11,423
Mt. Tabor** (F)	97,980	.0850	.0850	.0850	.0850	97,726	5,500	103,226
Old Richmond** (P)	544,495	.0950	.1250	.1150	.1150	658,542	11,458	670,000
Piney Grove* (F)	1,058,007	.1400	.1400	.1400	.1400	1,064,267	26,984	1,091,251
Rural Hall** (F)	593,356	.1050	.1050	.1050	.1050	595,937	18,000	613,937
Salem Chapel** (P)	148,905	.1400	.1400	.1400	.1400	150,016	554	150,570
South Fork* (F)	5,584	.0600	.1000	.0800	.0800	7,247	100	7,347
Talley's Crossing** (P)	244,707	.1000	.1000	.1000	.1000	247,797	8,861	256,658
Triangle*	139,447	.0920	.0920	.0920	.0920	139,137	1,033	140,170
Union Cross** (P)	460,402	.1350	.1350	.1350	.1350	461,966	8,092	470,058
Vienna* (F)	859,538	.0850	.0850	.0850	.0850	872,127	42,000	914,127
Walkertown** (P)	483,288	.1000	.1000	.1000	.1000	479,649	12,725	492,374
West Bend*	65,952	.0850	.0900	.0900	.0900	68,951	2,283	71,234
County Overlay	506,884	.0039	.0039	.0039	.0039	519,316	-	519,316
*Fire Protection District **Fire/Rescue Districts	, ,	Part-Time Er SD = Service					(F) 24 Hou	ır Employees

This fund is used to account for new grants/projects that began in FY 2019.

	ORIGINAL	CURRENT	TOTALS	ESTIMATE ACTIVITY	FUTURE
	BUDGET	BUDGET	AT 6-30-24	<u>2024-25</u>	<u>ACTIVITY</u>
Opening Balance	-	-	-	421,640	421,640
Revenues					
2018 WSFC HOME	262,000	262,000	269,631	-	-
Municipalities	10,000	10,000	12,000	-	-
Transfer from General Fund	46,950	46,950	46,950	-	-
CDGB NSP Program Income	50,000	220,000	179,049	-	-
2018 Urgent Repair Program	100,000	100,000	91,237	-	-
HOME Program Income	425,000	580,000	783,406	-	-
Total	893,950	1,218,950	1,382,273	-	-
Total Resources	893,950	1,218,950	1,382,273	421,640	421,640
Expenditures					
2018 WSFC HOME	262,000	262,000	261,934	-	66
2018 WSFC HOME Local Match	56,950	56,950	51,778	-	5,172
CDGB NSP	50,000	200,000	169,101	-	30,899
2018 Urgent Repair Program	100,000	100,000	90,787	-	9,213
HOME Program Income	425,000	600,000	387,033	-	212,967
Total	893,950	1,218,950	960,633	-	258,317
Estimated Fund Balance	-	-	421,640	421,640	163,323

This fund is used to account for new grants/projects that began in FY 2020.

6/27/2019 11/24/2021

			ESTIMATE				
	ORIGINAL	CURRENT	TOTALS	ACTIVITY	FUTURE		
	BUDGET	BUDGET	AT 6-30-24	<u>2024-25</u>	<u>ACTIVITY</u>		
Opening Balance	-	-	-	57,818	(43,182)		
Devenues							
Revenues 2019 WSFC HOME	241,500	241,500	222.007		8,503		
Municipalities	12,000	12,000	232,997 12,000	_	6,505		
Transfer from General Fund	42,338	42,338	42,338	_	_		
2019 Urgent Repair Program	100,000	100,000	100,000	_			
2019 ESFR Program	190,000	345,000	261,908	_	83,092		
Total	585,838	740,838	649,243	_	91,595		
Total Resources	585,838	740,838	649,243	57,818	48,413		
Expenditures							
2019 WSFC HOME	241,500	241,500	241,499	12,000	(11,999)		
2019 WSFC HOME Local Match	54,338	27,169	17,558	9,000	611		
2019 Forsyth Co. Local Match	-	27,169	27,169	-	-		
2019 Urgent Repair Program	100,000	100,000	100,000	-	-		
2019 ESFR Program	190,000	345,000	205,199	80,000	59,801		
Total	585,838	740,838	591,425	101,000	48,413		
Estimated Fund Balance		_	57,818	(43,182)			

This fund is used to account for new grants/projects that began in FY 2021.

8/6/2020

		ESTIMATE				
	ORIGINAL	CURRENT	TOTALS	ACTIVITY	FUTURE	
	BUDGET	BUDGET	AT 6-30-24	<u>2024-25</u>	ACTIVITY	
Opening Balance	-	-	-	65,667	65,667	
Revenues						
2020 WSFC HOME	264,700	264,700	206,767	-	57,933	
Municipalities	10,000	10,000	10,000	-	, -	
Transfer from General Fund	49,558	49,558	49,558	_	_	
Forsyth County IDA	28,182	28,182	39,182	_	(11,000)	
CDBG NSP Program Income	150,000	150,000	89,171	-	60,829	
2020 NCHFA URP Program	100,000	100,000	100,000	-	, -	
Total	602,440	602,440	494,678	-	107,762	
Total Resources	602,440	602,440	494,678	65,667	173,429	
Expenditures 2020 WSFC HOME 2020 WSFC HOME Local Match	264,700 29,779	264,700 29,779	261,514 20,218	-	3,186 9,561	
Forsyth County IDA	28,182	28,182	17,500	-	10,682	
2020 Forsyth Co. Local Match	29,779	29,779	29,779	-	-	
CDBG NSP Program Income	150,000	150,000		_	150,000	
2020 NCHFA URP Program	100,000	100,000	100,000	-	-	
Total	602,440	602,440	429,011	-	173,429	
Estimated Fund Balance	-	-	65,667	65,667	-	

This fund is used to account for new grants/projects that began in FY 2022.

7/29/2021

		ESTIMATE					
	ORIGINAL	CURRENT	TOTALS	ACTIVITY	FUTURE		
	BUDGET	BUDGET	AT 6-30-24	<u>2024-25</u>	<u>ACTIVITY</u>		
Opening Balance	-	-	-	(137,376)	(170,376)		
Revenues							
2021 WSFC HOME	276,400	276,400	41,182	80,000	155,218		
Municipalities	10,000	10,000	10,000	-	-		
Transfer from General Fund	52,190	52,190	52,190	-	-		
2020 NCHFA URP Program	114,000	114,000	-	60,000	54,000		
Total	452,590	452,590	103,372	140,000	209,218		
Total Resources	452,590	452,590	103,372	2,624	38,842		
Expenditures							
2021 WSFC HOME	276,400	276,400	111,385	80,000	85,015		
2021 WSFC HOME Local Match	31,095	31,095	5,643	10,000	15,452		
2021 Forsyth Co. Local Match	31,095	31,095	25,483	8,000	(2,388)		
2021 NCHFA URP Program	114,000	114,000	98,237	75,000	(59,237)		
Total	452,590	452,590	240,748	173,000	38,842		
Estimated Fund Balance	-	-	(137,376)	(170,376)	-		
Estimated Fund Balance	-	-	-	-			

This fund is used to account for new grants/projects that began in FY 2023.

8/25/2022

		ESTIMATE					
	ORIGINAL	CURRENT	TOTALS	ACTIVITY	FUTURE		
	BUDGET	BUDGET	AT 6-30-24	<u>2024-25</u>	ACTIVITY		
Opening Balance	-	-	-	53,179	-		
Revenues							
2022 WSFC HOME	313,800	313,800	13,926	299,874	-		
Municipalities	10,000	10,000	10,000	-	-		
Transfer from General Fund	60,605	60,605	60,605	-	-		
HOME Program Income	800,000	800,000	1,529	798,471	-		
CDBG NSP Program Income	200,000	200,000	-	200,000	-		
2022 ESFR Program	162,000	162,000	41,095	120,905	-		
Total	1,546,405	1,546,405	127,155	1,419,250	-		
Total Resources	1,546,405	1,546,405	127,155	1,472,429	-		
Expenditures							
2022 WSFC HOME	313,800	313,800	7,126	306,674	-		
2022 WSFC HOME Local Match	35,302	35,302	6,800	28,502	-		
2022 Forsyth Co. Local Match	35,303	35,303	17,426	17,877	-		
HOME Program Income	800,000	800,000	1,529	798,471	-		
CDBG NSP Program	200,000	200,000	-	200,000	-		
2022 ESFR Program	162,000	162,000	41,095	120,905	-		
Total	1,546,405	1,546,405	73,976	1,472,429	-		
Estimated Fund Balance	-	-	53,179	-	-		
Estimated Fund Balance	-	-	-	-			

This fund is used to account for new grants/projects that began in FY 2024.

9/21/2023

			ESTIMATE				
	ORIGINAL	CURRENT	TOTALS	ACTIVITY	FUTURE		
	BUDGET	BUDGET	AT 6-30-24	<u>2024-25</u>	ACTIVITY		
Opening Balance	-	-	-	249,494	215,250		
Revenues							
2023 WSFC HOME	293,800	293,800	_	293,800	_		
Municipalities	10,000	10,000	10,000	-	-		
Transfer from General Fund	56,105	56,105	56,105	-	-		
2023 NCHFA Urgent Repair	132,000	132,000	55,234	76,766	-		
City of Winston-Salem	· -	1,500,000	215,250	1,284,750	-		
Total	491,905	1,991,905	336,589	1,655,316	-		
Total Resources	491,905	1,991,905	336,589	1,904,810	215,250		
Expenditures 2023 WSFC HOME	293,800	293,800		293,800			
2022 WSFC HOME Local Match	33,053	33,053	_	33,053			
2022 Forsyth Co. Local Match	33,052	33,052	31,861	1,191			
2023 NCHFA Urgent Repair	132,000	132,000	55,234	76,766			
Winston-Salem Housing Programs	-	1,500,000	215,250	1,284,750	_		
Total	491,905	1,991,905	87,095	1,689,560			
Total	431,303	1,331,303	67,033	1,065,500	_		
Estimated Fund Balance	-	-	249,494	215,250	215,250		
Estimated Fund Balance	-	_	_	-			



Capital Projects Ordinances (CPO) Table of Contents

This section accounts for all financial resources to be used for the acquisition or construction of major capital facilities. Listed below are brief descriptions for active Capital Project Ordinances previously approved. Following these are the detailed Capital Project Ordinances. The proposed Capital Improvement Program is in the next section.

2011 LIBRARY BOND CPO	180
2016 KALEIDEUM MUSEUM CPO	181
2016 Schools CPO	182
2016 FTCC CPO	183
2016 Parks Facilities CPO	184
2017 COURT FACILITIES BONDS CPO	185
2017 TANGLEWOOD BUSINESS PARK CPO	186
2018 SMITH REYNOLDS AIRPORT CPO	187
2019 Pay-Go CPO	188
2020 2/3rds Bonds CPO	189
2020 WS/FC Schools Capital Maintenance 2/3rds Bonds CPO	190
2020 Radio System Upgrade	191
2020 PAY-Go CPO	192
2021 Pay-Go CPO	193
2022 Belews Lake Park CPO	194
2022 PAY-Go CPO	195
2023 Pay-Go CPO	196

2011 LIBRARY BOND CPO

Fund 372 - Adopted: 9-12-2011 Amended: 3-9-2015, 9-14-2015, 9-28-2015, 12-21-15, 3-28-2016, 6-27-2016, 1-18-2018, 4-26-2018, 7-19-2018, 10-4-2018, 4-25-2019, 6-23-2022

Voter approved bonds from the November 2010 referendum to renovate or replace the Central Library, Kernersville Branch Library, and Clemmons Brand Library. The CPO has been amended to add other branch renovations through savings from the Central Library project.

			ESTIMATE	ATE		
	ORIGINAL	CURRENT	TOTALS	ACTIVITY	FUTURE	
	BUDGET	BUDGET	AT 6-30-24	2024-25	<u>ACTIVITY</u>	
Opening Balance	-	-	-	813,496	813,496	
Revenues						
Interest Earnings	-	212,037	698,571	-	-	
Special Gifts	-	394,089	457,919	-	-	
RJ/MM Reynolds Foundation	-	-	50,000	-	-	
Winston-Salem Foundation Grant	-	52,500	52,500	-	-	
Transfer from General Fund	-	1,611,451	1,611,451	-	-	
Transfer from 2008 PayGo CPO	240,000	240,000	240,000	-	-	
Transfer from 2016 Pay-Go CPO	-	1,611,451	1,611,451	-	-	
Bond Proceeds	40,000,000	40,000,000	34,000,000	-	-	
Bond Premium	-	2,920,098	2,920,098	-	-	
Total	40,240,000	47,041,626	41,641,990	-	-	
Total Resources	40,240,000	47,041,626	41,641,990	813,496	813,496	
Expenditures						
Library - Central	28,000,000	26,291,201	26,192,817	_	_	
Library - Branches	12,000,000	-	-	_	_	
Kernersville Branch Library		6,375,840	6,160,226	_	_	
Clemmons Branch Library	_	6,667,824	6,592,303	_	_	
Other Branches	-	711,724	465,655	_	_	
Library Planning	240,000	140,000	235,420	_	_	
Debt Issuance Costs	-	143,000	530,036	-	-	
Transfer to General Fund	_	440,000	440,000	-	813,496	
Transfer to 2021 Pay-Go CPO	_	212,037	212,037	_	, -	
Library - NPR	_	6,060,000	-	_	-	
Total	40,240,000	47,041,626	40,828,494	-	813,496	
Estimated Fund Balance	-	-	813,496	813,496	-	

2016 KALEIDEUM MUSEUM CPO

Fund 388 - Adopted: 6-27-2016 Amended: 12-19-2016, 2-28-2019, 10-10-2019, 1-16-2020, 1-6-2022 4-21-2022, 12-7-2023

Accounts for funds to assist with the construction of a new family museum, facilitated by the merger of the Children's Museum of Winston-Salem and SciWorks, now known as Kaleideum. Funds will be used from the sale of various County-owned properties as well as \$2,500,000 previously set aside for a speculative building in the Union Cross Business Park. \$1,000,000 of funding provided by the State in the 2nd year of the 2015-2017 biennium budget through the NC Department of Natural and Cultural Resources. \$500,000 to be used for design and construction costs with the remaining \$500,000 used to design/purchase museum exhibits.

	ORIGINAL	CURRENT	TOTALS	ACTIVITY	FUTURE
	BUDGET	BUDGET	AT 6-30-24	2024-25	ACTIVITY
Opening Balance	-	-	-	4,360,945	-
Revenues					
NC Cult'rl Resources Museum Grant	-	1,000,000	1,000,000	-	-
City of Winston-Salem	-	2,000,000	434,259	1,565,741	-
Interest Earnings	-	100,000	563,665	-	-
Sale of Surplus Property	12,800,000	-	_	-	-
Other Sales	1,000,000	-	_	-	-
Sale of Real Property	-	2,850,000	3,559,309	-	-
Special Gifts	340,000	-	_	-	-
Miscellaneous Income	700,000	200,000	_	-	-
Other Reimbursements	-	-	340,795		
Transfer from General Fund	2,500,000	13,921,088	13,921,088	-	-
Transfer from 2017 Court Facilities CPO	-	8,250,000	8,250,000		
Net Issue Premium	-	-	2,120,153		
Other Borrowing Proceeds	-	12,758,912	10,430,000	-	-
Total	17,340,000	41,080,000	40,619,269	1,565,741	-
Total Resources	17,340,000	41,080,000	40,619,269	5,926,686	-
Expenditures					
New Familly Museum Construction	17,340,000	32,830,000	28,008,324	4,821,676	-
Transfer to the General Fund	-	8,250,000	8,250,000	1,105,010	
Total	17,340,000	41,080,000	36,258,324	5,926,686	-
Estimated Fund Balance	-	-	4,360,945	-	-

Fund 393 - Adopted: 12-19-2016 Amended: 4-24-2017, 8-31-2017, 10-12-2017, 1-18-2018, 4-12-2018, 4-26-2018, 5-24-2018, 11-15-2018, 12-6-2018, 6-27-2019, 2-27-2020, 4-2-2020, 12-3-2020, 12-17-2020, 4-15-2021, 9-16-2021, 1-6-2022 2-2-2023, 6-29-2023, 12-21-2023 1-18-2024, 5-2-2024

Bond referendum voter-approved in November 2016 for \$350,000,000. Various projects funded within these bonds. Project categories include Maintenance & Technology, Building Capital Projects, and Safety & Traffic projects at various sites.

	ORIGINAL	CURRENT	TOTALS	ESTIMATE ACTIVITY	FUTURE
	BUDGET	BUDGET	AT 6-30-24	<u>2024-25</u>	<u>ACTIVITY</u>
Opening Balance	-	-	-	105,798,726	87,787,257
Revenues					
Interest Earnings	813,953	813,953	5,787,692	-	-
Winston-Salem/Forsyth County Schools	-	1,200,000	892,313	-	
Bond Proceeds	350,000,000	350,000,000	341,606,056	-	(21,441,171)
Net Issue Premium	-	-	29,835,115	-	-
Total	350,813,953	352,013,953	378,121,176	-	(21,441,171)
Total Resources	350,813,953	352,013,953	378,121,176	105,798,726	66,346,086
Expenditures					
Debt Issuance Costs	813,953	813,953	525,093	72,215	216,645
Schools Capital Projets - Reserve	350,000,000	7,645,628	-	-	7,645,628
Maintenance & Technology Projects	-	54,420,000	44,283,702	2,534,075	7,602,224
Building Capital Projects	-	274,975,441	220,821,053	13,538,597	40,615,791
Safety & Traffic Projects	-	14,158,931	6,692,602	1,866,582	5,599,747
Transfer to General Fund	-	-	-	-	-
Total	350,813,953	352,013,953	272,322,450	18,011,469	61,680,034
Estimated Fund Balance	-	-	105,798,726	87,787,257	4,666,052

2016 FORSYTH TECHNICAL COMMUNITY COLLEGE CPO

Fund 394 - Adopted: 12-19-2016

Amended: 4-24-2017 11-30-2017, 2-27-2019

2-16-2023

Bond referendum voter-approved in November 2016 for \$65,000,000. Projects include Phases 3 & 4 of the Oak Grove project, Learning Commons, Transportation Center Addition, and Aviation Center.

	ORIGINAL	CURRENT	TOTALS	ACTIVITY	FUTURE
	BUDGET	BUDGET	AT 6-30-23	2023-24	<u>ACTIVITY</u>
Opening Balance	-	-	-	34,618,026	3,767,503
Revenues					
Bond Proceeds	65,000,000	65,000,000	60,930,065		-
Interest Earnings	151,163	151,163	2,487,187	-	-
Net Issue Premium	-	-	4,069,935	-	-
Total	65,151,163	65,151,163	67,487,187	-	-
Total Resources	65,151,163	65,151,163	67,487,187	34,618,026	3,767,503
Expenditures					
Debt Issuance Costs	151,163	151,163	135,106	7,308	16,057
Oak Grove Phases 3 and 4	-	21,000,000	16,436,700	4,563,300	-
Learning Commons	-	18,198,839	578,275	17,620,564	-
Transportation Center Addition	-	9,201,161	541,810	8,659,351	-
Aviation Center	-	16,600,000	15,177,270	-	1,422,730
Budget Reserve	65,000,000	-	-	-	-
Transfer to General Fund	-	-	-	-	2,328,716
Total*	65,151,163	65,151,163	32,869,161	30,850,523	3,767,503
Estimated Fund Balance	-	-	34,618,026	3,767,503	_

2016 PARKS AND RECREATION FACILITIES CPO

Fund 395 - Adopted: 12-19-2016 Amended: 12-7-2023, 6-27-2024

Voter approved bonds for \$15 million approved bonds in the November 2016 Referendum. Bonds issued in increments of \$3.75 million every other year - 2017, 2019, 2021, and 2023. Bond funds will be used to make improvements at Tanglewood Golf Course Improvements, clubhouse improvements, roadway access improvements at Tanglewood Park, replace playground equipment at various parks, prepare a Horizons Park Master Plan, infrastructure improvements at Horizons Park, new Multi-use Agriculture Event Center, and a greenway project for Triad Park.

				ESTIMATE	
	ORIGINAL	CURRENT	TOTALS	ACTIVITY	FUTURE
	BUDGET	BUDGET	AT 6-30-24	2024-25	ACTIVITY
Opening Balance	-	-	-	15,358,913	11,784,100
Revenues					
Bond Proceeds	15,000,000	15,000,000	13,801,757	-	-
Interest Earnings	34,884	34,884	200,845	-	-
Net Issue Premium	-	-	1,212,598	-	-
Transfer from General Fund	-	3,600,000	3,600,000		
Transfer from 2022 Pay-Go CPO	-	5,000,000	5,000,000		
Total	15,034,884	23,634,884	23,815,200	-	-
Total Resources	15,034,884	23,634,884	23,815,200	15,358,913	11,784,100
Expenditures					
Debt Issuance Costs	34,884	34,884	17,867	_	17,017
Parks and Recreation Project Costs	3,750,000	34,004	17,007	_	17,017
Parks Facilities Budget Reserve	11,250,000			_	_
Architectural & Engineering Design	11,230,000	615,000	200,755	_	375,669
Union Cross Playground	-	150,000	120,481	-	373,009
Walkertown Playground	-	150,000	143,686	-	-
421 River Park Playground	-	50,000	86,185	-	-
Tanglewood Golf Upgrades	-		2,404,832	-	-
Tanglewood Roadway Improvement	-	2,625,000 1,050,000	1,053,860	-	-
Tanglewood Multi-Use Trail	_	900,000	938,576	-	-
Tanglewood Multi-Ose Trail Tanglewood Par 3 Greens	-	625,000	287,242	-	-
Horizon's Playground	-	150,000	145,613	-	-
· -	-			-	-
CG Hill Playground	-	150,000	203,433 166,227	-	-
Joanie Moser Park	-	150,000	100,227	-	-
Tanglewood Clubhouse	-	200.000	-	-	200.000
Triad Park - Greenway	-	300,000	121 550	45 705	300,000
Horizons Park Master Plan Phase 1	-	2,500,000	131,558	45,785	2,322,657
Multi-Use Agricultural Event Center	-	12,585,000	955,972	3,529,028	8,100,000
Transfer to General Fund	-	1 600 000	1 600 000	-	627,190
Transfer to 2019 Pay-Go CPO	45 024 004	1,600,000	1,600,000	-	-
Total	15,034,884	23,634,884	8,456,287	3,574,813	11,742,533
Estimated Fund Balance	-	-	15,358,913	11,784,100	41,567

Fund 396 - Adopted: 03-13-2017 Amended 4-12-2018 12-20-2018, 4-16-2020, 12-7-2023

Accounts for funding of renovation or replacement of existing Forsyth County Court facility. \$5 million in 2/3rds bonds issued in March 2017 for the purpose of providing funds, together with any other available funds, for acquiring, constructing, expanding, improving, renovating, and equipping courthouse buildings and facilities, including without limitation, the acquisition of related land and rights of way in Forsyth County.

		_			
	ORIGINAL	CURRENT	TOTALS	ACTIVITY	FUTURE
	BUDGET	BUDGET	AT 6-30-24	2024-25	ACTIVITY
Opening Balance	-	-	-	7,829,970	-
Revenues					
Bond Proceeds	5,000,000	115,915,200	4,709,862	-	-
Installment Purchase	-	-	86,658,650	-	-
Interest Earnings	-	1,351,000	442,721	-	-
Net Issue Premium	-	-	15,784,202	-	-
Total	5,000,000	117,266,200	107,595,435	-	-
Total Resources	5,000,000	117,266,200	107,595,435	7,829,970	-
Expenditures					
Debt Issuance Costs	-	101,000	99,794	-	-
Design/Architect/Engineering/Land	-	-	9,075,856	1,255,767	-
Construction	-	-	82,339,815	6,574,203	
Capital Outlay - B/O	5,000,000	108,915,200	-	-	-
Transfer to 2016 New Family Museum CPO	-	8,250,000	8,250,000		
Total	5,000,000	117,266,200	99,765,465	7,829,970	-
Estimated Fund Balance	-	-	7,829,970	-	-

2017 TANGLEWOOD BUSINESS PARK CPO

Fund 397 - Adopted: 3-27-2017

Amended: 1-18-2018, 4-26-2018

5-10-2018, 7-25-2019

2-16-2023

Funds to assist in the development of the Forsyth County Tanglewood Business Park located in western Forsyth County. Funds include grant dollars from the Golden LEAF Foundation, City/County Utilities - out of county utilities services dollars, and sale of business park property to investors. Funds will be used to assist with developing the infrastructure on County-owned property at Idols Road for business development.

	ORIGINAL	CURRENT	TOTALS	ESTIMATE ACTIVITY	FUTURE
	BUDGET	BUDGET	AT 6-30-23	2023-24	<u>ACTIVITY</u>
Opening Balance	-	-	-	1,660,246	1,222,954
Revenues					
Golden Leaf Foundation Grant	100,000	100,000	-	-	-
NC Department of Commerce	-	2,400,000	-	-	-
City/County Utilities - out of county service funds	690,000	690,000	690,000	-	-
Sale of Land	399,500	399,500	399,500	-	-
Interest Earnings	-	-	107,496	-	-
Borrowing Proceeds	-	4,473,300	4,920,300	-	-
Transfer from General Fund	-	1,400,000	1,400,000	-	-
Total	1,189,500	9,462,800	7,517,296	-	-
Total Resources	1,189,500	9,462,800	7,517,296	1,660,246	1,222,954
Expenditures					
Tanglewood Business Park	790,000	8,953,300	5,361,613	437,292	_
Beaufurn	-	509,500	495,437	-	14,063
Budget Reserve	399,500	-	-	-	-
Transfer to the General Fund	-	-	-	-	-
Total	1,189,500	9,462,800	5,857,050	437,292	14,063
Estimated Fund Balance	-	-	1,660,246	1,222,954	1,208,891

2018 SMITH REYNOLDS AIRPORT CPO

Fund 333 - Adopted: 12-20-2018 Amended: 9-12-2019, 5-6-2021, 9-16-2021 1-6-2022, 3-3-2022, 6-23-2022, 12-15-2022 5-18-2023, 5-2-2024, 6-27-2024

This Capital Projects Ordinance was established to account for capital projects at the airport and is funded through a transfer from the General Fund and other revenue from the Federal Aviation Administration, the North Carolina Department of Transportation, Bond Proceeds, Pay-Go funds, and other revenue.

		ESTIMATE				
	ORIGINAL	CURRENT	TOTALS	ACTIVITY	FUTURE	
	BUDGET	BUDGET	AT 6-30-24	2024-25	<u>ACTIVITY</u>	
Opening Balance	-	-	-	14,548,019	5,667,108	
Revenues						
NC Department of Transportation	8,825,000	29,935,040	-	7,000,000	22,935,040	
Federal Aviation Administration	729,000	13,163,200	1,306,110	6,344,219	5,512,871	
Department of Commerce EDA Grant	-	4,450,677	-	4,450,677	-	
State Capital Infrastructure Funds	-	23,000,000	11,500,000	11,500,000	-	
Interest Earnings	-	-	1,120,536	-	-	
Sale of Property	-	1,550,679	1,550,679	-	-	
Transfer from General Fund	326,000	4,888,580	326,000	825,000	3,737,580	
Transfer from 2018 Pay-Go CPO	-	425,680	425,680	-	-	
Transfer from 2019 Pay-Go CPO	-	1,925,415	1,925,415	-	-	
Transfer from 2022 Pay-Go CPO	-	4,000,000	4,000,000			
Bond Proceeds	-	17,000,000	17,000,000	-	-	
Total	9,880,000	100,339,271	39,154,420	30,119,896	32,185,491	
Total Resources	9,880,000	100,339,271	39,154,420	44,667,915	37,852,599	
Expenditures						
Runway 15-33 Improvements	2,125,000	2,250,000	46,268	103,759	2,099,973	
Terminal Ramp, Runway 4-22	200,000	205,600	204,204	-	-	
Taxiway Lima and Ramp	6,200,000	14,550,000	380,866	127,610	14,041,524	
Taxiway Quebec	550,000	649,080	457,545	191,535	-	
Terminal Area Improvements	550,000	29,000,000	14,090,447	9,001,161	5,908,392	
4001 North Liberty Street Improvements	195,000	6,610,015	382,851	208,178	6,018,986	
Terminal Fencing	60,000	70,220	62,221	-	-	
Airfield Drainage Improvements	-	500,000	98,509	8,200	393,291	
Runway 15-33 Rehabilitation	-	8,500,000	7,343,852	375,646	780,502	
Taxiway Alpha	-	14,350,920	767,000	8,197,932	5,385,988	
Capital Repair/Maintenance	-	2,284,436	696,236	120,422	1,467,778	
Security Upgrades	-	350,000	-	350,000	-	
South Ramp & Quebec Ramp Study	-	250,000	13,652	110,114	126,234	
MRO Hangar Development	-	14,900,000	62,750	14,837,250	-	
Car Wash	-	584,000	-	84,000	500,000	
Brushy Fork	-	300,000	-	300,000	-	
Lower Terminal Parking	-	985,000	-	985,000	-	
3820 North Liberty Improvements	-	100,000	-	100,000	-	
4400 Lansing Drive Improvements	-	2,000,000	-	2,000,000	-	
Landfill Environmental and Site Prep	-	1,400,000	-	1,400,000	-	
South Ramp Site Demolition	-	200,000	-	200,000	-	
Liberty Street Land Acquisition	-	300,000	-	300,000	-	
Total	9,880,000	100,339,271	24,606,401	39,000,807	36,222,668	
Estimated Fund Balance	-	-	14,548,019	5,667,108	1,629,931	

Fund 336 - Adopted: 1-16-2020

Amended: 1-21-2021, 4-15-2021, 5-6-2021

12-7-2023

Funds made available per the County's fund balance policy of any funds above the required 14% would go towards capital purposes. The 2019 Pay-Go CPO includes \$5,841,610 that were available as of June 30, 2019 and additional funds from the closeout of projects in the 2016 Pay-Go CPO and the 2018 Pay-Go CPO.

				ESTIMATE	
	ORIGINAL	CURRENT	TOTALS	ACTIVITY	FUTURE
	BUDGET	<u>BUDGET</u>	AT 6-30-24	<u>2024-25</u>	ACTIVITY
Outsides Balance				45 744 650	44.072.040
Opening Balance	-	-	-	15,741,650	11,973,018
Revenues					
State	-	4,000,000	4,000,000	-	-
Transfer from General Fund	5,841,610	8,460,620	8,460,620	-	-
Transfer from 2016 Pay-go CPO	839,450	839,450	839,450	-	-
Transfer from 2016 Parks Facilities CPO	-	1,600,000	1,600,000	-	-
Transfer from 2018 Pay-go CPO	839,132	839,132	839,132	-	-
Transfer from 2018 2/3rds Bonds CPO	-	671,000	671,000	-	-
Transfer from 2020 Pay-go CPO	-	3,567,017	3,567,017	-	-
Transfer from 2020 2/3rds Bonds CPO	-	600,000	600,000	-	-
Transfer from 2021 Pay-go CPO	-	269,344	269,344	-	-
Transfer from 2022 Pay-go CPO	-	285,943	285,943	-	-
Interest Earnings	-	1,265,927	1,265,927	-	-
Total	7,520,192	22,398,433	22,398,433	-	-
Total Resources	7,520,192	22,398,433	22,398,433	15,741,650	11,973,018
Expenditures					
Enterprise Resource Planning System	3,000,000	4,415,000	4,415,000	-	-
Budget Reserve for U.S. EDA Grant for Smith Reynolds Airport	1,925,415	-	-	-	-
Tanglewood Clubhouse	2,594,777	15,973,018	231,368	3,768,632	11,973,018
Transfer to the General Fund	-	85,000	85,000	-	-
Transfer to the 2018 Airport CPO	-	1,925,415	1,925,415	-	-
Total	7,520,192	22,398,433	6,656,783	3,768,632	11,973,018
Estimated Fund Balance	-	-	15,741,650	11,973,018	-

2020 2/3 RDS BONDS CPO

Fund 337 - Adopted: 8-6-2020 Amended: 3-3-2022, 12-7-2023

CCTINAATE

Accounts for lifecycle maintenance projects for the General Services Capital Repair and Maintenance Program and for the Parks System capital maintenance and repair and park system development projects.

				ESTIMATE	
	ORIGINAL	CURRENT	TOTALS	ACTIVITY	FUTURE
	BUDGET	BUDGET	AT 6-30-24	2024-25	ACTIVITY
Opening Balance	-	-	(600,000)	2,500,626	2,006,559
Revenues					
Bond Proceeds	4,000,000	4,000,000	3,531,081	-	-
Interest Earnings	-	-	129,268	-	-
Net Issue Premium	_	-	470,091	_	_
Total	4,000,000	4,000,000	4,130,440	_	_
	.,,	.,,	,,,,,,,,,,,,,,,,,,,,,,,,,,,,,,,,,,,,,,,		
Total Resources	4,000,000	4,000,000	4,130,440	2,500,626	2,006,559
101411103041003	.,000,000	.,000,000	.,200,0	_,500,0_0	_,000,000
Expenditures					
County Capital Maintenance/Repair	2,000,000	2,000,000	702,576	490,175	807,249
Parks Capital Maintenance	2,000,000	1,800,000	127,238	3,892	1,668,870
Transfer to 2019 Pay-Go CPO	2,000,000	600,000	· ·	3,032	1,000,070
•	-	•	600,000		
Transfer to Belews Creek Park CPO	-	200,000	200,000	-	4.756
Transfer to the General Fund	-	-	-	-	1,756
Total	4,000,000	4,600,000	1,629,814	494,067	2,477,875
Estimated Fund Balance	-	(600,000)	2,500,626	2,006,559	(471,316)

2020 WSFCS CAPITAL MAINTENANCE 2/3RDS BONDS CPO

Fund 338 - Adopted: 8-6-2020

Amended: 12-3-2020, 9-2-2021, 12-2-2021

Funding for School System life cycle maintenance projects such as roofs, HVAC systems, paving, boilers, carpeting, flooring, etc. Bond proceeds issued every other year with \$1.735 million transferred annually from the General Fund. \$500,000 was appropriated from the 2020 Pay-Go CPO for HVAC improvements to assist with COVID-19 impacts.

				ESTIMATE	
	ORIGINAL	CURRENT	TOTALS	ACTIVITY	FUTURE
	BUDGET	BUDGET	AT 6-30-24	2024-25	<u>ACTIVITY</u>
Opening Balance	-	-	-	1,522,784	128,320
Revenues					
Interest Earnings	-	-	125,830	-	-
Transfer from the General Fund	1,735,000	3,470,000	3,470,000	-	-
Transfer from 2020 Pay-Go CPO	-	500,000	500,000	-	-
Bond Proceeds	8,500,000	8,500,000	7,503,547	-	-
Net Issue Premium	-	-	998,943	-	-
Total	10,235,000	12,470,000	12,598,320	-	-
Total Resources	10,235,000	12,470,000	12,598,320	1,522,784	128,320
Expenditures Schools Capital Outlay	10,235,000	12,470,000	11,075,536	1,394,464	-
Transfer to the General Fund	- 10 225 000	-	-	-	128,320
Total	10,235,000	12,470,000	11,075,536	1,394,464	128,320
Estimated Fund Balance	-	-	1,522,784	128,320	-

2020 RADIO SYSTEM UPGRADE CPO

Fund 340 - Adopted: 11-12-2020

Amended: 12-17-2020

Accounts for funding of renovation or replacement of existing Forsyth County Court facility. \$5 million in 2/3rds bonds issued in March 2017 for the purpose of providing funds, together with any other available funds, for acquiring, constructing, expanding, improving, renovating, and equipping courthouse buildings and facilities, including without limitation, the acquisition of related land and rights of way in Forsyth County. The Board of Commissioners has approved moving forward with a two-building option for the new court facilities which will be located adjacent to the Government Center.

	ORIGINAL	CURRENT	TOTALS	ACTIVITY	FUTURE
	BUDGET	BUDGET	AT 6-30-24	2024-25	ACTIVITY
Opening Balance	-	-	-	2,953,459	1,011,500
Revenues					
Transfer from the General Fund	188,455	2,905,823	2,892,023	-	-
Transfer from 2018 Pay-Go CPO	6,282,632	6,282,632	6,282,632	_	-
City of Winston-Salem	-	9,000,000	-	9,000,000	
Interest Earnings	-	-	153,406	-	-
Total	6,471,087	18,188,455	9,328,061	9,000,000	-
Total Resources	6,471,087	18,188,455	9,328,061	11,953,459	1,011,500
Expenditures					
Personal Services	13,800	-	-	_	-
Other Purchased Services	174,655	188,455	138,041	50,414	-
Capital Outlay - B/O	6,282,632	18,000,000	6,236,561	10,891,545	1,011,500
Total	6,471,087	18,188,455	6,374,602	10,941,959	1,011,500
Estimated Fund Balance	-	-	2,953,459	1,011,500	-

Fund 341 - Adopted: 12-17-2020 Amended: 1-21-2021, 1-6-2022 3-2-2023, 5-18-2023, 12-7-2023 12-21-2023, 5-2-2024, 5-16-2024

Funds made available per the County's fund balance policy of any funds above the required 14% would go towards capital purposes. The results of the Fiscal Year 2019-2020 year-end audit revealed \$18,123,285 in available funds for Pay-Go projects. The 2020 Pay-Go CPO included \$15,405,917 of these funds. The other \$2,717,368 were appropriated to the 2020 Radio System Upgrade CPO. Additional funds have been transferred in and out of the CPO as described below.

		_		ESTIMATE	
	ORIGINAL	CURRENT	TOTALS	ACTIVITY	FUTURE
	BUDGET	BUDGET	AT 6-30-24	<u>2024-25</u>	ACTIVITY
Opening Balance	-	-	-	6,236,483	5,688,840
Revenues					
Transfer from General Fund	15,405,917	22,834,068	22,834,068	_	_
Transfer from 2022 Pay-Go CPO	-	464,057	464,057		
Interest Earnings	_	51,333	173,573	_	-
Total	15,405,917	23,349,458	23,471,698	-	-
Total Resources	15,405,917	23,349,458	23,471,698	6,236,483	5,688,840
Expenditures					
Enterprise Resource Planning System	1,500,000	_	_	_	_
Tanglewood Clubhouse	1,965,223	-	_	_	-
EMS Defibrillator Replacement	642,775	642,775	642,775	-	-
PSC Upfit for Co-located 911/WSPD	1,100,000	1,573,208	1,559,388	13,820	-
Enhanced Funding for EMS Rolling Stock	630,000	-	-	-	-
Capital Projects Related to Merged/Co-located	000.000	2 740 000	2 240 577	F00 433	
Operations with WSFCS	900,000	3,719,000	3,218,577	500,423	-
Belews Lake Phase I	2,000,000	-	-	-	-
COVID-19 Response	2,000,000	-	-	-	-
Sustainable Energy	600,000	-	-	-	-
Economic Development Reserve	1,000,000	-	-	-	-
Public Health Facility Renovation	1,000,000	5,600,000	-	33,400	5,566,600
Debt Avoidance-Kaldeideum/Airport	2,067,919	-	-	-	-
Transfer to 2020 WSFCS 2/3rds Bonds Capital Maintenance CPO	-	500,000	500,000	-	-
Transfer to the General Fund	_	2,500,000	2,500,000	-	-
Transfer to 2019 Pay-Go CPO	_	3,567,017	3,567,017	-	-
Transfer to 2020 Motor Vehicle and Mobile Equipment Replacement CPO	-	630,000	630,000	-	-
Transfer to Belews Lake CPO	-	2,000,000	2,000,000		
Transfer to 2021 Pay-Go CPO	-	2,617,458	2,617,458	_	_
Total	15,405,917	23,349,458	17,235,215	547,643	5,566,600
Estimated Fund Balance	-	-	6,236,483	5,688,840	122,240

Fund 342 - Adopted: 1-6-2022 Amended 6-23-2022, 12-1-2022 1-5-2023

Funds made available per the County's fund balance policy of any funds above the required 14% would go towards capital purposes. The results of the Fiscal Year 2020-2021 year-end audit revealed \$14,876,585 in available funds for Pay-Go projects. After \$11,421,088 was appropriated to the 2016 Kaleideum CPO, other CPOs were amended to consolidate projects and the 2021 Pay-Go CPO was adopted with \$5,048,432 for various projects.

				ESTIMATE				
	ORIGINAL	CURRENT	TOTALS	ACTIVITY	FUTURE			
	BUDGET	BUDGET	AT 6-30-24	2024-25	<u>ACTIVITY</u>			
Opening Balance	-	-	6,211,535	3,577,993	3,500,000			
Revenues								
Guilford County	-	550,000	-	-	-			
Interest Earnings	-	34,643	109,511	-	-			
Transfer from General Fund	1,836,497	1,936,497	1,936,497	-	-			
Transfer from 2018 First and Chestnut Parking CPO	594,477	697,425	697,425	-	-			
Transfer from 2011 Library Bond CPO	-	212,037	212,037	-	-			
Transfer from 2016 2/3rds Bonds CPO	-	58,950	50,027	-	-			
Transfer from 2018 Pay-Go CPO	-	104,525	104,525	-	-			
Transfer from 2020 Pay-Go CPO	2,617,458	2,617,458	2,617,458	-	-			
Total	5,048,432	6,211,535	5,727,480	-	-			
Total Resources	5,048,432	6,211,535	6,211,535	3,577,993	3,500,000			
Expenditures								
NC Cooperative Extension Move	2,400,000	2,400,000	-	-	2,400,000			
Pickleball	200,000	341,106	333,148	7,958	-			
Master Address Repository	250,000	250,000	213,300	36,700	-			
Inflation Contingency	2,000,000	-	-	-	-			
Parks and Recreation	-	1,100,000	-	-	1,100,000			
Human Services	-	33,335	-	33,335	-			
Transfer to 2019 Pay-Go CPO	-	269,344	269,344					
Transfer to 2022 Belews Lake CPO	-	1,817,750	1,817,750	-	-			
Budget Reserve	198,432	-	-	-	-			
Total	5,048,432	6,211,535	2,633,542	77,993	3,500,000			
Estimated Fund Balance	-	-	3,577,993	3,500,000	-			

2022 BELEWS LAKE PARK CPO

Fund 343 - Adopted: 3-3-2022 Amended 11-10-2022, 12-1-2022 5/2/2024

Accounts for funds to assist with the development of a new park located on Belews Lake. The County purchased land from Duke Energy Carolinas, LLC for \$640,000, funded by a North Carolina Land and Water Fund grant, that is not reflected in this CPO.

				ESTIMATE	
	ORIGINAL	CURRENT	TOTALS	ACTIVITY	FUTURE
	BUDGET	BUDGET	AT 6-30-24	2024-25	ACTIVITY
Opening Balance	-	-	-	4,221,237	3,224,156
Revenues					
NC State Capital and Infrastructure Fund	3,000,000	3,000,000	3,000,000	-	-
NC PARTF Grant	500,000	500,000	500,000	-	_
Other State Reimbursements	-	100,000	100,000	-	-
Interest Earnings	-	-	185,679	-	-
Transfer from 2020 2/3rds Bonds Capital Maintenance CPO	200,000	200,000	200,000	-	-
Transfer from 2020 Pay-Go CPO	2,000,000	2,000,000	2,000,000	-	-
Transfer from 2021 Pay-Go CPO	-	1,817,750	1,817,750	-	-
Transfer from General Fund	-	2,500,000	2,500,000		
Total	5,700,000	10,117,750	10,303,429	-	-
Total Resources	5,700,000	10,117,750	10,303,429	4,221,237	3,224,156
Expenditures Capital Outlay - B/O	5,700,000	10,117,750	6,082,192	997,081	3,038,477
Total	5,700,000	10,117,750	6,082,192	997,081	- 3,038,477
Estimated Fund Balance	-		4,221,237	3,224,156	185,679

Adopted: 12-1-2022

Amended 2-16-2023, 3-2-2023, 3-16-2023

12-7-2023, 5-2-2024, 6-27-2024

Funds made available per the County's fund balance policy of any funds above the required 14% would go towards capital purposes. The 2022 Pay-Go CPO includes \$20,016,620 that were available as of June 30, 2022 plus \$5,630,990 transferred from the General Fund on December 7, 2023 to appropriate additional funding for various projects.

				ESTIMATE	
	ORIGINAL	CURRENT	TOTALS	ACTIVITY	FUTURE
	BUDGET	BUDGET	AT 6-30-24	2024-25	ACTIVITY
Opening Balance	-	-	-	6,543,068	3,253,058
Revenues					
Transfer from the General Fund	20,016,620	25,811,610	20,016,620	5,794,990	_
Total	20,016,620	25,811,610	20,016,620	5,794,990	-
Total Resources	20,016,620	25,811,610	20,016,620	12,338,058	3,253,058
Expenditures					
Tanglewood Parks WiFi Improvements	175,000	175,000	_	_	_
Electrification of Fleet	485,320	485,320	-	300,000	185,320
Security Cameras at Recycling Centers	6,300	-	-	-	-
Photovoltaic Solar Projects	100,000	264,000	-	50,000	214,000
Tree Risk Mitigation at Parks	100,000	100,000	-	100,000	-
Multi-Purpose Agricultural Center - Additional F	5,000,000	-	-	-	-
LEDC Capital Maintenance	2,500,000	2,500,000	-	2,000,000	500,000
Highland Avenue Beautification	2,500,000	2,500,000	-	2,000,000	500,000
Economic Development Reserve	3,000,000	-	-	-	_
Economic Development Projects	3,500,000	1,590,000	-	-	1,590,000
Access Switch Replacement	1,900,000	1,900,000	-	1,900,000	-
Inflation Contingency	500,000	23,738	-	-	198,738
Ambulance	250,000	-	-	-	-
Smith Reynolds Airport ED Projects	-	-	-	-	-
FTCC LEAP ED Project	-	470,000	110,000	360,000	-
Urgent Repair Program	-	190,000	-	175,000	15,000
Employment Center Identification and		250,000		200.000	E0 000
Strategy	-	250,000	-	200,000	50,000
LEDC Lock Upgrade	-	2,000,000	-	2,000,000	-
Transfer to General Fund	-	3,363,552	3,363,552	-	-
Transfer to 2016 Parks Facilities CPO	-	5,000,000	5,000,000	-	-
Transfer to 2018 Airport CPO	-	4,000,000	4,000,000	-	-
Transfer to 2019 Pay-Go CPO	-	285,943	285,943	-	-
Transfer to 2020 Pay-Go CPO	-	464,057	464,057	-	-
Transfer to Motor Vehicles CPO	-	250,000	250,000	-	-
Total	20,016,620	25,811,610	13,473,552	9,085,000	3,253,058
Estimated Fund Balance	-	-	6,543,068	3,253,058	-

Adopted: 5-2-2024

Funds made available per the County's fund balance policy of any funds above the required 14% would go towards capital purposes. The 2023 Pay-Go CPO includes \$9,655,000 that were available as of June 30, 2023.

				ESTIMATE	
	ORIGINAL	CURRENT	TOTALS	ACTIVITY	FUTURE
	BUDGET	BUDGET	AT 6-30-24	2024-25	<u>ACTIVITY</u>
Opening Balance	-	-	-	9,655,000	4,740,000
Revenues					
Transfer from the General Fund	9,655,000	9,655,000	9,655,000	-	-
Total	9,655,000	9,655,000	9,655,000	-	-
Total Resources	9,655,000	9,655,000	9,655,000	9,655,000	4,740,000
Expenditures					
Radio Consoles - FCSO Dispatch	200,000	200,000	-	200,000	-
FOCUS Replacement - DSS	540,000	540,000	-	300,000	240,000
Monarch Building Improvements	3,800,000	3,800,000	-	2,000,000	1,800,000
Library Branch Upfits	2,500,000	2,500,000	-	500,000	2,000,000
Campground Expansion	750,000	750,000	-	250,000	500,000
Festival of Lights Display Enhancements	250,000	250,000	-	125,000	125,000
Tanglewood Park Yadkin River Overlook	175,000	175,000	-	100,000	75,000
LEDC Security	1,070,000	1,070,000	-	1,070,000	-
Government Center Security Upgrades	150,000	150,000	-	150,000	-
Animal Shelter Improvements	100,000	100,000	-	100,000	-
Parking Deck Cameras	120,000	120,000	-	120,000	-
Total	9,655,000	9,655,000	-	4,915,000	4,740,000
Estimated Fund Balance	-	-	9,655,000	4,740,000	-

2025–2030 Major Capital Improvements Program - Future Projects Forsyth County, North Carolina

Introduction

The Forsyth County Major Capital Improvements Program (CIP) represents a multiyear forecast of the County's capital needs. The CIP not only identifies capital projects but also the financing required for the projects and their impact on the operating budget. The County prepares a five-year CIP to function as a planning tool for capital improvements. The schedule of projects beyond the first year is subject to adjustments upon annual review by County staff and the Board of Commissioners. Future forecasts in the CIP serve the County by helping plan for capital repairs, replacements, and acquisitions which aids in financial planning to ensure the County's fiscal health and credit. Capital projects differ from annual operating expenses because they involve large dollar amounts, often require special financing, typically occur at irregular intervals, and involve the development of assets expected to last more than five years.

The County's CIP serves as a guide for the maintenance and acquisition of capital assets. It is an important management tool as it evaluates the effects of large capital costs on the County's operating budget and financial standing in terms of debt burden and capacity. The CIP is the result of an ongoing process by County officials to assess the need for major capital expenditures, to determine the feasibility of funding these projects and to establish an orderly plan for financing and implementing these projects to remain in compliance with Commissioner established financial policies. The entire CIP is not an adopted budget. Only the first year of the CIP (FY2024-2025) will become a part of the County's annual budget document if approved. Additionally, the CIP is not a static planning tool as it is evaluated annually and adjusted according to the County's goals and financial considerations.

Policies and Financial Strategies

The CIP helps the County manage capital expenditures to meet the following goals:

- 1. Eliminate hazards and risks to public health and safety
- 2. Promote economic development
- 3. Improve service effectiveness and efficiency
- 4. Maintain financial stability.

To achieve these goals, the following policies and financial strategies guide County staff in CIP development:

- A capital project is a physical asset with an initial cost greater than \$100,000 and a projected useful life greater than five-years or a non-recurring operating expenditure greater than \$50,000 directly related to service delivery. Capital assets may include infrastructure, buildings, vehicles, or information technology equipment and software. Planning and design costs associated with the request should be included in the projected costs when applicable.
- 2. Similar projects costing less than \$100,000 should not be lumped together to form a single project greater than \$100,000. Such smaller projects should be requested and/or included in the upcoming budget.
- 3. The term of any County debt issue should not exceed the useful life of the asset for which the debt is issued.
- 4. The capital program recognizes the borrowing limitation of the County to maintain fiscal stability including a AAA rating from rating agencies.
- 5. Requesting departments will search for all possible outside funding sources for CIP projects to offset County debt, including grants, private-partnerships, and intergovernmental agreements.
- 6. A financial analysis will accompany the CIP to illustrate the County's capacity to repay debt and identify the impact on financial indicators.
- 7. The County will attempt to use pay-as-you-go financing for assets with costs less than \$150,000.

Financing Options

The following is a list of financing options available to the County for consideration when funding the Forsyth County CIP. Included are the assumptions used in deciding on which funding option to use for a project.

- Long-term Financing includes General Obligation Bonds, 2/3rds Bonds, Limited Obligation Bonds (LOBS)
 - o General Obligation Bonds used for projects when voter approval is sought.

2025–2030 Major Capital Improvements Program - Future Projects Forsyth County, North Carolina

- This type of financing is generally used to fund projects for the public school system or community college;
- G.O. bonds require voter approval because the debt is secured by the taxing power of the County;
 and
- Typically have the lowest interest rates and twenty-year terms.
- 2/3rds Bonds a type of general obligation bond
 - Does not require voter approval; but
 - Can only be used when debt is reduced (principal only) from one year to the next.
- Limited Obligation Bonds (LOBS) used for essential projects where the project itself secures the financing.
 - A type of Installment Purchase Agreement;
 - Can either be short-term or long-term; and
 - Presents the best option for most of the County's current capital needs.
- **Short-term Financing** includes Lease Purchase or Short-term direct borrowing. Forsyth County has traditionally limited total short-term financing in a given year to less than \$1.5 million. Typically this type of financing is:
 - o For terms of five (5) years or less; and
 - Used for capital items which typically exceed \$100,000 and have a relatively short useful life.
- Pay-Go Financing the use of current income or fund balance (savings).
 - Assigned capital funds represent money set aside each fiscal year for capital projects;
 - General Statute 159-18 allows counties to establish capital project funds for any capital purpose.
 However, once a capital project fund (Board adopted Pay-Go Plan) is established, funding is allowed according to the Pay-Go Plan;
 - Historically used for capital items which cost less than \$100,000. However, Forsyth County has used payas-you-go to fund up-fits to the Public Safety Center (\$2 million), additional funding for library projects (\$1.6 million), voting equipment (\$1.6 million), and most recently, the Kaleideum project (\$11.8 million);
 - Forsyth County's fund balance policy commits any excess of fund balance over 14% of the County's expenditures for capital projects; and
 - There is no debt associated with this funding.
- Sale or Exchange of Assets use the sale of assets towards replacing that asset, or other needs, if deemed appropriate.
- Other Participating Governments use where other governments have provided restricted funds to help fund any project.
- **Donations/Gifts** normally any donor or grantor specifies the uses for the donation.
- Certificates of Participation a type of installment purchase agreement
 - Typically have higher interest rates than GO bonds;
 - Debt is secured funds resulting from the project being financed and not the "full faith and credit" of the government; and
 - o Typically financed for ten- to twenty-year terms.

The Proposed Plan

The Plan contained herein is not an approved Plan. Final approval of any plan or project is subject to subsequent action by the Board of Commissioners. Some of the projects contemplated in this plan require long-term financing. On April 27, 2015, the Board of Commissioners amended its formal debt policy for the County to limit annual debt service to a raw 18% of the annual appropriations as shown in the budget ordinance. This simpler computation quickly allows the casual observer to see when debt capacity is getting near.

2025–2030 Major Capital Improvements Program - Future Projects Forsyth County, North Carolina

The Capital Improvement Plan as shown in the following pages attempts to adhere to this policy; however, a caveat to the debt policy is that the percentage is a function of numerator over denominator, therefore if the annually adopted budgets do not grow at least by the amounts shown in the Future Budget Projections, so that the denominator increases, there will be decisions to make on which projects are funded first.

The CIP is reviewed by the Commissioners periodically at briefing sessions, winter workshops, and the adoption of the annual budget.

The CIP consists of a *Summary of All Projects Considered* that provides a summary of the capital improvement plan in table form. It outlines all of the projects requested by departments. The summary presents the estimated capital costs for each project by department, whether the project is in the proposed plan period, and whether or not a debt leveling plan would be recommended. Also included is a *Proposed Project by Year* that looks at the proposed projects in terms of the year in which the project is to begin and shows projected cost for the year.

For the Capital Improvement Planning period for FY25 – FY30, the requested projects include total costs based on referenda with the amount included in the proposed plan period listing the amount of funding still to be either issued or realized through sale of property or operational savings. The total cost of the requested projects is \$653,157,396. There have been very preliminary discussions about a possible referendum for Winston-Salem/Forsyth County Schools, but the total amount that would be requested is still under discussion.

Key points of the Capital Plan include:

Source of Funding for Included Projects

Limited Obligation Bonds	17,000,000
2/3rds Bonds	54,810,000
Grant	69,858,935
Pay-Go	20,274,936
Miscellaneous	8,853,599
Total	<u>\$375,858,493</u>

The Capital Improvement Plan is not a stagnant document and changes and updates are constantly being made as priorities change and opportunities arise.

The following page provides an outline of identified needs for the planning period FY25 – FY30. All projects require final approval by the Board of Commissioners before moving forward.

$2025-2030\ Major\ Capital\ Improvements\ Program$ - Future Projects Forsyth County, North Carolina

Summary of All Projects Considered			
All Projects Considered	Total Project(s) Requested	Proposed in Plan	Debt Leveling Proposed
Winston-Salem/Forsyth County Schools - Capital Maintenance Plan (2/3rds Bonds) - funds ongoing life cycle replacements and repairs. Assumes \$8.5m issued in FY25, and FY27, and FY29.	35,910,000	35,910,000	
Forsyth Technical Community College - Capital Maintenance Plan (2/3rds Bonds) - funds ongoing life cycle replacements and repairs. Assumes \$2.3 million issued in FY25, and FY27, and FY29.	6,900,000	6,900,000	
County General Capital Maintenance - \$2 million in FY25, and FY27, and FY29.	31,494,584	6,000,000	
Park System Capital Maintenance - \$2 million in FY25, and FY27, and FY29.	9,936,971	6,000,000	
Tanglewood Business Park – Develop business park off Idols Road in Clemmons. Funded with a combination of Pay-Go dollars, grants, and loans through the City/County Utilities Commission and the Clean Water Revolving Loan Fund.	15,250,000	3,605,285	
Smith Reynolds Airport – The County assumed responsibility for governance and operation of Smith Reynolds Airport. Capital projects include improvements to runways, taxiways, hangars, and the terminal area. Funding is primarily grants from the FAA and NC DOT with some matching funds from local dollars. Also included in this plan is \$17 million of Limited Obligation bonds for a complete update of the main Terminal and other facilities at the airport as well as \$23 million from the State Capital Infrastructure Fund.	93,502,591	82,218,935	
Behavioral Health Campus Improvements – The County has identified funding through ARPA and Pay-Go to make various improvements to facilities.	9,277,500	9,277,500	
Belews Lake – The County is opening a new park at Belews Lake, funded in part by grants as well as Pay-Go dollars.	10,032,750	10,032,750	
Other Cultural Improvements – Includes improvements at Parks and Library branches, funded with Pay-Go dollars.	3,675,000	3,675,000	
Other Facility Improvements – Includes Sustainability Efforts.	3,775,000	3,775,000	
Grand Total	<u>653,157,396</u>	375,858,493	

A Brief History of Forsyth County

Forsyth County began as a Moravian settlement in 1753 when Bishop August Gottlieb Spangenberg acquired a hundred-thousand acre tract of land from Lord Granville, one of the lord proprietors of North Carolina. The Moravians called their land Wachovia after the Austrian estate of Count Nicholas Lewis von Zinzendorf, an early protector of the Moravian Church.

After the two settlements of Bethabara and Bethania were established, the Town of Salem was established in 1766 as the central town in Wachovia. Salem grew rapidly both as a religious center and as a center for crafts and trades.

In 1849, the North Carolina Legislature created the new county of Forsyth out of part of Stokes County. In 1851, the town of Winston was named as the County seat. The courthouse square was laid one mile north of Salem Square with plans for the streets of the two towns to run together.

Forsyth County was named in honor of Colonel Benjamin Forsyth, a respected landowner in Stokes County. Colonel Forsyth distinguished himself in heavy fighting during the war of 1812 at Odelltown, Canada, where he was mortally wounded.

COUNTY OWNED/LEASED FACILITIES

Downtown

Chestnut Street Parking Lot

Hall of Justice (Courts)

Law Enforcement Detention Center

Central Library (5th St.)

Forsyth County Government Center

Edward Hall

Forsyth County Public Safety Center, Church St.

East

Carver School Road Branch Library

Lansing Drive Facility

Kernersville Branch Library - 248 Harmon Lane

Kernersville Lake Park (Valley School Road-owned by Kernersville; land leased to County at no cost;

County paid all development costs)

Walkertown Branch Library

Walkertown Community Park

Triad Park

Crouse Road (Part of Triad Park)

Highland Avenue, Russell Avenue, MLK Drive Area

Malloy/Jordan East Winston Heritage Center Branch Library

Emergency Medical Services Building (5th Street)

Behavioral Health Plaza Buildings (owned by the County)

Public Health Building

Walter Marshall Social Services Building - Highland

Dental Clinic, 501 N. Cleveland Ave. (Lease)

Highland Avenue Behavioral Crisis Center

Liberty Street/Fairchild Drive - Aviation Drive

Fire Services

Public Safety Storage (old Fleet Maintenance Building)

Richard V. Linville General Services Complex

(houses Grounds, Maintenance, Automotive Services, and Custodial Services)

N.C. Cooperative Extension Service

Smith-Reynolds Airport (Owned by the County, operated by Airport Commission)

Bowen Boulevard Property

COUNTY OWNED/LEASED FACILITIES

Northern Forsyth County

Belews Lake Park

Horizons Park (Memorial Industrial School Road Between NC 8 and Red Bank Road)

Rural Hall Branch Library (University Parkway, Rural Hall)

Kaleideum North (Owned by the County, leased to Nature Science Center, Inc., Hanes Mill Road)

Springwood Care Home (Formerly Knollwood Hall - owned by the County, leased to Liberty Health Systems)

Sturmer Park

Forsyth County Youth Services Center (Sturmer Drive off Shattalon Drive @ University Parkway)

Willie "M" Home (Sturmer Park Circle)

Animal Shelter (Sturmer Park Circle)

Southeast

ARCA - Union Cross Road

Union Cross Park (Union Cross Road, just off New US 311)

EMS Satellite Station (Former Triangle Volunteer Fire Department Kernersville Rd.)

Southside

Southside Branch Library (Buchanan St. near Brewer Road - close to Parkland High School)

West

C.G. Hill Park (Balsom Road near Transou Road)

Clemmons Branch Library (US 158 adjacent to old Clemmons School Building)

Tanglewood Park

Joanie Moser Park

Lewisville Branch Library

Old 421 River Park (Yadkin Road @ Yadkin River)

Old Richmond Courthouse Site (Undeveloped - Payne Road off Donnaha Road)

Reynolda Manor Branch Library (Fairlawn Drive opposite Reynolda Manor Shopping Center)

"Old" Reynolda Manor Branch Library/Adult Outreach

Williams Road Park Site

EMS Satellite Station, Clemmons (Amp Drive)

Idols Road - Tanglewood Business Park

Doral Drive - Multi-Use Agricultural Park Complex

Demographic Statistics - Forsyth County, North Carolina

Calendar <u>Year</u>	(1) <u>Population</u>	(2) Per Capita Personal <u>Income</u>	(3) <u>Median Age</u>	(4) Public School ** Enrollment	(5) Unemployment Rate
2010	351,499	39,054	37.2	51,526	10.1%
2011	354,036	39,200	37.2	51,731	9.8%
2012	357,602	40,626	37.3	52,218	8.9%
2013	360,086	39,914	37.5	53,107	7.3%
2014	363,496	42,682	37.6	53,693	5.8%
2015	365,861	44,365	37.7	53,908	5.4%
2016	369,144	44,672	38.0	54,162	4.9%
2017	376,320	46,283	38.0	54,094	4.4%
2018	379,099	48,369	38.2	53,438	3.9%
2019	379,693	48,885	38.4	53,277	3.7%
2020	383,274	51,667	38.4	49,728	7.3%
2021	387,703	56,273	38.6	50,937	5.0%
2022	390,541	57,781	38.8	51,315	3.7%

Sources:

⁽¹⁾ Office of State Budget and Management. Subject to annual updates. 2019 is a projection.

⁽²⁾ U.S. Department of Commerce: Bureau of Economic Analysis. Subject to annual updates.

⁽³⁾ U.S. Census Bureau. Subject to annual updates.

⁽⁴⁾ NC Department of Public Instruction

⁽⁵⁾ North Carolina Department of Commerce

^{**}Public School enrollment for school year, not calendar.

PRINCIPAL TAXPAYERS - FORSYTH COUNTY, NORTH CAROLINA

Fiscal Year Ended June 30, 2023

<u>Taxpayer</u>	Type of Business	2022 Assessed <u>Valuation</u>	% of Total Assessed <u>Valuation</u>
R. J. Reynolds Industries, Inc.	Tobacco, Foods, Petroleum and Transportation	\$1,099,816,499	2.48%
Duke Energy Corporation	Electric Utility	669,826,710	1.51%
Wells Fargo Bank NA	Banking	364,852,822	0.82%
Caterpillar, Inc.	Manufacturer	227,079,276	0.51%
Lowes Data Center	Retail	205,618,684	0.46%
Wexford Science & Technology	Real Estate Development	178,173,401	0.40%
Firstkey Homes	Real Estate Management	177,260,316	0.40%
Novant Health, Inc.	Medical	151,585,605	0.34%
JG Winston-Salem	Real Estate Management	147,578,101	0.33%
American Homes 4 Rent	Real Estate Management	145,597,313	0.33%
		<u>\$3,367,388,727</u>	<u>7.58%</u>

PRINCIPAL EMPLOYERS - FORSYTH COUNTY, NORTH CAROLINA

Fiscal Year Ended 2023 June 30, 2023

<u>Employer</u>	*Number of <u>Employees</u>	% of Total County Employment
Atrium Health Wake Forest Baptist	18,570	10.2%
Novant Health	11,010	6.1%
Winston-Salem/Forsyth County School System	5,500	3.0%
Truist Bank	4,000	2.2%
Wells Fargo Bank	3,500	1.9%
Reynolds American	2,500	1.4%
Hanesbrand, Inc	2,400	1.3%
City of Winston-Salem	2,287	1.3%
Wake Forest University	2,270	1.3%
Forsyth County	2,062	1.1%
Total	<u>54,099</u>	<u>29.8%</u>

Sources: # of employees provided by the Greater Winston-Salem Chamber of Commerce, as reported by individual companies and institutions. County civilian labor force information used to calculate % of total employment provided by the North Carolina Department of Commerce.

RATIOS OF OUTSTANDING DEBT BY TYPE

<u>Fiscal Year</u>	General Obligation <u>Bonds</u>	Bonded Debt as A % of Actual Taxable Value Of Property	Total Bonded <u>Debt Per Capita</u>
2014	467,559,237	1.42%	1,296.45
2015	492,044,964	1.53%	1,351.00
2016	452,707,749	1.38%	1,234.46
2017	543,957,057	1.62%	1,467.34
2018	503,677,229	1.41%	1,344.25
2019	595,792,576	1.63%	1,575.76
2020	550,875,637	1.47%	1,447.15
2021	649,080,268	1.69%	1,693.51
2022	597,184,121	1.39%	1,549.16
2023	679,952,455	1.54%	1,741.05

DIRECT & OVERLAPPING GOVERNMENTAL ACTIVITIES DEBT

As of June 30, 2023

	% Applicable	Debt	Estimated Share Of Direct and
	to Forsyth County ^a	Outstanding	Overlapping Debt
Debt repaid with property taxes			
City of Winston-Salem	100.00%	267,745,827	267,745,827
Town of Kernersville	89.20%	40,196,379	35,847,131
Town of Lewisville	100.00%	1,600,000	1,600,000
Town of King	9.70%	1,768,208	171,516
City of High Point	0.70%	122,637,071	858,459
Village of Clemmons	100.00%	47,491	47,491
Other Debt			
City of Winston-Salem	100.00%	161,820,437	161,820,437
City of High Point	0.70%	169,753,000	1,188,271
Subtotal, overlapping Debt			469,279,133
County Direct Debt			823,326,743

Total Direct & Overlapping Debt

\$1,292,605,876

Sources: Assessed value data used to estimate applicable percentages provided by the Forsyth County Tax Office.

Debt outstanding data provided by each governmental unit.

Notes: Overlapping governments are those that coincide, at least in part, with the geographic boundaries of the County. This schedule estimates the portion of the outstanding debt of those overlapping governments that is borne by the residents and businesses of Forsyth County. This process recognizes that, when considering the County's ability to issue and repay long-term debt, the entire debt burden borne by the residents and businesses should be taken into account. However, this does not imply that every taxpayer is a resident - and therefore responsible for repaying the debt - of each overlapping government.

^a For debt repaid with property taxes, the percentage of overlapping debt applicable is estimated using taxable assessed property values. Applicable percentages were estimated by determining the portion of another governmental unit's taxable assessed value which is within the County's boundaries and dividing it by each unit's total taxable assessed value. This approach was also used for the City of Winston-Salem's Other Debt.

PROPERTY ASSESSED VALUES - ALL OVERLAPPING TAXING ENTITIES

Assessed Value (dollars in thousands)

Fiscal Year				(Reval)		
	<u>2025</u>	<u>2024</u>	<u>2023</u>	<u>2022</u>	<u>2021</u>	<u>2020</u>
Forsyth County	46,076,181	45,267,784	44,296,395	42,704,295	37,789,598	37,269,501
City of Winston-Salem	27,889,335	27,537,816	27,032,607	26,135,483	23,103,469	22,856,096
City of King	80,891	75,161	74,908	74,035	67,448	65,925
Town of Bethania	44,012	44,154	44,092	42,489	35,666	34,741
Town of Kernersville	3,907,789	3,747,993	3,612,030	3,411,569	2,977,911	2,932,110
Town of Rural Hall	523,023	514,905	503,907	484,047	423,905	413,931
High Point	131,626	109,152	86,484	69,804	67,931	70,945
Town of Walkertown	668,660	659,517	648,257	623,567	533,010	499,899
Village of Clemmons	2,780,965	2,737,972	2,707,241	2,600,897	2,338,899	2,299,032
Town of Lewisville	1,774,330	1,727,608	1,686,533	1,618,916	1,420,643	1,403,317
Village of Tobaccoville	265,484	261,840	258,618	254,168	214,317	206,311
Fire Tax Districts:						
Beeson Cross Roads	419,119	410,751	399,994	382,179	328,245	317,530
Beeson Cross Rds SD	45,312	52,312	42,644	40,865	35,199	34,239
Belews Creek	481,179	460,341	443,844	422,867	371,641	363,353
City View	49,496	48,235	47,123	40,096	43,454	39,947
Clemmons	3,420,069	3,344,953	3,295,556	3,154,295	2,807,959	2,752,660
Forest Hill	11,551	11,525	11,496	11,684	11,049	12,263
Griffith	289,941	286,278	278,564	273,203	231,732	223,265
Gumtree	90,604	90,076	88,689	86,773	71,613	70,972
Horneytown	261,695	286,278	254,866	253,274	215,926	216,042
King of Forsyth County	794,737	790,681	754,472	717,341	780,835	738,263
Lewisville	2,345,112	2,270,004	2,207,735	2,132,274	1,904,072	1,864,755
Mineral Springs	228,775	223,529	220,563	215,449	188,020	185,379
Mineral Springs Svc. Dist.	9,448	9,122	8,646	8,302	7,358	7,070
Mount Tabor	115,747	114,249	112,915	109,795	105,413	104,899
Old Richmond	576,508	567,493	558,986	547,938	472,964	469,915
Piney Grove	765,318	740,600	734,475	714,144	621,505	610,141
Salem Chapel	107,877	105,315	103,780	101,600	92,449	92,469
South Fork	9,119	8,606	9,895	9,355	9,865	9,835
Suburban [†]	571,387	554,958	541,514	530,940	467,773	433,312
Talley's Crossing	249,468	242,669	239,902	232,014	201,489	201,085
Triangle	152,257	150,221	149,210	145,958	126,252	118,836
Union Cross	344,505	337,236	330,668	323,447	285,148	281,389
Vienna	1,032,952	994,153	959,897	910,036	784,930	772,542
Walkertown	482,884	471,083	464,182	452,829	392,615	389,545
West Bend	77,129	75,480	76,877	76,079	65,259	64,911
Countywide	13,405,603	13,082,052	12,745,572	11,858,005	10,617,702	10,092,598

[†]Formerly Rural Hall

ASSESSED VALUE OF ALL TAXABLE PROPERTY

FY Ended June 30,	(1) Tax Year Ended Dec. 31,	Real <u>Property</u>	Personal Property	Registered Vehicles	Public <u>Services</u>	(2) Total Direct Tax Rate	Total
2008	2007	24,382,286,380	3,109,875,910	2,543,653,630	608,722,150	0.6660	30,644,538,070
2009	2008	25,059,661,800	3,273,855,900	2,437,710,820	612,718,250	0.6960	31,383,946,770
2010	2009	27,808,315,600	3,160,949,200	2,258,490,180	628,610,220	0.6960	33,856,365,200
2011	2010	27,971,609,000	3,036,245,900	2,224,587,900	606,245,900	0.6740	33,838,688,700
2012	2011	28,019,913,529	2,928,773,237	2,361,443,265	598,732,969	0.6740	33,908,863,000
2013	2012	28,311,900,597	3,077,593,236	2,359,763,765	613,418,118	0.6740	34,362,675,716
2014	2013	25,962,868,887	3,060,564,808	3,379,328,693	587,034,662	0.7168	32,989,797,050
2015	2014	26,041,986,825	2,809,383,967	2,736,319,899	611,422,481	0.7168	32,199,113,172
2016	2015	26,239,522,214	3,040,006,463	2,885,713,744	660,896,757	0.7310	32,826,139,178
2017	2016	26,875,173,026	3,012,441,003	3,024,187,570	675,048,940	0.7310	33,586,850,539
2018	2017	28,493,555,596	3,409,057,936	3,142,046,637	695,663,473	0.7235	35,740,323,642
2019	2018	28,896,922,657	3,691,746,250	3,338,057,975	721,340,710	0.7235	36,648,067,592
2020	2019	29,439,875,290	3,757,915,292	3,406,069,908	754,389,347	0.7535	37,355,249,837
2021	2020	29,924,209,616	3,874,685,012	3,831,282,353	779,851,424	0.7435	38,410,028,405
2022	2021	34,468,614,147	3,902,969,828	3,853,932,295	838,198,571	0.6778	43,063,714,841
2023	2022	34,957,174,220	4,259,012,990	4,084,345,665	960,264,159	0.6778	44,260,797,034
*2024	2023	35,802,041,592	4,562,100,049	4,129,850,817	1,003,686,237	0.6778	45,497,678,695
**2025	2024	36,316,027,079	4,416,310,682	4,310,046,003	1,033,796,824	0.6823	46,076,180

Note:

- (1) Tax year for registered vehicles is the same as FY.
- (2) Tax rates per \$100 valuation. Direct rate shown does not include fire tax district rates.

^{*}TR1

^{**}Estimate as of 5/1/24

PROPERTY TAX RATES - ALL OVERLAPPING TAXING ENTITIES

Tax Rates per \$100

<u>June 30,</u>	<u>2025</u>	<u>2024</u>	<u>2023</u>	<u>2022</u>	<u>2021</u>	<u>2020</u>	<u>2019</u>	<u>2018</u>	<u>2017</u>	<u>2016</u>
Forsyth County	.6778	.6778	.6778	.6778	.7435	.7535	.7235	.7235	.7310	.7310
City of Winston-Salem	.7250	.6610	.6360	.6124	.6374	.6374	.5974	.5974	.5850	.5650
Town of Bethania	.3000	.3000	.3000	.3000	.3000	.3000	.3000	.3000	.3000	.3000
City of High Point	.6475	.6175	.6175	.6475	.6475	.6475	.6475	.6475	.6475	.6500
Town of Kernersville	.5840	.5590	.5590	.5590	.5700	.5700	.5700	.5545	.5700	.5425
Town of Rural Hall	.3400	.3100	.3100	.3100	.3100	.3100	.3100	.3100	.3100	.3100
City of King	.4700	.4700	.4700	.4700	.4220	.4220	.4220	.4220	.4220	.4220
Town of Walkertown	.2000	.2000	.2000	.2000	.2000	.2000	.2000	.2000	.2000	.2000
Village of Clemmons	.1500	.1500	.1500	.1500	.1150	.1150	.1150	.1150	.1150	.1150
Town of Lewisville	.2170	.1770	.1770	.1770	.1770	.1770	.1770	.1770	.1770	.1770
Village of Tobaccoville	.0500	.0500	.0500	.0500	.0500	.0500	.0500	.0500	.0500	.0500
Fire Tax Districts:										
Beeson Cross Rds.	.0950	.0950	.0950	.0950	.0950	.0950	.0986	.0880	.0880	.0880
Beeson Cross Rds. Svc. Dist.	.0950	.0950	.0950	.0950	.9500	.9500	.0986	.0880	.0880	.0880
Belews Creek	.1100	.1100	.1100	.1100	.1100	.1100	.1136	.1100	.1100	.0750
City View	.1000	.1000	.1000	.1000	.1000	.1050	.1086	.1050	.1050	.0900
Clemmons	.0800	.0600	.0600	.0600	.0600	.0600	.0636	.0600	.0600	.0600
Forest Hill	.1200	.1200	.1150	.1150	.1150	.1150	.1086	.1050	.1050	.0900
Griffith	.1100	.0850	.0650	.0650	.0650	.0650	.0586	.0550	.0550	.0550
Gumtree	.1225	.1225	.1225	.1000	.1000	.1000	.1036	.1000	.1000	.1000
Horneytown	.1500	.1500	.1500	.1500	.1500	.1500	.1336	.1100	.1100	.1100
King (Forsyth County)	.0850	.0850	.0838	.0838	.0750	.0750	.0786	.0750	.0750	.0650
Lewisville	.0900	.0850	.0850	.0800	.0800	.0800	.0836	.0800	.0800	.0800
Mineral Springs	.1200	.1200	.1150	.1150	.1150	.1150	.1086	.1050	.1050	.0900
Mineral Springs Svc. Dist.	.1200	.1200	.1150	.1150	.1150	.1150	.1086	.1050	.1050	.0900
Mount Tabor	.0850	.0850	.0850	.0850	.0850	.0850	.0786	.0750	.0750	.7500
Old Richmond	.1150	.0950	.0950	.0950	.0950	.0950	.0986	.0950	.0950	.0950
Piney Grove	.1400	.1400	.1400	.1400	.1400	.1400	.1436	.1300	.1300	.1300
Rural Hall	.1050	.1050	.1050	.1050	.1100	.1050	.1086	.1050	.1050	.1000
Salem Chapel	.1400	.1400	.1400	.1109	.1200	.1200	.1236	.1200	.1200	.1200
South Fork	.0800	.0600	.0600	.0600	.0600	.0600	.0636	.0600	.0600	.0600
Talley's Crossing	.1000	.1000	.1000	.1000	.1000	.1050	.1086	.1050	.1050	.0900
Triangle	.0920	.0920	.0920	.0920	.0920	.0920	.0956	.0920	.0920	.0920
Union Cross	.1350	.1350	.1350	.1200	.1200	.1200	.1236	.1200	.1200	.1000
Vienna	.0850	.0850	.0850	.0850	.0850	.0850	.0786	.0750	.0750	.0750
Walkertown	.1000	.1000	.1000	.1000	.1000	.1000	.1036	.1000	.1000	.0950
West Bend	.0900	.0850	.0850	.0800	.0800	.0800	.0836	.0800	.0800	.0800
Countywide Fire	.0039	.0039	.0039	.0039	.0073	.0073	-	-	-	-

Tax Rate History - Forysth County, North Carolina

	County	County School		
<u>Year</u>	Tax Rate	<u>Tax Rate</u>	<u>Year</u>	County Tax Rate
1946-47	0.5000	0.0900	1986-87	0.5450
1947-48	0.5000	0.2000	1987-88	0.5991
1948-49	0.5000	0.2000	1988-89	0.5300
1949-50	0.6000	0.2000	1989-90	0.5990
1950-51	0.6000	0.2000	1990-91	0.6450
1951-52	0.7000	0.2000	1991-92	0.7000
1952-53	0.7000	0.2000	1992-93	0.7125
1953-54	0.7000	0.2000	1993-94	0.7225
1954-55	0.8500	0.2000	1994-95	0.7350
1955-56	0.8500	0.2000	1995-96	0.7264
1956-57	0.9500	0.2000	1996-97	0.7264
1957-58	1.1500	0.2000	1997-98	0.6515
1958-59	1.0500	0.2000	1998-99	0.6515
1959-60	1.0500	0.2000	1999-00	0.6625
1960-61	1.0500	0.2000	2000-01	0.6745
1961-62	1.0500	0.2000	2001-02	0.6400
1962-63	1.0500	0.3800	(1) 2002-03	0.6850
1963-64	1.4300		2003-04	0.6920
1964-65	1.4300		2004-05	0.7080
1965-66	1.4900	(2)	2005-06	0.6660
1966-67	1.4900		2006-07	0.6660
1967-68	1.4900		2007-08	0.6960
1968-69	1.4900		2008-09	0.6960
1969-70	1.4900		2009-10	0.6740
1970-71	1.4900		2010-11	0.6740
1971-72	1.4900		2011-12	0.6740
1972-73	1.4900		2012-13	0.6740
1973-74	1.4000		2013-14	0.7168
1974-75	0.8100	(3)	2014-15	0.7168
1975-76	0.8100		2015-16	0.7310
1976-77	0.8650		2016-17	0.7310
1977-78	0.6200		2017-18	0.7235
1978-79	0.8150		2018-19	0.7235
1979-80	0.8150		2019-20	0.7535
1980-81	0.7950		2020-21	0.7435
1981-82	0.7600		2021-22	0.6778
1982-83	0.7450		2022-23	0.6778
1983-84	0.7900		2023-24	0.6778
1984-85	0.5850		2024-25	0.6778
1985-86	0.5450			

- (1) School consolidation
- (2) Library System became County responsibility
- (3) Assessed valuation from 58% to 100%

PRIVILEGE LICENSES - FORSYTH COUNTY, NORTH CAROLINA

BEER & WINE

LICENSE YEAR MAY 1 - APRIL 30 NON TRANSFERABLE

BEER

OFF PREMISE \$5.00 ON PREMISE \$25.00

WINE

ON & OFF \$25.00

EMS - 16 Advanced EMTs with Equipment	Emergency Services	Expenditures	Revenues	Net County	
EMS - 23 heift Supervisors 1167,822 3 167,826 EMS - 32 her Hour Incentive for NREMT-P 867,960 386,7860 EMS - Training Chief 98,444 4 98,444 Fire Suppression - 5 Frieflighters and Equipment 483,261 439,261 430,000 Fire Suppression - Unit 209 and Air 9 Single Vehicle Replacement 4,999,606 4,599,606 15,529 Fire Prevention - Fire Training Office 197,411 4,599,606 4,743,586 Fire Prevention - Deputy Fire Marshal Subtotal 9,343,329 4,599,606 4,743,586 Sheriff's Office Subtotal 9,343,329 4,599,606 4,743,586 Sheriff's Office Subtotal 1,112,469 4,599,606 4,743,586 Sheriff's Office Subtotal 1,112,469 2,011,701 4,743,586 52,130 6 52,130 6 52,130 6 52,130 6 52,130 6 52,130 6 52,130 6 467,450 52,130 6 467,450 6 467,450 6 467,450 6 467		Experiantares	nevenues	Dollars	
EMS - SR Per Hour Incentive for NREMT-P 867, 860 - 867, 860 87, 860 - 867, 860 89, 8444 - 98, 444 - 98, 444 - 98, 444 - 98, 444 - 98, 444 - 483, 261 - 483, 261 - 483, 261 - 483, 261 - 800,000 - 800,000 - 180,000	EMS - 16 Advanced EMTs with Equipment	1,942,859	-	1,942,859	
EMS - Training Chief 98,444 1 483,261 Fire Suppression - Spriefighters and Equipment 483,261 483,261 Fire Suppression - Unit 209 and Air 9 Single Vehicle Replacement 800,000 4,599,606 4,599,606 Fire Prevention - Fire Training Officer 185,829 185,829 185,829 Fire Prevention - Deputy Fire Marshal Subtotal 9,343,1392 4,599,606 4,743,586 Sheriff's Office Expenditures Revenues 11,112,469 1,112,469 5,110 5,2130 Convert Crime Analyst from PT to FT 52,130 52,130 52,130 52,130 52,130 52,130 62,53,800 6,741,112,469 6,741,112,4	EMS - 2 Shift Supervisors		-		
Fire Suppression - 5 Firefighters and Equipment 483,261 483,261 483,261 760,000 800,000 200,000 760,000 200,000 760,000	·		-		
Fire Suppression - Unit 209 and Air 9 Single Vehicle Replacement Fire Suppression - Supplemental Staffing Expansion 4,599,6008 4,599,6006 7 Fire Prevention - Fier Training Officer 185,829 1.5 2.8 185,829 1.5 185,829 1.5 185,829 1.7 1.1 5 185,829 1.7 1.1 5 185,829 1.7 1.1 4.5 1.85,829 1.7 1.1 4.5 1.85,829 1.7 1.7 1.7 1.7 1.7 1.7 1.7 1.7 4.7 5.7 3.0 5.7 3.0 5.0 5.2 3.0 <td></td> <td></td> <td>-</td> <td>•</td>			-	•	
Fire Prevention - Fire Training Officer 4,599,606 4,599,606 1 8,5829 1 8,5829 1 18,5829 1 18,5829 1 18,5829 1 18,5829 1 18,5829 1 18,5829 1 18,5829 1 18,5829 1 197,411 2 197,411 1 197,411 1 197,415 1 197,415 1 197,415 4,599,606 4,783,586 4,783,586 Net County Doltars Net County Doltars 1 112,469 2 5,800 3 1,112,469 3 1,112,469 3 2,130 5 2,130 5 2,130 5 2,130 5 2,130 5 25,300 5 25,300 5 25,300 5 25,300 5 25,300 5 25,300 6 25,330 6 25,330 6 25,330 6 25,330 6 25,330 6 25,330 6 25,330 6 25,330 6 25,330 7 25,130 7			-		
Fire Prevention - Fire Training Office 185,829 1 185,829 Sheriff's Office Expenditures Revenues A74,174 JIIT - 11 FT Deputies 1,112,469 - Net County Dolars JIIT - 11 FT Deputies 1,112,469 - 5,23,300 Convert Crime Analyst from PT to FT 52,130 - 52,300 Detention - Retention Plan 25,3800 - 52,3800 Enhance Training 441,972 - 441,972 Court Security - 22 FT Deputies 2,091,170 - 441,972 Sworn Recruitment Strategy 467,450 3,51 42,095 Rural Hall Mini-Cop 175,910 133,815 42,095 Pepartment of Social Services Expenditure Net County Admin - Fiscal Analyst 91,604 41,222 50,382 Admin - Office Administrator 81,900 36,855 45,045 Family and Chifdren - 2FT Interns 45,180 15,81 29,362 Food and Nutrition Services - 15 FT Positions 1,047,351 38,623 2 83,623			-	800,000	
Price Prevention - Deputy Fire Marshal 197,411 7. 197,415			4,599,606	-	
Sheriff's Office Expenditures Revenues A-743,586 (Net County Dollars Properties) JIIT - 11 FT Deputies 1,112,469 - 1,112,469 Convert Crime Analyst from PT to FT 52,130 - 52,130 Detention - Retention Ptan 253,800 - 52,130 Enhance Training 441,972 - 441,972 Court Security - 22 FT Deputies 2,091,170 - 2,091,170 Sworn Recruitment Strategy 467,450 133,815 42,095 Rural Hall Mini-Cop 80 ft/st 4,594,901 133,815 42,096 Pepartment of Social Services Expenditures Revenues New County 10 lotts 10 lotts 10 lotts 4,544,901 133,815 44,610,86 446,745 446,745 467,450 10 lotts 10 lotts 446,745 467,450 10 lotts 446,745 467,450 10 lotts 446,745 467,450 10 lotts 446,108 446,108 446,108 446,108 446,108 446,108 446,108 446,108 446,108 446,104 44	-		-		
Sheriff's Office			-		
	Subtotal	9,343,192	4,599,606		
JIIT - 11 FT Deputies	Sheriff's Office	Expenditures	Revenues	-	
Convert Crime Analyst from PT to FT 52,130 - 52,130 Detention - Retention Plan 253,800 - 253,800 Enhance Training 441,722 - 441,972 Court Security - 22 FT Deputies 2,091,170 - 2,091,170 Sworn Recruitment Strategy 467,450 - 467,450 Rural Hall Mini-Cop Subtotal 4,594,901 133,815 42,095 Rural Hall Mini-Cop Subtotal 4,594,901 133,815 42,095 Pepartment of Social Services Subtotal 4,594,901 133,815 42,095 Admin - Office Administrator 91,604 41,222 50,385 Admin - Fiscal Analyst 45,104 15,813 29,367 Family and Children - 2 PT Interns 45,104 15,813 29,367 Food and Nutrition Services - 15 FT Positions 10 IMCW III (Program Integrity) - \$0 Net County 1,047,851 589,902 457,949 Adult Services - Adult Day Care/Day Health Funding Supplement 83,623 - 83,623 Adult Services - 1 FT Social Worker for Special Assistance In-Home Refer	HIT 44 ET Danielle	4 440 400			
Detention - Retention Plan 253,800 - 253,800 Enhance Training 441,972 - 441,972 Court Security - 22 FT Deputies 2,091,170 - 2,091,170 Sworn Recruitment Strategy 467,450 - 467,450 Rural Hall Mini-Cop 175,910 133,815 42,095 Pepartment of Social Services Expenditures Revenue 461,086 Admin - Fiscal Analyst 91,604 41,222 50,382 Admin - Office Administrator 81,900 36,855 45,045 Family and Children - 2 PT Interns 10 IMCWII - \$342,865 Net County 1,047,851 589,902 457,949 I Income Maintenance Supervisor - \$44,101 Net County 2 IMCWIII (Program Integrity) - \$0 Net County 589,902 457,949 Adult Services - 1FT Social Worker for Special Assistance In-Home Referrals 78,531 27,486 51,045 Adult Services - 1FT Social Worker for Guardianships 87,949 30,767 57,140 Medicaid - 1 FT Hearing Officer Subtotal 1,587,583 795,385 792,318 Pepartment of Public Health			-		
Enhance Training	•		-		
Court Security - 22 FT Deputies 2,091,170 - 2,091,170 Sworn Recruitment Strategy 467,450 - 467,450 Rural Hall Mini-Cop Subtotal 175,910 133,815 44,61,086 Department of Social Services Expenditures Revenues Net County Dollars Admin - Fiscal Analyst 91,604 41,222 50,382 Admin - Office Administrator 81,900 36,855 45,046 Food and Children - 2 PT Interns 45,180 15,813 29,367 Food and Nutrition Services - 15 FT Positions 1,047,851 589,902 457,949 **INCWIII - \$70,981 Net County 2 IMCWIII (Program Integrity) - \$0 Net County 2 IMCWIII - \$70,981 Net County		•	-		
Sworn Recruitment Strategy 467,450 - 467,450 Rural Hall Mini-Cop Subtoal 175,910 133,815 42,095 Department of Social Services Expenditures Revenues Net County Dollars Admin - Fiscal Analyst 91,604 41,222 50,382 Admin - Office Administrator 81,900 36,855 45,045 Family and Children - 2 PT Interns 45,180 15,813 29,367 Food and Nutrition Services - 15 FT Positions 10 IMCW II - \$342,865 Net County 2 IMCW III - \$70,981 Net County 2 IMCW III - \$70,981 Net County 2 IMCW III (Program Integrity) - \$0 Net County 2 IMCW III (Program Integrity) - \$0 Net County 2 IMCW III (Program Integrity) - \$0 Net County 2 IMCW III (Program Integrity) - \$0 Net County 3 Image	_		-		
Burlal Hall Mini-Cop Subtatal 175,910 133,815 42,095 Department of Social Services Expenditures Revenuer Net County Dollars Admin - Fiscal Analyst 91,604 41,222 50,382 Admin - Office Administrator 81,900 36,855 45,045 Family and Children - 2 PT Interns 10 IMCW III - \$342,865 Net County 2 IMCW III - \$342,865 Net County 2 IMCW III - \$70,981 Net County 2 IMCW III - Program Integrity) - \$0 Net County 2 IMCW III (Program Integrity) - \$0 Net County 2 IMCW III - Program Integrity) - \$0 Net County 83,623 583,623 Adult Services - Adult Day Care/Day Health Funding Supplement 83,623 27,486 51,045 Adult Services - 1 FT Sc. Social Worker for Special Assistance In-Home Referrals 78,531 27,486 51,045 Adult Services - 1 FT Sc. Social Worker for Guardianships 87,907 30,767 57,140 Medicaid - 1 FT Hearing Officer Subtatal 1,587,533 75,336 75,214 Personal Health and Clinical Services Staffing Surpart-Time Nurses 529,353 529,353 529,353 Certified Medical/Nursing Assistant - \$59,576 One Licensed Practical Nurse - \$67,973 833,174 833,174			-		
Department of Social Services Expenditures Revenues Net County Dollars Admin - Fiscal Analyst 91,604 41,222 50,385 Admin - Office Administrator 81,900 36,855 45,045 Family and Children - 2 PT Interns 45,180 15,813 29,367 Food and Nutrition Services - 15 FT Positions 1,047,851 589,902 457,949 Food and Nutrition Services - 15 FT Positions 1,047,851 589,902 457,949 Food and Nutrition Services - 15 FT Positions 1,047,851 589,902 457,949 Food and Nutrition Services - 15 FT Positions 2,100 MCW III - \$70,981 Net County 3,100 MCW III - \$70,981 Net County 2,100 MCW III - \$70,981 Net			-		
Department of Social Services Expenditures Revenues Net County Dollars Admin - Fiscal Analyst 91,604 41,222 50,382 Admin - Office Administrator 81,900 36,855 45,045 Family and Children - 2 PT Interns 45,180 15,813 29,367 Food and Nutrition Services - 15 FT Positions 1,047,851 589,902 457,949 10 IMCW III - \$342,865 Net County 2 IMCW III (Program Integrity) - \$0 Net County 2 IMCW III (Program Integri	•		133,815	•	
Expenditures Expenditures Expenditures Expenditures Dollars	Subtotal	4,594,901	133,815		
Admin - Fiscal Analyst 91,604 41,222 50,382 Admin - Office Administrator 81,900 36,855 45,045 Family and Children - 2 PT Interns 45,180 15,813 29,367 Food and Nutrition Services - 15 FT Positions 1,047,851 589,902 457,949 10 IMCW III - \$342,865 Net County 2 IMCW IIII - \$70,981 Net County 2 IMCW IIII - \$70,981 Net County 2 IMCW IIII - \$70,981 Net County 4 \$3,623 - 83,623 Adult Services - Adult Day Care/Day Health Funding Supplement 83,623 - 83,623 Adult Services - 1 FT Social Worker for Special Assistance In-Home Referrals 78,531 27,486 51,045 Adult Services - 1 FT Sr. Social Worker for Guardianships 87,997 30,767 57,140 Medicaid - 1 FT Hearing Officer Subtotal 1,587,583 795,385 792,198 Department of Public Health Laboratory Medical Practitioner - \$116,814 Laboratory Medical Practitioner - \$61,658 Sep,353 - 529,353 Certified Medical/Nursing Assistant - \$59,763 - 529,353 - 529,353 Six Par	Department of Social Services	Expenditures	Revenues	-	
Admin - Office Administrator 81,900 36,855 45,045 Family and Children - 2 PT Interns 45,180 15,813 29,367 Food and Nutrition Services - 15 FT Positions 1,047,851 589,902 457,949 10 IMCW III - \$342,865 Net County 2 IMCW IIII - \$70,981 Net County 2 IMCW IIII - \$70,981 Net County 2 IMCW IIII - \$70,981 Net County 4 Services - Adult Day Care/Day Health Funding Supplement 83,623 - 83,623 Adult Services - 1 FT Social Worker for Special Assistance In-Home Referrals 78,531 27,486 51,045 Adult Services - 1 FT Sr. Social Worker for Guardianships 87,907 30,767 57,140 Medicaid - 1 FT Hearing Officer Subtotal 1,587,583 795,385 792,198 Department of Public Health Laboratory Medical Practitioner - \$116,814 829,353 - 529,353 - 529,353 Nurse Practitioner - \$116,814 Laboratory Medical Practitioner - \$61,658 8 - 529,353 - 529,353 Six Part-Time Nurses - \$223,332 833,174 - 833,174 - 833,174 <td co<="" td=""><td>Admin - Fiscal Analyst</td><td>91,604</td><td>41,222</td><td>50,382</td></td>	<td>Admin - Fiscal Analyst</td> <td>91,604</td> <td>41,222</td> <td>50,382</td>	Admin - Fiscal Analyst	91,604	41,222	50,382
Family and Children - 2 PT Interns 45,180 15,813 29,367 Food and Nutrition Services - 15 FT Positions 1,047,851 589,902 457,949 10 IMCW II - \$342,865 Net County 2 IMCW III - \$70,981 Net County 2 IMCW III (Program Integrity) - \$0 Net County 2 IMCW III (Program Integrity) - \$0 Net County 2 IMCW III (Program Integrity) - \$0 Net County 2 IMCW III (Program Integrity) - \$0 Net County 2 IMCW III (Program Integrity) - \$0 Net County 2 IMCW III (Program Integrity) - \$0 Net County 3 Image					
10 IMCW III - \$342,865 Net County 2 IMCW III - \$70,981 Net County 2 IMCW III - \$70,981 Net County 2 IMCW III - \$70,981 Net County 2 IMCW III (Program Integrity) - \$0 Net County 2 IMCW III (Program Integrity) - \$0 Net County Adult Services - Adult Day Care/Day Health Funding Supplement 83,623 - 83,623					
10 IMCW III - \$342,865 Net County	·				
2 IMCW III - \$70,981 Net County 1 Income Maintenance Supervisor - \$44,101 Net County 2 IMCW III (Program Integrity) - \$0 Net County Adult Services - Adult Day Care/Day Health Funding Supplement 83,623 - 83,623 Adult Services - 1 FT Social Worker for Special Assistance In-Home Referrals 78,531 27,486 51,045 Adult Services - 1 FT Sr. Social Worker for Guardianships 87,907 30,767 57,140 Medicaid - 1 FT Hearing Officer 70,987 53,340 17,647 Medicaid - 1 FT Hearing Officer Subtotal 1,587,583 795,385 792,198 Department of Public Health Expenditures Revenues Net County Dollars Personal Health and Clinical Services Staffing 529,353 - 529,353 Nurse Practitioner - \$116,814 Laboratory Medical Practitioner - \$61,658 Certified Medical/Nursing Assistant - \$59,576 Six Part-Time Nurses - \$223,332 Six Part-Time Nurses - \$223,332 School Nurse Program Enhancements 833,174 - 833,174 Six LPNs - \$407,890 55 School Health Nurses - \$425,284 - -		2,0 17,002	555,552	.07,0.0	
1 Income Maintenance Supervisor - \$44,101 Net County 2 IMCW III (Program Integrity) - \$0 Net County Adult Services - Adult Day Care/Day Health Funding Supplement 83,623 - 83,623 Adult Services - 1 FT Social Worker for Special Assistance In-Home Referrals 78,531 27,486 51,045 Adult Services - 1 FT Sr. Social Worker for Guardianships 87,907 30,767 57,140 Medicaid - 1 FT Hearing Officer 5ubtotal 1,587,583 795,385 792,198 Department of Public Health Subtotal 1,587,583 795,385 792,198 Personal Health and Clinical Services Staffing 529,353 - Sevenues Net County Dollars Personal Health and Clinical Services Staffing 529,353 - 529,353 - 529,353 Certified Medical/Nursing Assistant - \$116,814 Laboratory Medical Practitioner - \$61,658 8 8 8 8 8 8 529,353 - 529,353 5 529,353 - 529,353 - 529,353 - 529,353 - 8 8 8					
Adult Services - Adult Day Care/Day Health Funding Supplement 83,623 - 83,623 Adult Services - 1 FT Social Worker for Special Assistance In-Home Referrals 78,531 27,486 51,045 Adult Services - 1 FT Sr. Social Worker for Guardianships 87,907 30,767 57,140 Medicaid - 1 FT Hearing Officer 70,987 53,340 17,647 Medicaid - 1 FT Hearing Officer Subtotal 1,587,583 795,385 792,198 Department of Public Health Public Health Practitioner - \$116,814 Laboratory Medical Practitioner - \$116,814 Laboratory Medical Practitioner - \$61,658 Certified Medical/Nursing Assistant - \$59,576 One Licensed Practical Nurse - \$67,973 Six Part-Time Nurses - \$223,332 School Nurse Program Enhancements 833,174 - 833,174 Six LPNs - \$407,890 5 School Health Nurses - \$425,284	•				
Adult Services - Adult Day Care/Day Health Funding Supplement 83,623 - 83,623 Adult Services - 1 FT Social Worker for Special Assistance In-Home Referrals 78,531 27,486 51,045 Adult Services - 1 FT Sr. Social Worker for Guardianships 87,907 30,767 57,140 Medicaid - 1 FT Hearing Officer 70,987 53,340 17,647 Subtotal 1,587,583 795,385 792,198 Department of Public Health Expenditures Revenues Net County Dollars Personal Health and Clinical Services Staffing 529,353 - 529,353 Nurse Practitioner - \$116,814 Laboratory Medical Practitioner - \$116,814 Laboratory Medical Practitioner - \$61,658 Certified Medical/Nursing Assistant - \$59,576 One Licensed Practical Nurse - \$67,973 Six Part-Time Nurses - \$223,332 School Nurse Program Enhancements 833,174 - 833,174 Six LPNs -\$407,890 5 School Health Nurses - \$425,284	·				
Adult Services - 1 FT Social Worker for Special Assistance In-Home Referrals 78,531 27,486 51,045 Adult Services - 1 FT Sr. Social Worker for Guardianships 87,007 30,767 57,140 Medicaid - 1 FT Hearing Officer 70,987 53,340 17,647 Subtotal 1,587,583 795,385 792,198 Department of Public Health Expenditures Revenues Net County Dollars Personal Health and Clinical Services Staffing 529,353 - 529,353 Nurse Practitioner - \$116,814 Laboratory Medical Practitioner - \$61,658 Certified Medical/Nursing Assistant - \$59,576 One Licensed Practical Nurse - \$67,973 Six Part-Time Nurses - \$223,332 School Nurse Program Enhancements 833,174 - 833,174 Six LPNs -\$407,890 5 School Health Nurses - \$425,284		83.623	_	83.623	
Adult Services - 1 FT Sr. Social Worker for Guardianships 87,907 30,767 57,140 Medicaid - 1 FT Hearing Officer 70,987 53,340 17,647 Subtotal 1,587,583 795,385 792,198 Department of Public Health Expenditures Revenues Net County Dollars Personal Health and Clinical Services Staffing 529,353 - 529,353 Nurse Practitioner - \$116,814 Laboratory Medical Practitioner - \$61,658 Certified Medical/Nursing Assistant - \$59,576 Six Part-Time Nurses - \$67,973 Six Part-Time Nurses - \$223,332 Six Part-Time Nurses - \$425,284 833,174 - 833,174		33,323			
Medicaid - 1 FT Hearing Officer 70,987 53,340 17,647 Department of Public Health Expenditures Revenues Net County Dollars Personal Health and Clinical Services Staffing 529,353 - 529,353 Nurse Practitioner - \$116,814 Laboratory Medical Practitioner - \$61,658 - 529,353 Certified Medical/Nursing Assistant - \$59,576 - 529,353 One Licensed Practical Nurse - \$67,973 - 529,353 Six Part-Time Nurses - \$223,332 - 833,174 - 833,174 Six LPNs - \$407,890 5 School Health Nurses - \$425,284 - 833,174 - 833,174	Adult Services - 1 FT Social Worker for Special Assistance In-Home Referrals	78,531	27,486	51,045	
Subtotal 1,587,583 795,385 792,198 Department of Public Health Expenditures Revenues Net County Dollars Personal Health and Clinical Services Staffing 529,353 - 529,353 Nurse Practitioner - \$116,814 Laboratory Medical Practitioner - \$61,658 - - 529,353 Certified Medical/Nursing Assistant - \$59,576 One Licensed Practical Nurse - \$67,973 - - - 833,174 - 833,174 School Nurse Program Enhancements Six LPNs -\$407,890 833,174 - 833,174	Adult Services - 1 FT Sr. Social Worker for Guardianships	87,907	30,767	57,140	
Department of Public HealthExpendituresRevenuesNet County DollarsPersonal Health and Clinical Services Staffing529,353-529,353Nurse Practitioner - \$116,814Laboratory Medical Practitioner - \$61,658Certified Medical/Nursing Assistant - \$59,576One Licensed Practical Nurse - \$67,973Six Part-Time Nurses - \$223,332School Nurse Program Enhancements833,174-833,174Six LPNs -\$407,8905 School Health Nurses - \$425,284	Medicaid - 1 FT Hearing Officer	70,987	53,340	17,647	
Personal Health and Clinical Services Staffing Nurse Practitioner - \$116,814 Laboratory Medical Practitioner - \$61,658 Certified Medical/Nursing Assistant - \$59,576 One Licensed Practical Nurse - \$67,973 Six Part-Time Nurses - \$223,332 School Nurse Program Enhancements Six LPNs - \$407,890 5 School Health Nurses - \$425,284	Subtotal	1,587,583	795,385	792,198	
Personal Health and Clinical Services Staffing Nurse Practitioner - \$116,814 Laboratory Medical Practitioner - \$61,658 Certified Medical/Nursing Assistant - \$59,576 One Licensed Practical Nurse - \$67,973 Six Part-Time Nurses - \$223,332 School Nurse Program Enhancements Six LPNs -\$407,890 5 School Health Nurses - \$425,284	Department of Public Health	Expenditures	Revenues	-	
Nurse Practitioner - \$116,814 Laboratory Medical Practitioner - \$61,658 Certified Medical/Nursing Assistant - \$59,576 One Licensed Practical Nurse - \$67,973 Six Part-Time Nurses - \$223,332 School Nurse Program Enhancements $833,174 - 833,174$ Six LPNs -\$407,890 $5 School Health Nurses - $425,284$	Personal Health and Clinical Services Staffing	529,353	-		
Laboratory Medical Practitioner - \$61,658 Certified Medical/Nursing Assistant - \$59,576 One Licensed Practical Nurse - \$67,973 Six Part-Time Nurses - \$223,332 School Nurse Program Enhancements 833,174 - 833,174 Six LPNs - \$407,890 $5 School Health Nurses - $425,284$	_	•		•	
Certified Medical/Nursing Assistant - \$59,576 One Licensed Practical Nurse - \$67,973 Six Part-Time Nurses - \$223,332 School Nurse Program Enhancements 833,174 - 833,174 Six LPNs - \$407,890 5 School Health Nurses - \$425,284					
One Licensed Practical Nurse - \$67,973 Six Part-Time Nurses - \$223,332 School Nurse Program Enhancements 833,174 - 833,174 Six LPNs -\$407,890 5 School Health Nurses - \$425,284	•				
Six Part-Time Nurses - \$223,332 School Nurse Program Enhancements 833,174 - 833,174 Six LPNs -\$407,890 5 School Health Nurses - \$425,284 5 5					
School Nurse Program Enhancements 833,174 - 833,174 Six LPNs -\$407,890 5 School Health Nurses - \$425,284					
Six LPNs -\$407,890 5 School Health Nurses - \$425,284		833 174	_	833 174	
5 School Health Nurses - \$425,284		555,17		000,174	
	Subtotal	1,362,527	_	1,362,527	

Dollams	Forsyth Technical Community College		Expenditures	Revenues	Net County
Winston-Salem/Forsyth County Schools Expenditures Revenues Net County Dollars Dollars Dollars Difference Between Requested and Recommended Budget 13,450,601 □ 13,450,601 NC Cooperative Extension Service - Soil and Water 2 bx penditures Revenues Net County Dollars Upgrade 1 PT Soil and Water Conservationist to FT 37,222 □ 37,222 Library Expenditures Revenues Net County Dollars Library By Dollars 39,300 □ 39,300 1 PT Security Guard 39,300 □ 39,300 □ 39,300 1 PT Security Guard 40,000 □ 40,000 □ 40,000 Park 40,000 □ 40,000 □ 40,000 Multi-Use Ag Park LWCF Element 1,875,000 □ 175,000 □ 175,000 Tanglewood Yadkin River Canoe Access Improvements 2,890,000 □ 7,745 □ 77,745 Greater Winston-Salem, Inc Economic Development Analysis 7,745 □ 77,745 □ 77,745 G	Forsyth rechnical Community College		Expenditures	nevellues	Dollars
Winston-Salem/Forsyth County Schools Expenditures between Requested and Recommended Budget bifference Between Responditures Between Responditures Between Regular Bufference Between Requested Problems Bufference Between Regular Bufference Between Reg	Trailblazer Promise		2,720,000	-	2,720,000
Winston-Salem/Forsyth County Schools Expenditures Revenues Dollars Difference Between Requested and Recommended Budget 13,450,601 - 13,450,601 - 13,450,601 NC Cooperative Extension Service - Soil and Water Expenditures Revenues Net County Dollars Upgrade 1 PT Soil and Water Conservationist to FT Subtotal 37,222 - 37,222 Library Expenditures Revenues Net County Dollars 1 PT Security Guard 39,300 - 39,300 39,300 1 PT Security Guard \$9,300 - \$39,300 39,300 New Reservation System 40,000 - \$40,000 Multi-Use Ag Park LWCF Element 1,875,000 - \$1,875,000 Tanglewood Yadkin River Canoe Access Improvements 2,090,000 - \$2,090,000 Community and Economic Development Expenditures Revenues Net County Dollars Greater Winston-Salem, Inc Economic Development Analyst 77,745 - 77,745 - 77,745 General Services Expenditures Revenues Net County Dollars Security Enhancements at Courthouse and Health and Human Services 329,460		Subtotal	2,720,000	-	2,720,000
Dollars	Winston-Salem/Forsyth County Schools		Expenditures	Revenues	-
NC Cooperative Extension Service - Soil and Water Subtool Expenditures Revenues Net County Dollars Upgrade 1 PT Soil and Water Conservationist to FT 37,222 37,222 37,222 37,222 37,222 37,222 37,222 37,222 Net County Dollars 18,000 37,222 18,000 37,222 18,000 37,222 18,000 37,222 18,000 37,222 18,000 37,222 18,000 37,222 18,000 37,222 18,000 37,222 18,000 37,222 18,000 37,222 18,000 37,222 18,000 37,222 18,000 37,222 18,000 18,000 18,000 18,000 18,000 18,000 18,000 18,000 18,000 19,000 19,000 17,000 17,000 17,000 17,000 17,000 17,000 17,000 17,000 19,000 19,000 19,000 19,000 19,000 19,000 19,000 19,000 19,000 19,000 19,000 19,000 19,000 19,000 19,000 19,000 19,000	Trinston Gatelin Toroyan Godiny Gonoolis		Experiences	nevenues	Dollars
NC Cooperative Extension Service - Soil and Water Expenditures Revenues Net County Dollars Upgrade 1 PT Soil and Water Conservationist to FT 37,222 37,222 37,222 37,222 37,222 37,222 37,222 37,222 37,222 37,222 37,222 37,222 100 37,222 37,202 37,000 39,300 39,300 39,300 39,300 50,000 50,000 50,000 50,000 50,000 50,000 50,000 50,000 50,000 50,000 50,000 50,000 50,000 50,000 50,000 50,000 50,000 50,0	Difference Between Requested and Recommended Budget		13,450,601	-	13,450,601
Description		Subtotal	13,450,601	-	
Depart Pr Soil and Water Conservationist to FT Subtotal 37,222 37,200 39,300	NC Cooperative Extension Service - Soil and Water		Expenditures	Revenues	Net County
Library Expenditures (Dilutary) Revenue (Dilutary) Net County (Dollars (Dilutary) 1 PT Security Guard 39,300 39,300 39,300 Parks Expenditures (Dilutary) Revenue (Dilutary) Net County (Dollars (Dollars (Dilutary)) New Reservation System 40,000 40,000 40,000 Multi-Use Ag Park LWCF Element 1,875,000 3,875,000 1,875,000 40,000 Tanglewood Yadkin River Canoe Access Improvements 175,000 3 2,990,000 Tanglewood Yadkin River Canoe Access Improvements 175,000 3 2,990,000 Community and Economic Development 1875,000 3 77,745 78,745 78,745					Dollars
Library Expenditures Revenues Net County Dollars Dollars (1930) 1 PT Security Guard 39,300 - 39,300 Parks 820 July 19,300 - 39,300 Parks Expenditures Revenues Net County Dollars New Reservation System 40,000 - 40,000 Multi-Use Ag Park LWGF Element 175,000 - 175,000 Tanglewood Yadkin River Canoe Access Improvements 175,000 - 2,090,000 Tanglewood Yadkin River Canoe Access Improvements Expenditures Revenues Net County Dollars Greater Winston-Salem, Inc Economic Development Analyst 77,745 - 77,745 Greater Winston-Salem, Inc Economic Development Analyst 77,745 - 77,745 General Services Expenditures Revenues Net County Dollars Security Enhancements at Courthouse and Health and Human Services 329,460 104,146 225,314 Attractive Security Enhancements at Courthouse and Health and Human Services Subtotal 339,460 104,146 225,314 Attractive Security Enhancements at Cou	Upgrade 1 PT Soil and Water Conservationist to FT		37,222	-	37,222
Expenditures Expenditures Revenues Dollars 39,300 39,3		Subtotal	37,222	-	
1 PT Security Guard 39,300	Library		Expenditures	Revenues	-
ParkS Expenditures Revenues Net County Doltars Doltars New Reservation System 40,000 < 40,000	•				
Parks Expenditures Revenues Net County Dollars New Reservation System 40,000 - 40,000 Multi-Use Ag Park LWCF Element 1,875,000 - 1,875,000 Tanglewood Yadkin River Canoe Access Improvements 175,000 - 2,090,000 Subtotal 2,090,000 - 2,090,000 Community and Economic Development Expenditures Revenues Net County Dollars Greater Winston-Salem, Inc Economic Development Analyst 77,745 - 77,745 General Services Expenditures Revenues Net County Dollars Security Enhancements at Courthouse and Health and Human Services 329,460 104,146 225,314 Campus Subtotal 329,460 104,146 225,314 Attorney's Office Expenditures Revenues Net County Dollars Reclass Vacant Paralegal to Sr. Assistant County Attorney 135,392 - 135,392 Tax Expenditures Revenues Net County Dollars Spatialest - Community and Portal Add-on 52,520 - 52,520	1 PT Security Guard			-	39,300
Parks Expenditures Revenues Dollars New Reservation System 40,000 - 40,000 Mutti-Use Ag Park LWCF Element 1,875,000 - 1,875,000 Tanglewood Yadkin River Canoe Access Improvements 175,000 - 2,090,000 Community and Economic Development Expenditures Net County Dollars Greater Winston-Salem, Inc Economic Development Analyst 77,745 - 77,745 General Services Expenditures Revenues Net County Dollars Security Enhancements at Courthouse and Health and Human Services 329,460 104,146 225,314 Attorney's Office Expenditures Revenues Net County Dollars Reclass Vacant Paralegal to Sr. Assistant County Attorney 135,392 - 135,392 Tax Subtotal 135,392 - 135,392 Tax Expenditures Revenues Net County Dollars Spatialest - Community and Portal Add-on 52,520 - 52,520 1 F Appraiser Technian 65,778 - 65,778 1 Revenues		Subtotal	39,300	-	
New Reservation System 40,000 - 40,000 Multi-Use Ag Park LWCF Element 1,875,000 - 1,875,000 Tanglewood Yadkin River Canoe Access Improvements 175,000 - 175,000 Subtotal 2,090,000 - 2,090,000 Community and Economic Development Expenditures Revenues Net County Dollars General Services Expenditures Revenues Net County Dollars Security Enhancements at Courthouse and Health and Human Services 329,460 104,146 225,314 Campus Subtotal 329,460 104,146 225,314 Campus Expenditures Revenues Net County Dollars Subtotal 329,460 104,146 225,314 Attorney's Office Expenditures Revenues Not County Dollars Reclass Vacant Paralegal to Sr. Assistant County Attorney 135,392 - 135,392 Tax Expenditures Revenues Net County Dollars Spatialest - Community and	Parks		Expenditures	Revenues	
Multi-Use Ag Park LWCF Element 1,875,000 - 1,875,000 Tanglewood Yadkin River Canoe Access Improvements 175,000 - 175,000 Community and Economic Development Expenditures Revenues Net County Dollars Greater Winston-Salem, Inc Economic Development Analyst 77,745 - 77,745 Subtotal 77,745 - 77,745 General Services Expenditures Revenues Net County Dollars Security Enhancements at Courthouse and Health and Human Services Campus 329,460 104,146 225,314 Attorney's Office Expenditures Revenues Net County Dollars Reclass Vacant Paralegal to Sr. Assistant County Attorney 135,392 - 135,392 Tax Expenditures Revenues Net County Dollars Spatialest - Community and Portal Add-on 52,520 - 52,520 1FT Appraiser Technian Subtotal 118,298 - 65,778 Non-Departmental Expenditures Revenues Net County Dollars Subtotal 118,298 - 12,525 <td></td> <td></td> <td></td> <td></td> <td></td>					
Tanglewood Yadkin River Canoe Access Improvements 175,000 - 175,000 Subtotal 2,090,000 - 2,090,000 Community and Economic Development Expenditures Revenues Net County Dollars Greater Winston-Salem, Inc Economic Development Analyst 77,745 - 77,745 Subtotal 77,745 - 77,745 General Services Expenditures Revenues Net County Dollars Security Enhancements at Courthouse and Health and Human Services 329,460 104,146 225,314 Campus Subtotal 329,460 104,146 225,314 Attorney's Office Expenditures Revenues Net County Dollars Reclass Vacant Paralegal to Sr. Assistant County Attorney 135,392 - 135,392 Tax Expenditures Revenues Net County Dollars Spatialest - Community and Portal Add-on 52,520 - 52,520 1FT Appraiser Technian 65,778 - 65,778 Politars Subtotal 118,298 - 118,298				-	
Community and Economic Development Subtotal 2,090,000 - 2,090,000 Greater Winston-Salem, Inc Economic Development Analys 77,745 77,745 77,745 General Services Expenditures Revenues Net County Dollars Security Enhancements at Courthouse and Health and Human Services Campus 329,460 104,146 225,314 Attorney's Office Expenditures Revenues Net County Dollars Reclass Vacant Paralegal to Sr. Assistant County Attorney 135,392 135,392 135,392 Tax Expenditures Revenues 135,392 135,392 Spatialest - Community and Portal Add-on 52,520 7 52,520 1FT Appraiser Technian 52,520 5 52,520 1FT Appraiser Technian 65,778 65,778 65,778 Non-Departmental 80 biotal 118,298 118,298 Net County Dollars 50 biotal 13,187,571 3,187,571	-			-	
Community and Economic Development Expenditures Revenues Net County Dollars Greater Winston-Salem, Inc Economic Development Analyst 77,745 - 77,745 Greater Winston-Salem, Inc Economic Development Analyst 77,745 - 77,745 Subtotal 77,745 - 77,745 General Services Expenditures Revenues Net County Dollars Security Enhancements at Courthouse and Health and Human Services Campus 329,460 104,146 225,314 Attorney's Office Expenditures Revenues Net County Dollars Reclass Vacant Paralegal to Sr. Assistant County Attorney 135,392 - 135,392 Tax Expenditures Revenues Net County Dollars Spatialest - Community and Portal Add-on 52,520 - 52,520 1FT Appraiser Technian 65,778 - 65,778 Non-Departmental Subtotal 118,298 - 118,298 Strategies for Recruitment and Retention of Employees 3,187,571 - 3,187,571	Tanglewood Yadkin River Canoe Access Improvements			-	
Community and Economic Development Analyst Expenditures Revenues Dollars Greater Winston-Salem, Inc Economic Development Analyst 77,745 - 77,745 Subtotal 77,745 - 77,745 General Services Expenditures Revenues Net County Dollars Security Enhancements at Courthouse and Health and Human Services Campus 329,460 104,146 225,314 Attorney's Office Expenditures Revenues Net County Dollars Reclass Vacant Paralegal to Sr. Assistant County Attorney 135,392 - 135,392 Tax Expenditures Revenues Net County Dollars Spatialest - Community and Portal Add-on 52,520 - 52,520 1FT Appraiser Technian 65,778 - 65,778 Non-Departmental Expenditures Revenues Net County Dollars Strategies for Recruitment and Retention of Employees 3,187,571 - 3,187,571		Subtotal	2,090,000	-	
Greater Winston-Salem, Inc Economic Development Analyst 77,745 - 77,745 Subtotal 77,745 - 77,745 General Services Expenditures Revenues Net County Dollars Security Enhancements at Courthouse and Health and Human Services Campus 329,460 104,146 225,314 Attorney's Office Expenditures Revenues Net County Dollars Reclass Vacant Paralegal to Sr. Assistant County Attorney 135,392 - 135,392 Tax Subtotal 135,392 - 135,392 Tax Expenditures Revenues Net County Dollars Spatialest - Community and Portal Add-on 52,520 - 52,520 1 FT Appraiser Technian 65,778 - 65,778 Non-Departmental Expenditures Revenues Net County Dollars Strategies for Recruitment and Retention of Employees 3,187,571 - 3,187,571	Community and Economic Development		Expenditures	Revenues	
General Services Expenditures Revenues Net County Dollars Security Enhancements at Courthouse and Health and Human Services Campus 329,460 104,146 225,314 Attorney's Office Expenditures Revenues Net County Dollars Reclass Vacant Paralegal to Sr. Assistant County Attorney 135,392 - 135,392 Tax Subtotal 135,392 - 135,392 Spatialest - Community and Portal Add-on 52,520 - 52,520 1FT Appraiser Technian 52,520 - 52,520 1FT Appraiser Technian 50,000 118,298 - 118,298 Non-Departmental Expenditures Revenues Net County Dollars Stategies for Recruitment and Retention of Employees 3,187,571 - 3,187,571			-		
General Services Expenditures Revenues Net County Dollars Security Enhancements at Courthouse and Health and Human Services Campus 329,460 104,146 225,314 Subtotal 329,460 104,146 225,314 Attorney's Office Expenditures Revenues Net County Dollars Reclass Vacant Paralegal to Sr. Assistant County Attorney 135,392 - 135,392 Tax Expenditures Revenues Net County Dollars Spatialest - Community and Portal Add-on 52,520 - 52,520 1FT Appraiser Technian 65,778 - 65,778 Non-Departmental Expenditures Revenues Net County Dollars Strategies for Recruitment and Retention of Employees 3,187,571 - 3,187,571	Greater Winston-Salem, Inc Economic Development Analyst			-	
General Services Expenditures Revenues Dollars Security Enhancements at Courthouse and Health and Human Services Campus 329,460 104,146 225,314 Attorney's Office Expenditures Revenues Net County Reclass Vacant Paralegal to Sr. Assistant County Attorney 135,392 - 135,392 Tax Subtotal 135,392 - 135,392 Spatialest - Community and Portal Add-on 52,520 - 52,520 1 FT Appraiser Technian 65,778 - 65,778 Non-Departmental Expenditures Revenues Net County Nollars Strategies for Recruitment and Retention of Employees 3,187,571 - 3,187,571		Subtotal	77,745	-	
Security Enhancements at Courthouse and Health and Human Services Campus 329,460 104,146 225,314 Subtotal 329,460 104,146 225,314 Attorney's Office Expenditures Revenues Net County Dollars Reclass Vacant Paralegal to Sr. Assistant County Attorney 135,392 - 135,392 Subtotal 135,392 - 135,392 Tax Expenditures Revenues Net County Dollars Spatialest - Community and Portal Add-on 52,520 - 52,520 1 FT Appraiser Technian 65,778 - 65,778 Subtotal 118,298 - 118,298 Non-Departmental Expenditures Revenues Net County Dollars Strategies for Recruitment and Retention of Employees 3,187,571 - 3,187,571	General Services		Expenditures	Revenues	-
Campus 329,460 104,146 225,314 Subtotal 329,460 104,146 225,314 Attorney's Office Expenditures Revenues Net County Dollars Reclass Vacant Paralegal to Sr. Assistant County Attorney 135,392 - 135,392 Subtotal 135,392 - 135,392 Tax Expenditures Revenues Net County Dollars Spatialest - Community and Portal Add-on 52,520 - 52,520 1 FT Appraiser Technian 65,778 - 65,778 Subtotal 118,298 - 118,298 Non-Departmental Expenditures Revenues Net County Dollars Strategies for Recruitment and Retention of Employees 3,187,571 - 3,187,571	0 7 5 1 1 10 11 11 11 11		•		Dollars
Subtotal 329,460 104,146 225,314 Attorney's Office Expenditures Revenues Net County Dollars Reclass Vacant Paralegal to Sr. Assistant County Attorney 135,392 - 135,392 Subtotal 135,392 - 135,392 Tax Expenditures Revenues Net County Dollars Spatialest - Community and Portal Add-on 52,520 - 52,520 1FT Appraiser Technian 65,778 - 65,778 Subtotal 118,298 - 118,298 Non-Departmental Expenditures Revenues Net County Dollars Strategies for Recruitment and Retention of Employees 3,187,571 - 3,187,571	-	vices	329,460	104,146	225,314
Attorney's Office Expenditures Revenues Net County Dollars Reclass Vacant Paralegal to Sr. Assistant County Attorney 135,392 - 135,392 Subtotal 135,392 - 135,392 Tax Expenditures Revenues Net County Dollars Spatialest - Community and Portal Add-on 52,520 - 52,520 1 FT Appraiser Technian 65,778 - 65,778 Subtotal 118,298 - 118,298 Non-Departmental Expenditures Revenues Net County Dollars Strategies for Recruitment and Retention of Employees 3,187,571 - 3,187,571	Campus	Subtatal	220 460	104 146	225 214
Attorney's Office Expenditures Revenues Dollars Reclass Vacant Paralegal to Sr. Assistant County Attorney 135,392 - 135,392 Tax Expenditures Revenues Net County Dollars Spatialest - Community and Portal Add-on 52,520 - 52,520 1 FT Appraiser Technian 65,778 - 65,778 Subtotal 118,298 - 118,298 Non-Departmental Expenditures Revenues Net County Dollars Strategies for Recruitment and Retention of Employees 3,187,571 - 3,187,571		Subtotat	329,460	104,146	
Reclass Vacant Paralegal to Sr. Assistant County Attorney 135,392 - 135,392 Tax Expenditures Revenues Net County Dollars Spatialest - Community and Portal Add-on 52,520 - 52,520 1 FT Appraiser Technian 65,778 - 65,778 Non-Departmental Expenditures Revenues Net County Dollars Strategies for Recruitment and Retention of Employees 3,187,571 - 3,187,571	Attorney's Office		Expenditures	Revenues	
Subtotal 135,392 - 135,392 Tax Expenditures Revenues Net County Dollars Spatialest - Community and Portal Add-on 52,520 - 52,520 1 FT Appraiser Technian 65,778 - 65,778 Subtotal 118,298 - 118,298 Non-Departmental Expenditures Revenues Net County Dollars Strategies for Recruitment and Retention of Employees 3,187,571 - 3,187,571	Poclace Vacant Paralogal to Sr. Assistant County Attornoy		135 302	_	
Tax Expenditures Revenues Net County Dollars Spatialest - Community and Portal Add-on 52,520 - 52,520 1 FT Appraiser Technian 65,778 - 65,778 Subtotal 118,298 - 118,298 Non-Departmental Expenditures Revenues Net County Dollars Strategies for Recruitment and Retention of Employees 3,187,571 - 3,187,571	nectass vacant rarategat to Sr. Assistant County Attorney	Subtotal		_	
Tax Expenditures Revenues Dollars Spatialest - Community and Portal Add-on 52,520 - 52,520 1 FT Appraiser Technian 65,778 - 65,778 Subtotal 118,298 - 118,298 Non-Departmental Expenditures Revenues Net County Dollars Strategies for Recruitment and Retention of Employees 3,187,571 - 3,187,571		Jubiolai	100,002		
Spatialest - Community and Portal Add-on $52,520$ - $52,520$ 1 FT Appraiser Technian $65,778$ - $65,778$ Non-DepartmentalExpendituresRevenuesNet County DollarsStrategies for Recruitment and Retention of Employees $3,187,571$ - $3,187,571$	Tax		Expenditures	Revenues	-
1 FT Appraiser Technian $65,778$ - $65,778$ Subtotal118,298-118,298Non-DepartmentalExpendituresRevenuesNet County DollarsStrategies for Recruitment and Retention of Employees $3,187,571$ - $3,187,571$	Spatialest - Community and Portal Add-on		52,520	-	
Subtotal118,298-118,298Non-DepartmentalExpendituresRevenuesNet County DollarsStrategies for Recruitment and Retention of Employees3,187,571-3,187,571				_	
Non-DepartmentalExpendituresRevenuesNet County DollarsStrategies for Recruitment and Retention of Employees3,187,571-3,187,571	1. 6	Subtotal		_	
Non-Departmental Expenditures Revenues Dollars Strategies for Recruitment and Retention of Employees 3,187,571 - 3,187,571					
Strategies for Recruitment and Retention of Employees 3,187,571 - 3,187,571	Non-Departmental		Expenditures	Revenues	-
	Strategies for Recruitment and Retention of Employees		3,187.571	-	
		Subtotal		-	

Special Appropriations/Aging Services/Economic Development	Expenditures	Revenues	Net County
Special Appropriations/Aging Services/Economic Development	Expellultures	nevellues	Dollars
A. Bailey Legacy Foundation for Women - Legacy Mom-4-Mom Program	263,000	-	263,000
ABC of NC Child Development Center - Training for Front-Line Staff Providing Autism-Specific Services	50,000	-	50,000
Action4Equity - Winston-Salem Freedom School Summer Program for 50 Scholars	64,125	-	64,125
Addiction Recovery Care Association - Infrastructure Upfit	2,584,000	-	2,584,000
Agency for Families in Distress - Community Outreach	20,000	-	20,000
Arts Council - Operating Support	175,000	-	175,000
Aspire Youth and Family, Inc Kids At Work Program	27,086	-	27,086
Center for Creative Economy - Operating Support	25,000	-	25,000
Center for Creative Economy - Customized Curriculum Consultant	10,000	-	10,000
Children's Law Center - Operating Support	50,000	-	50,000
City Lights Ministry - Camp Heal Day Camp	50,000	-	50,000
<u>City of Winston-Salem</u> - Coordinated Entry Program to Address Homelessness	441,669	-	441,669
Crisis Control Ministry - Renovation of Kernersville Office	85,000	-	85,000
<u>Crossnore Communities for Children</u> - Youth Independent Living Program	100,000	-	100,000
<u>Downtown Winston-Salem Partnership</u> - Operating Support	20,000	-	20,000
Eliza's Helping Hands - District Court Mediation Services	15,000	-	15,000
Experiment in Self-Reliance - Operating Support	90,750	-	90,750
Experiment in Self-Reliance - IDA Program	75,000	-	75,000
Family Services, Inc New Domestic Violence Shelter	500,000	-	500,000
<u>Friendship Resource Center</u> - Food Pantry Operating Support	75,000	-	75,000
<u>HARRY Veterans Community Outreach Services</u> - Emergency Assistance and Supportive Services for Veterans	75,000	-	75,000
Healing Ministries - Mother's With Purpose Program Support	64,000	-	64,000
<u>Horizons Residential Care Center</u> - Construction of Two Six-Bed Homes	500,000	-	500,000
<u>Housing Authority of Winston-Salem</u> - Choice Neighborhoods Initiative	2,000,000	-	2,000,000
HUSTLE Winston-Salem - Business Marketing Program	150,000	-	150,000
Imprints Cares - Pediatric Parenting Connections	250,000	-	250,000
Kaleideum - Operating Support	275,000	-	275,000
Kernersville Chamber of Commerce - Operating Support	5,172	-	5,172
LEAD Girls of NC - Program Expansion for 30 Girls and Transportation Assistance	35,000	-	35,000
<u>Living is Finally Enjoyable W-S, Inc.</u> - House Purchase to Assist Homeless Families Transition from Homelessness	100,000	-	100,000
Memorial Industrial Community Development Corporation - Incubator and Community Farm at Horizons Park-Phase II	125,000	-	125,000
Miracles in Sight, Inc Capital Campaign	100,000	-	100,000
Morris Transportation LLC - Non-Emergency Medical Transportation Services	15,000	-	15,000
MUSE Winston-Salem - Capital Campaign	250,000	-	250,000
Neighborhood's Hands - Workforce Development Program Extension	150,000	-	150,000
Neighbors for Better Neighborhoods - Community Wellness and Violence Prevention Initiative	120,000	-	120,000
Old Salem - Field Trips for Title I Elementary Third Graders, Sound and Lighting Improvements, Staff Retention	125,000	-	125,000
Piedmont Triad Film Commission - Operating Support	35,000	-	35,000

Special Appropriations/Aging Services/Economic Development	Expenditures	Revenues	Net County Dollars
Reynolda House - Operating Support	75,000	-	75,000
RiverRun International Film Festival - Operating Support	15,000	-	15,000
S.G. Atkins Community Development Corporation - Staff Expansion for	200,000		200,000
Enterprise Center	200,000	-	200,000
Senior Services, Inc Meals-on-Wheels	400,000	-	400,000
Shepherd's Center of Greater Winston-Salem - Operating Support	40,000	-	40,000
Shepherd's Center of Kernersville - Operating Support	25,000	-	25,000
Smart Start of Forsyth County - Career Pathway Initiative	123,009	-	123,009
The Wells Center, Inc. for Women in Transition - Ray of Hope Project	200,000	-	200,000
The Winston-Salem Symphony - Family Concert Series	25,000	-	25,000
<u>Triad Cultural Arts, Inc.</u> - African American Heritage Collective	101,150	-	101,150
<u>Triad Restorative Justice</u> - Restorative Aggression Replacement Training	23,000	_	23,000
(RESTART) Program	25,000	_	23,000
<u>Union Community Development Corporation</u> - STEAM After-School	350,000	_	350,000
Achievement Program	000,000		000,000
<u>United Way of Forsyth County</u> - Continuum of Care (Formerly 10 Year Plan to	30,000	_	30,000
End Homelessness)	00,000		00,000
<u>United Way of Forsyth County</u> - Community Empowerment Center	500,000	-	500,000
<u>United Way of Forsyth County</u> - Partnership for Prosperity Initiative	50,000	-	50,000
Whole Man Ministries of NC, Inc Housing for Our Heroes Project	109,000	-	109,000
<u>Winston-Salem Black Chamber of Commerce</u> - Workforce Development	28,000	-	28,000
Winston-Salem Industries for the Blind - Facility Renovation	150,000	-	150,000
<u>Winston-Salem Permaculture Collective</u> - Help a Neighbor Plant a Fruit Tree Program	51,000	-	51,000
$\underline{\textbf{Winston-Salem Permaculture Collective}} \text{ - Community Composting Program}$	26,000	-	26,000
YMCA of Northwest North Carolina - REACH Center Capital Funding	500,000	-	500,000
Subtotal	12,115,961	-	12,115,961
Total for all Alternate Service Level Requests	51,189,753	5,632,952	45,556,801

Title of ASL: EMS Operations – 16 Additional EMTs and Two Ambulances

Expenditure	\$1,942,859
Revenue	\$ -
Net County Dollars	\$1,942,859

Description of Request:

Emergency Services is requesting funding for 16 additional Advanced EMT positions to provide advanced life support care. Advanced EMT's have additional training and can provide additional prehospital care. The request is to fund half in July 2024 and half in January 2025 and also includes two ambulances and equipment.

For every eight operational EMS positions, an ambulance is requested, as this number of staff allows the department to staff an additional truck 24 hours a day, seven days a week. Fulfilling this request would increase the level of care provided to citizens across the county. EMT's have been very beneficial to reduce Unit Hour Utilization however the level of care has been impacted. AEMT's will help provide initial advanced life support care and help keep paramedics on calls that are higher acuity and require more advanced interventions.

Increasing the number of AEMTs will allow the department to move forward with an advanced provider on every ambulance which will allow AEMTs to begin treatment and cancel responding paramedics so that paramedics are available to respond to higher acuity calls. The department believes this request will also result in a decrease in UHU and assist with maintaining a 90th percentile response time to Priority 1 calls. The department currently relies on voluntary overtime to meet EMS system demand which adds to the burnout rate.

Manager's Recommendation: Eight Advanced EMT positions and one ambulance included in FY25 Recommended Budget

Board Action: Eight Advanced EMT positions and one ambulance included in FY25 Adopted Budget

Title of ASL: EMS – Operations – 2 FT EMS Shift Supervisors

Expenditure	\$167,822
Revenue	\$ -
Net County Dollars	\$167,822

Description of Request:

The Emergency Services Department is requesting two additional EMS Shift Supervisors. These two additional supervisors would be placed on each night shift and would help reduce the span of control allowing for more oversight of inexperienced providers.

In FY24, two additional EMS Shift Supervisors were approved to help reduce the workload of current supervisors, who assume the additional workload on the night shifts. These two additional supervisors were placed on day shifts, as the days have traditionally had more providers and increased call volume. However, with improved recruitment and shift differential, the night shifts continue to be better staffed with high call volume as well.

The department has seen benefit in the addition of those supervisors and the increase of one additional EMS supervisor on each shift should result in the same benefits. This is in line with the County's goal to effectively manage systems and be a great place to work. The department is reducing the number of vacancies in EMS, which means an increase in providers in the field. More providers in the field results in a need for additional supervision.

Manager's Recommendation: No Recommendation

Title of ASL: EMS – Operations \$3 NREMT-P Incentive

Expenditure	\$867,960
Revenue	\$ -
Net County Dollars	\$867,960

Description of Request:

Emergency Services is requesting funds to provide a \$3 increase incentive to Paramedics holding the National Registry Emergency Medical Technician Paramedic credential. There are currently about 50 individuals holding the credential.

All qualifying positions include 106 Paramedic PCNs, 15 Supervisors, and four Training Officers at 2,184 hours per year; four staff at 2,080 hours per year; and eight part-time Paramedics at 1,000 hours per year. The department believes this will greatly impact recruitment attempts, as well as assist with the retention of staff. Because this certification takes time to acquire, actuals in the first year may be lower than the total requested amount.

Manager's Recommendation: No Recommendation

<u>Title of ASL</u>: EMS Operations – Training Chief

Expenditure	\$98,444
Revenue	\$ -
Net County Dollars	\$98,444

Description of Request:

Emergency Services is requesting to reclassify a vacant Training Officer position to a Training Chief position. This position will supervise Training officers and ensure continuity in training programs.

Manager's Recommendation: No Recommendation

Title of ASL: Fire - Suppression - Five Firefighter Positions and Response Vehicle with Equipment

Expenditure	\$483,261
Revenue	\$ -
Net County Dollars	\$483,261

Description of Request:

Emergency Services is requesting \$483,261 for five full time Firefighter positions and a response vehicle for a shift supervisor. During the recent fire services study, it was identified that volunteer fire departments do not have the correct levels of staffing as a result of declining volunteer membership as well as an increased call volume. To correct this issue, many volunteer departments are adding part-time staffing, however they cannot afford the large numbers of personnel that a fire scene or complex incident requires. The County 09 units have expanded to assist with supplementing the volunteer fire departments on complex incidents and to provide manpower on calls that require large amounts of manpower such as house fires, rescue calls, cardiac arrests, and other emergency events. This increase in manpower and addition of county resources has changed the deployment model to align with the stated goal of covering 80% of county residents within a 10-minute response time.

The addition of these five Firefighter positions will continue to align services provided by adding additional manpower to work towards meeting the goal of three identical response trucks with four personnel assigned to each. This request supports the methodical approach of building out the fire department support program to answer the request of the county volunteer fire departments for additional support due to a lack of personnel responding to incidents.

In all, this would strengthen the public safety aspect of Forsyth County fire service delivery without placing a burden on every fire tax district financially, as well as place high level fire personnel on scenes in enough time to assist in mitigating emergency incidents. This request would also allow the current shift supervisor position to move from a truck assignment to an assignment that would allow them to supervise their shift and triage fire investigations. Currently, the shift supervisor position is assigned to one of the three response trucks which makes it difficult to supervise their shift personnel on the remaining two response trucks located in different areas of the county. The influx of inexperienced personnel has also made it necessary to allow the Shift Captain to begin and supervise the initial stages of fire investigations and decide whether Fire Prevention needs to assume the investigative responsibilities. This is an expansion of previous staffing increases and would continue to build the fire resource program so that emergency incidents have adequate response personnel and county personnel are adequately supervised.

Manager's Recommendation: No Recommendation

<u>Title of ASL</u>: Fire Suppression – Fire Unit 209 and Air9 Single Vehicle Replacement

Net County Dollars	\$800,000
Expenditure Revenue	\$800,000

Description of Request:

Emergency Services is requesting \$800,000 for vehicle replacement. Unit 209 is a light rescue vehicle and Air9 carries a compressor, cascade system and extra SCBA bottles to assist on fire events. These vehicles are countywide resources and are both approaching end of life.

This request would allow both vehicles to be replaced with one larger vehicle that would include the air compressor and cascade system, so that Air9 can be removed from service. The addition of the cascade system requires a larger vehicle than the current 209 and must be custom built, which currently is about a two-year build time. While this is an FY25 request, if approved, the delivery of a vehicle is not likely until FY27 or FY28.

Manager's Recommendation: No Recommendation

<u>Title of ASL</u>: Fire Suppression – Supplemental Staffing Program Expansion

Net County Dollars	\$ -
Revenue	\$4,599,606
Expenditure	\$4,599,606

Description of Request:

As part of the FY23 Adopted Budget, County staff was directed to develop agenda items for the Board's consideration related to the County Fire Overlay District once the year-end reconciliation was completed with consideration including emergency vehicle purchases and enhanced efforts to promote volunteerism in the system. Additionally, due to increased revenue from sales taxes generated within the Fire Tax Districts and the County assuming responsibility for all fire dispatch calls, including those in the City of Winston-Salem, the Countywide Overlay Rate may no longer be necessary to fund the supplemental staffing program known as the 09 units.

After meeting with Volunteer Fire Department staff through the Chiefs Council, a survey was sent out to chiefs and board leadership at the Volunteer Fire Departments to ascertain how revenue from the Overlay District should be spent as well as determine if the rate should be reduced/eliminated. The survey generated a few options and one consensus request was to expand the supplemental staffing 09 program from 21 positions to 39 positions (18 new positions) and shift sales tax revenue, projected to be \$3,440,827 for FY25, to Volunteer Fire Departments.

Approval of this option would require an increase of the Overlay Tax rate from 0.39¢ to 3.47¢, for a total Countywide Overlay Rate revenue amount of \$4,599,606. If this is approved, given the disparity in the Fire Tax Districts, the County Manager suggests distributing the sales tax revenue equally across the 15 Fire Departments.

Manager's Recommendation: No Recommendation

Title of ASL: Fire Prevention – Fire Training Officer

Expenditure	\$185,829
Revenue	\$ -
Net County Dollars	\$185,829

Description of Request:

Emergency Services is requesting a Training Officer for Fire Prevention. This division previously had two Training Officers for its 29 staff members. The department believes there is a need for another Training Officer to help maintain its Records Management System and also provide assistance to the county Volunteer Fire Departments.

The RMS is not being utilized to its full potential and there is a need for someone who can visit the VFDs on-site to help them set up their systems and provide training as the Fire Division and the VFDs are required to send their fire and EMS reports to state and federal authorities.

This position would be responsible for ensuring the accuracy and timeliness of the reports being submitted and is a vital role that will enhance the department by delivering hands-on training to new employees. Due to their lack of experience, it is essential to provide practical training to help them succeed.

RMS aims to assist with inspection data required by the Department of Insurance for VFD inspections. Accurate data helps maintain or improve insurance rates, providing cost savings to citizens in their home and business owner's insurance. This aligns with the county goal to manage all systems effectively.

Manager's Recommendation: No Recommendation

<u>Title of ASL</u>: Fire Prevention – Deputy Fire Marshal Position

Expenditure	\$197,411
Revenue	\$ -
Net County Dollars	\$197,411

Description of Request:

Emergency Services is requesting a Deputy Fire Marshal position due to an increase in workload throughout the Fire division. Forsyth County had a Deputy Fire Marshall several years ago until that position's duties were absorbed by the Fire Marshal and fire prevention staff when Fire and Emergency Medical Services merged. This position would address and enhance the division's leadership span of control. The recommended span of control is typically one supervisor to five employees, as outlined in the FEMA Incident Command System and other relevant leadership manuals. As of now, the Fire Marshal supervises five prevention staff, one fire operations manager, and one training officer and acts as a liaison for sixteen Fire Chiefs at the Volunteer Fire Departments.

This position would manage the day-to-day operation of the Fire Prevention division which will improve customer service by reducing current employees' workload, allowing them to focus more on serving each customer effectively. This would also help prevent employee burnout. Moreover, having a dedicated staff member in this position would enable the Fire Marshal to focus more on serving the county's fire chiefs. Additionally, with this new hire, the department could prioritize completing a community risk analysis plan and a community risk reduction plan, ultimately making the county safer.

As referenced above, the workload has significantly increased for Fire Prevention and the division has been experiencing a high turnover rate of 80% in the past five years. During this same timeframe, there has been a 59% increase in plan reviews, a 9% increase in inspections, and a 14% increase in investigations.

Manager's Recommendation: No Recommendation

Title of ASL: 11 JIIT Deputies

Expenditure	\$1,112,469
Revenue	\$ -
Net County Dollars	\$1,112,469

Description of Request:

The Sheriff's Office is requesting 11 Full-time sworn law enforcement positions to continue and enhance the Juvenile Intervention and Investigation Team (JIIT) program, which is currently funded with ARPA funds.

With large merit increases and unexpected mid-year market adjustments, as well as beginning earlier than planned, ARPA funding will run out around the end of the current fiscal year.

The Sheriff's Office believes the JIIT team is making a substantial difference in curbing youth violence, making Forsyth County safer, with benefits of efforts still yet to come.

Manager's Recommendation: No Recommendation

Board Action: BOCC funded with \$330,000 and elimination of ten vacant Detention Officer positions

Title of ASL: Crime Analyst PT to FT

Expenditure	\$52,130
Revenue	\$ -
Net County Dollars	\$52,130

Description of Request:

This request will move one current part-time crime analyst position to full-time with benefits. This upgrade will expand the hours of the Real Time Intelligence Center (RTIC) beyond Monday through Friday, 8-5, enhancing the crime fighting abilities of the FCSO. Specifically, this position will provide coverage from 2:00 p.m. to midnight.

In 2019, the Forsyth County Sheriff's Office formed the Real Time Intelligence Center (RTIC). The RTIC follows established guidelines for the collection, dissemination, retention and disposition of criminal intelligence. The RTIC provides the agency with relevant, instantaneous information allowing for advanced detection, increased situational awareness, rapid communication, and efficient responses to crime. Information gathered through an expanding range of technologies is analyzed and translated into efficient and effective operational intelligence capable of protecting deputies and the community in a proactive versus reactive approach to public safety.

This position is one of seven (7) positions currently assigned to the RTIC. There is one FT Corporal, two FT Real Time Intelligence Coordinators, one FT Sergeant, one FT Detention Corporal, one FT Crime Analyst, and one PT Crime Analyst. Total position costs in FY24 were \$513,828.

Manager's Recommendation: No Recommendation

Title of ASL: Detention Retention Plan

Net County Dollars	\$253,800
Revenue	\$ -
Expenditure	\$253,800

Description of Request:

This is a targeted strategy for retention of certified Detention Officers in the Law Enforcement Detention Center.

First, the Sheriff's Office is requesting to enhance an incentive for detention officers to assist with the Special Response Team (SRT) that helps keep the Detention facility safe and secure. Currently, the incentive for Detention Officers to assist with the SRT is \$30 per pay period. The Sheriff's Office proposes to increase this incentive to \$60 per pay period, at a cost to the County of \$31,000.

Second, to ease personal safety concerns and fears, the Sheriff's Office is requesting to equip additional detention officers with tasers. This would be an increase of 25 tasers at \$72,800.

Lastly, the Sheriff's Office requests to extend the \$5,000 Sign-on bonus for Detention Officers. The total cost for this request is \$253,800.

Manager's Recommendation: No Recommendation

<u>Title of ASL</u>: Enhanced FCSO Training

Expenditure	\$441,972
Revenue	\$ -
Net County Dollars	\$441,972

Description of Request:

The Sheriff's Office is requesting the following strategies to enhance training opportunities:

One Full-time Sergeant position to oversee the new in-house law enforcement training and certified detention training programs in Forsyth County. The new in-house BLET and DOCC programs have been a tremendous success in augmenting the FTCC program, but it is not sustainable without an additional position.

One Full-time 911 Communications training officer to ensure the effective functioning of emergency response services. This position would play a crucial role in enhancing the skills, knowledge, and overall preparedness of telecommunicators who the first point of contact in emergency situations.

Increase funds in the Training Division for business travel and training. This would include training and conference registrations, per diem, accommodations, etc.

Manager's Recommendation: No Recommendation

Title of ASL: 22 FT Deputies for Court Security

Net County Dollars	\$2,091,170
Revenue	\$ -
Expenditure	\$2,091,170

Description of Request:

The Sheriff's Office is requesting 22 Full-time sworn law enforcement positions at the Forsyth County Courthouse to assume responsibility for security services from the current private security firm.

The private security personnel are primarily civilians with no powers of arrest nor the authority to legally detain individuals for a myriad of reasons, i.e. illegal activity, disturbances, affrays, etc.

In addition, a new Superior Court was established in 2023 in Forsyth County, which requires between two and four deputies to staff, though no additional staffing was added at the time.

Manager's Recommendation: No Recommendation

<u>Title of ASL</u>: Sworn Recruitment Strategy

Expenditure	\$467,450
Revenue	\$ -
Net County Dollars	\$467,450

Description of Request:

The Sheriff's Office is requesting funds to assist with recruiting for sworn positions, including the creation of 15 BLET Cadet positions (PCNs) (\$442,450) and adding a signing bonus for new sworn hires (\$25,000).

Filling vacancies and future vacancies must involve a sound recruitment strategy, to avoid a perpetually high vacancy level. A high vacancy rate negatively impacts response and service levels and increases workloads for employees. Before a new hire can become a fully functioning deputy who can be "released", it takes five months to complete BLET training and over two months to complete FTO training. The Sheriff's Office believes the addition of 15 PCNs would allow the Sherrif's Office to plan for trainees and vacancies and ideally decrease the time it takes to hire candidates.

Secondly, the Sheriff's Office is losing employees and applicants to the City of Winston-Salem due to the Winston-Salem Police Department's \$5,000 signing bonus, which is paid entirely up front. The Sheriff's Office requests funds to equally match the WSPD's signing bonus, for sworn and lateral new hires.

The total cost of this request is \$467,450.

Manager's Recommendation: No Recommendation

Title of ASL: Rural Hall Corporal

Expenditure	\$ 175,910	
Revenue	\$133,815	
Net County Dollars	\$ 42,095	

Description of Request:

The Sheriff's Office is requesting the addition of one full-time deputy position to assist with the current case load in Rural Hall. The Sheriff's Office proposes to use \$60,700 of Forfeiture Funds for the position's first year equipment costs while the Town would pay \$73,115. Currently, there are three deputies who provide coverage 11 am to 11 pm, 7 days a week. The Town of Rural Hall would like to increase the number of deputies by one to get close to 24-hour law enforcement coverage.

Manager's Recommendation: No Recommendation

Board Action: BOCC approved new position

Title of ASL: Fiscal Analyst

Net County Dollars	\$50,382
Revenue	\$41,222
Expenditure	\$91,604

Description of Request:

Social Services is requesting the addition of one Fiscal Analyst. This position will be responsible for contract completion, maintaining and monitoring the spending trends of these contracts. The tasks are currently completed by a Fiscal Supervisor, who is also responsible for the oversight of NEMT payments and reimbursements, Protective Payee program and Foster Care payroll and reimbursement.

There has been a 91% increase in Foster Care and other contracts over the past three fiscal years. Due to this increase in volume, a dedicated position to issue, manage and amend contracts is now necessary.

Positions Requested	Amount Requested	Fed/State Reimbursement	Total County Cost
Fiscal Analyst	\$91,604	\$41,222	\$50,382

Manager's Recommendation: No Recommendation

Title of ASL: Office Administrator

Net County Dollars	\$45,045
Revenue	\$36,855
Expenditure	\$81,900

Description of Request:

Social Services is requesting the addition of one FT Office Administrator. This position will be responsible for internal oversight of Data Dashboard reporting, leading the agency safety team and building inspections, coordinating quarterly bed bug inspections, overseeing RiseVision throughout the agency, coordinate with other departments or community agencies for utilization of the DSS building and updating and monitoring the agency threat assessment tool and policy.

The removal of the BPA to HHS and the transition of the Safety Coordinator to HR has created a lot of job duties and functionalities within the agency to be delayed or not handled.

Positions Requested	Amount Requested	Fed/State	Total County
		Reimbursement	Cost
Office Administrator	\$81,900	\$36,855	\$45,045

Manager's Recommendation: No Recommendation

Board Action: No Recommendation

Title of ASL: Intern Positions

Expenditure	\$45,180
Revenue	\$15,813
Net County Dollars	\$29,367

Description of Request:

Social Services is requesting the addition of two PT interns. These positions will be used to recruit qualified interns near completion of MSW programs with Internship requirements through paid internship opportunities. These staff are qualified to complete the work required with supportive supervision for an educational setting. The work they complete will offset the work needing to be completed by existing full-time staff, allowing these positions to be of assistance to existing staff and retention plans.

- The program offers Pre-service training to students, so that they are capable of working caseloads (of modified size) while they are in their internship period.
- Minimum of 900 hours of internship (204 days/week)
- Activities that they complete are reimbursable to the County at an average rate of 35%.

Positions Requested	Amount Requested	Fed/State Reimbursement	Total County Cost
Intern (2) – for Child Welfare SW, MSW Candidates only)	\$45,180	\$15,81	\$29,367

Manager's Recommendation: No Recommendation

Title of ASL: Food and Nutrition Services – Fifteen positions

Expenditure	\$1,047,851
Revenue	\$589,902
Net County Dollars	\$457,949

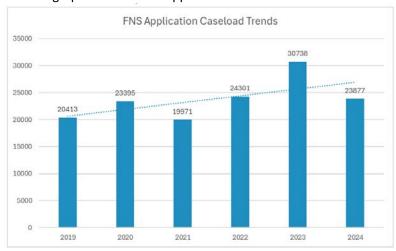
Description of Request:

Social Services is requesting the addition of fifteen full time positions in Food and Nutrition Services. Positions requested includes one Supervisor, two Lead Workers, six Recertification Workers, and two Program Integrity Workers.

Food and Nutrition Services has experienced a 66% increase in applications and a 32% increase in recertifications since 2019 with no increases in Staff.

Division	Positions Requested	Amount Requested	Fed/State Reimbursement	Total County Cost
Economic Services	Income Maintenance Caseworker II (10) FNS	\$685,729	\$342,865	\$342,864
Economic Services	Income Maintenance Caseworker III (2) FNS	\$141,968	\$70,984	\$70,984
Economic Services	Income Maintenance Supervisors (1) FNS	\$88,202	\$44,101	\$44,101
Economic Services	Income Maintenance Caseworker III (Program Integrity) (2)	\$131,952	\$131,952	\$0
	Total	\$1,047,851	\$589,902	457,949

Currently, there are 22 full time employees in FNS applications and 29 full time employees in Food and Nutrition Services recertification. The graph below shows application caseload trends.



Manager's Recommendation: 8 IMCW II positions, 1 IMCW III (Lead) position, and 2 IMCW III (Program Integrity) positions included in FY25 Recommended Budget

Board Action: 8 IMCW II positions, 1 IMCW III (Lead) position, and 2 IMCW III (Program Integrity) positions included in FY25 Recommended Budget

Title of ASL: FCDSS Adult Day Care/Day Health Funding Supplement

Net County Dollars	\$83,623	
Expenditure	\$83,623	
Revenue	\$ -	

Description of Request:

Annually, FCDSS receives an allocation of funds from NCDSS to provide Adult Daycare and Adult Day Health (ADC/ADH) services to older adults in Forsyth County. These funds are used to support our clients who participate in Sr. Services ADC/ADH programs and Mt. Zion's ADC program.

In past years, the funding for this service has been expended prior to the end of the fiscal year, and both providers have graciously continued to serve FCDSS ADC/ADH clients using benevolence funds and/or alternate funding sources. However, due to an increase in the daily ADC/ADH rates prior to the start of FY24 the funding for FCDSS clients for these services was expended prior to 6 months into the current FY. It is anticipated that the state funding of this service and the ADC/ADH daily rate will remain the same in FY25, creating another funding shortfall of more than 50% of the cost of this service.

If the ADC/ADH services are not funded/provided, it will place FCDSS clients at serious risk of premature facility placement and jeopardize the employment of their caregivers as this service provides this support for both. To avoid this serious impact on these residents of Forsyth County and to address this shortfall an amount equal to 50% of the funding shortfall is being requested in county dollars with the hope that the ADC/ADH providers (Sr. Services/Mt. Zion) will be able to support the remaining half of this shortfall amount. It is anticipated that state funding for ADC/ADH will be \$155,753 for FY25 and the actual cost to continue to serve the existing FCDSS ADC/ADH clients will be \$323,000 creating a shortfall in funding of \$167,247.

This request is for 50% of this shortfall for a total of \$83,623.

ADC/ADH Service Cost	ADC/ADH State Allocation	Anticipated Service Funding Shortfall	Couty ADC/ADH Funding Supplement ASL Request (50%)
\$323,000	\$155,753	\$167,247	\$83,623.50

Manager's Recommendation: No Recommendation

SOCIAL SERVICES

Title of ASL: Social Worker (SAIH)

Expenditure	\$78,531
Revenue	\$27,486
Net County Dollars	\$ 51,045

Description of Request:

Background: During recent fiscal years the average number of Special Assistance In-Home referrals has averaged 1-2 per month. During FY24 there has been a significant increase in the number of SAIH referrals with a notable surge occurring following the start of Medicaid expansion on December 1, 2023 (refer to chart below).

Fiscal Year	Average # SAIH Referrals
FY22	1/month
FY23	2/month
FY24 (July- November)	3/month
FY24 (December – February)	10/month

The Adult Services Division has two FTEs assigned to the SAIH program and the total number of SAIH cases has increased from 42 in July 2023 to 51 at the end of February 2024 w/an average caseload of 25/FTE and 15 pending applications. The state recommended caseload for SAIH is 25-30. If the current application trend continues it is projected that the average caseload/FTE will exceed the state recommended size before the end of FY24.

Position Requested	Amount Requested	Fed/State Reimbursement	Total County Cost
Social Worker (SAIH)	78,531	\$27,486	\$51,045

Manager's Recommendation: No Recommendation

SOCIAL SERVICES

Title of ASL: Sr. Social Worker – Guardianship

Expenditure	\$87,907
Revenue	\$30,767
Net County Dollars	\$57,140

Description of Request:

During the last 4 fiscal years (including the current FY), the average monthly total of Adult Guardianship clients has remained stable at 215+ adults. However, the complexity of casework and the corresponding time needed for these case management activities for AGS clients in crisis has increased significantly (in both scope and number). Consequently, due to the increasing volume of crisis events and expanding complexity of case management issues, the amount of time to provide adequate support for Adult Guardianship clients has necessitated the need for increased staffing.

This position, if approved, will serve a dual purpose of serving a limited AGS caseload and serving as a crisis-resolution resource specialist for both Adult Guardianship units. It is to be noted that increased case management activities for AGS clients in crisis include but are not limited to: de-escalation of risk factors, safety plan development with direct-care providers, placement search activities, regular hospital staffing and discharge planning, Partners (LME/MCO) coordination activities (MH services and placement), and crisis case documentation. The addition of this position will enable FCDSS to remain compliant with General Statute 35A and state policies directing the work of public disinterested agent guardians of the person.

Positions Requested	Amount Requested	Fed/State	Total County
		Reimbursement	Cost
Hearing Officer (Sr. IMCW)	\$87,907	\$30,767	\$57,140

Manager's Recommendation: No Recommendation

SOCIAL SERVICES

Title of ASL: Hearing Officer (Sr. IMCW)

Expenditure	\$70,987
Revenue	\$53,240
Net County Dollars	\$17,747

Description of Request:

Social Services is requesting the addition of one FT Hearing Officer position. Currently, there is one Hearing Officer for all the eligibility programs offered by DSS. The increase in applications due to the implementation of Medicaid Expansion has caused numbers to skyrocket. Each applicant has the right to a hearing if a denial is received or there is any question of improper benefits being received.

In December 2023, there were 2,855 total Medicaid applications taken compared to 1,665 in December 2022 which is a 71.5% increase. As of January 18, 2024, there were 2,083 applications taken which surpassed the total of 1,841 for the entire month of January 2023.

Due to this increase in the number of applications the probability of hearing is expected to increase as well. The one Hearing Officer in place now cannot adequately meet the Federal & State requirement that all Medicaid hearings must be requested in 5 days.

Positions Requested	Amount Requested	Fed/State Reimbursement	Total County Cost
Hearing Officer (Sr. IMCW)	\$70,987	\$53,240	\$17,747

Manager's Recommendation: Position included in FY25 Recommended Budget

Board Action: Position included in FY25 Adopted Budget

PUBLIC HEALTH

<u>Title of ASL</u>: Personal Health and Clinical Services Staffing Adjustments

Expenditure	\$478,324
Revenue	\$ -
Net County Dollars	\$478,324

Description of Request:

Public Health is requesting several staffing adjustments for the Personal Health and Clinical Services division to improve patient care and operational efficiency.

The department is requesting to convert six temporary positions to permanent roles, particularly for vaccination administration and clinic support, to ensure continuity and enable full-time nursing staff to focus on essential tasks. Additionally, the department is requesting a Nurse Practitioner to treat patients in the TB clinic and support nursing staff. Currently, the nurse needing provider support must request assistance from other providers in the STI clinic. Given the increased volume of work associated with TB case management in the county, having a dedicated provider would better support the nurses in the clinic.

The department is also requesting a Licensed Practical Nurse and the integration of medical assistants into clinic operations to streamline patient flow, enhance support for specialized clinics, and alleviate nursing tasks, ultimately maximizing patient care and operational effectiveness.

Manager's Recommendation: Nurse Practitioner included in FY25 Recommended Budget

Board Action: Nurse Practitioner included in FY25 Adopted Budget

<u>Title of ASL</u>: School Nurse Program Enhancements

Expenditure	\$833,174
Revenue	\$ -
Net County Dollars	\$833,174

Description of Request:

Public Health is requesting several enhancements to the School Nursing program including additional nurses and Licensed Practical Nurses.

The National recommendation for school nurse ratios is one nurse to one school or 1 nurse to 750 students. The current Forsyth County non-EC school nurse ratios are 1 nurse to 3 schools and 1 nurse to 1,900 students (All EC schools have one nurse assigned). At the end of this school year (2023-24) five temporary traditional nursing positions created by WSFCS, using ESSR funds, will no longer be funded. As a result, the FCDPH School Health program will be responsible for eight additional schools beginning next school year (2024-2025). This request would absorb these five nurse positions that will no longer be funded with ESSR funds.

Additionally, Public Health has piloted the use of LPN's in the school setting as School Nurse Extenders. This allowed the four PHN III positions who are responsible for the direct supervision of 6-10 school nurses to be able to have three days per week availability to their direct reports. The NC Board of Nursing does require a Registered Nurse to have direct oversight of the LPN's practice. The current RN to LPN ratio is 1:1, which will remain the same with the addition of six LPN positions. The addition of these new positions will allow for all school aged children attending public school in Forsyth County to have direct access to a school nurse onsite two to three days per week consistently to improve student school attendance, student academic outcomes, and the overall health of students and school staff.

Manager's Recommendation: No Recommendation

Board Action: BOCC Approved Addition of Five School Health Nurses

FORSYTH TECHNICAL COMMUNITY COLLEGE

Title of ASL: Trailblazer Promise

Expenditure	\$2,720,000
Revenue	\$ -
Net County Dollars	\$2,720,000

Description of Request:

Forsyth Technical Community College has offered a free college initiative since 2021 using a variety of funding sources, catalyzed by the Governor's Longleaf Commitment Program which has provided one year of college at Forsyth Technical Community College entirely free to all North Carolina high school graduates.

This request for the Trailblazer Promise seeks to make permanent the ability for all North Carolina high school graduating seniors to attend Forsyth Technical Community College through program completion entirely free of charge.

The College is requesting \$2,720,000 to fund the Trailblazer Promise for Fiscal Year 2025, \$2,800,000 to fund the Trailblazer Promise for Fiscal Year 2026, and \$1,440,000 to fund the Trailblazer Promise for Fiscal Year 2027. The Fiscal Year 2025 request (\$2,720,000) would pay for the second year of college for students graduating from high school in 2023 and the first year of college for students graduating from high school in 2024. The Fiscal Year 2026 request (\$2,800,000) would pay for the second year of college for students graduating from high school in 2024 and the first year of college for students graduating from high school in 2025. Finally, the Fiscal Year 2027 request (\$1,440,000) would pay for the second year of college for students graduating from high school in 2025.

Manager's Recommendation: No Recommendation

WINSTON-SALEM/FORSYTH COUNTY SCHOOLS

Title of ASL: Difference Between Requested and Recommended Budget for WSFCS

Revenue Net County Dollars	\$ - \$13,450,601
Expenditure	\$13,450,601 \$ -

Description of Request:

The Fiscal Year 2024-2025 request from the Winston-Salem/Forsyth County Schools totaled \$189,846,020, including \$184,144,565 for Current Expense and \$5,701,456 for Capital Outlay. This request includes:

Increase to Match State 4% Raise	1,633,884
Increase in Taxes and Benefits Associated with 4% Raise	561,076
Increase in Taxes and Benefits Due to Change in Rate	295,670
Additional 2% Pay for Classified Staff	500,000
Bus/School Radio Upgrade	1,706,805
Computer Refresh for Students and Staff	4,143,716
Additional Teacher Supplements	5,000,000
Master's Degree Supplement	1,000,000
Addition of 5 Nurses and 10 Social Workers	1,200,000
Pre-K Education	1,342,680
Custodial Services	2,764,205
	20,148,036

The Fiscal Year 2024-2025 Recommended Budget for Winston-Salem/Forsyth County Schools includes \$175,795,420, including \$170,093,964 for Current Expense and \$5,701,456 for Capital Outlay. The increase in funding provides for the increased cost of pay, taxes and benefits due to the State as well as the increase in pay for classified staff and the bus/school radio upgrade. In addition to these increases, the funding in the Fiscal Year 2024-2025 Recommended Budget also provides \$2,000,000 for computer refresh, with the suggestion that WSFCS use their fund balance for the remainder of that request.

The increased funding does not provide funding for additional teacher supplements, the Master's Degree supplement, the additional nurses and social workers, the Pre-K classrooms, or the increase for custodial services.

Manager's Recommendation: No Recommendation

Board Action: BOCC approved additional funding of \$1,645,716 for WSFCS; Funding for five nurses was approved in Public Health's Adopted Budget.

N.C. COOPERATIVE EXTENSION SERVICE - SOIL & WATER

Title of ASL: Shift Soil and Water Conservationist Position from PT to FT

Expenditure	\$37,222		
Revenue	\$ -		
Net County Dollars	\$37,222		

Description of Request:

The Forsyth County Soil and Water Conservation District Board of Supervisors is requesting to shift the part-time Soil and Water Conservationist position to a full-time position. Currently there is one full-time and one part-time position to address urban homeowners, businesses, and farmers concerned about various conservation practices and potentially damaging issues. The current full-time Soil and Water Conservationist is about to retire making it imperative that a well-trained, educated full-time employee is ready to continue the work to ensure a smooth transition with no interruption to service.

Manager's Recommendation: No Recommendation

Board Action: BOCC Approved Conversion of PT to FT

LIBRARY

<u>Title of ASL</u>: Part-Time Security Guard

Expenditure	\$38,932		
Revenue	\$ -		
Net County Dollars	\$38,932		

Description of Request:

The Library Department is requesting \$38,932 to fund a part-time security guard to address gaps of security support and offer additional support in locations when there are absences with the County's contracted security company.

Allied Security provides evening and weekend guards at the Central Library and nine branch locations, which is where more security is needed. Many times over the past years, there have been reports from staff that the assigned guard has called out, leaving them without security for the evening or weekend shift. Allied Security does try to replace the guards, but it often doesn't happen, impacting efforts to create a safe environment in the library for all staff and customers. The Library would like this position to float to all branch locations and fill in when there are absences and offer added support when needed.

Manager's Recommendation: No Recommendation

PARKS AND RECREATION

Title of ASL: New Reservation System for Parks & Recreation Administration

Net County Dollars	\$40,000		
Expenditure	\$40,000		
Revenue	\$ -		

Description of Request:

Parks and Recreation is requesting \$40,000 for the acquisition and implementation of a new, modern facility reservation system. The current system is outdated, requires extensive human intervention to validate data, and lacks features such as online payment processing, reservations calendar, and facility reservation reporting.

The new system would streamline the reservation process, improve customer service, and is expected to increase occupancy and revenue, ultimately covering the initial investment and annual fees. There will be ongoing costs associated with software maintenance, potential subscription fees, periodic updates or upgrades, and training for staff on the new system.

Manager's Recommendation: No Recommendation

PARKS AND RECREATION

<u>Title of ASL</u>: Agricultural Park Trails and Local Water and Conservation Fund Property Conversion Recreational Element

Net County Dollars	\$1,875,000		
Expenditure	\$1,875,000		
Revenue	\$ -		

Description of Request:

Trails at the Forsyth County Agricultural Park are elements included in the conceptual master plan for the site. Trails will enhance the future use of the facilities during future agricultural events held at the site. Trails will be designed for the portion of property north of the existing railroad tracks.

Proceeds from the sale of the property at Kaleideum North allowed for the purchase of a conversion property adjacent to the Forsyth County Agricultural Park property along Doral Drive in Tobaccoville. As a stipulation of the conversion of the property to an LWCF property, the NEW property must have a recreational element established within three years of the date of the conversion.

The Forsyth County Parks & Recreation department recommended the following budget for this request:

Recreational elements include:

- (1) design fees / surveying / permitting \$131K (7%)
- (2) contingency \$56K (3%)
- (3) placement a gate at the entrance, off the FC Agricultural Park entrance road. \$75K.
- (4) installation of a paved parking area for approximately 20 vehicles with associated trail connections, \$250K.
- (5) construction of a natural surfaced pedestrian loop trail 10' wide and approximately 2,500 feet in length on the LWCF conversion property, with connection points for future trails on the FC Ag Park property. \$350K.
- (6) installation of a 0.5 acre +/- demonstration/teaching garden in conjunction with NC Cooperative Extension. **\$50K**
- (7) construction of natural surfaced trails, 8'-10' wide, north of the existing railroad tracks, approximately 12,000 linear feet in length. **\$963K**

Manager's Recommendation: No Recommendation

PARKS AND RECREATION

Title of ASL: Improvements to the Tanglewood Park Yadkin River Access

Expenditure	\$175,000		
Revenue	\$ -		
Net County Dollars	\$175,000		

Description of Request:

The Yadkin River State Trail system is a 163-mile paddle trail with multiple put in and take out locations along the trail length. Forsyth County has two river access points – 421 River Park and Tanglewood Park. Improvements to the Tanglewood Park Yadkin River access point will allow for safer and better access to one of the largest natural resources in Forsyth County.

Features of the plan include:

- Design fees/permitting \$15,000
- Contingency \$10,000
- Placing an automatic gate at the entrance, off Highway 158, that will be opened and closed automatically, providing a more secure site - \$40,000
- Installation of pavement in the parking area, installation of concrete steps from the parking area down to the access point, enlargement of the access point, construction of a concrete ramp and steps down to the water's elevation handrails and signage -\$100,000
- Removing view obstructing brush and small trees along approximately 120 feet of the bank at the wetland - \$10,000

Improvements to the Tanglewood Park Yadkin River access point are greatly needed. Only minor superficial repairs have been made to this access point since its creation over 30 years ago. Currently, the site poses some challenges, with the need for steps from the parking area down to the river elevation. Enlarging the site will provide better visibility of the site, allow easier put in and take out for paddlers, and increase the overall safety for all users.

Manager's Recommendation: No Recommendation

COMMUNITY AND ECONOMIC DEVELOPMENT

Title of ASL: Greater Winston-Salem, Inc. Economic Development Analyst

Net County Dollars	\$77,745		
Revenue	\$ -		
Expenditure	\$77,745		

Description of Request:

Greater Winston-Salem, Inc. is requesting additional funds in the amount of \$77,745 to employ an Economic Development Analyst whose role would be to support the intake and management of economic development projects. The additional capacity would improve GWSI's ability to respond to all project inquiries and to provide the highest quality, personalized project experience to clients and partners. It would also allow GWSI to generate additional leads in specified target industries (biotech, advanced manufacturing, aviation).

The funding would pay for the position as well as travel and attendance at several recruitment events including Consultant Connect Summit, ARVO Ophthalmology Conference, Natural Products Expo West, NextGenTalks: BioTech, Site Selector's Guild, Aviation Week MRO America.

Manager's Recommendation: No Recommendation

Board Action: \$50,000 approved to use to contract for this service

<u>Title of ASL</u>: Security Enhancements

Net County Dollars	\$225,314		
Revenue	\$104,146		
Expenditure	\$329,460		

Description of Request:

General Services is proposing to relocate three private security positions currently stationed at the Forsyth County Court House (FCCH) to the Health and Human Services (HHS) campus and elsewhere within the County.

In this proposal, the three positions in the FCCH would be filled by Sheriff's Deputies instead of Allied security staff. This approach is in alignment with the recommended model (5) in the 2023 Courthouse and Detention Staffing and Development Study.

While the Sheriff's Office has requested to increase the number of deputies at the FCCH by 22 in a separate Alternate Service Level request, this request from General Services only focuses on the three security positions previously held by Allied Certified Private Officers (CPOs). By transferring these three positions from private CPOs to Forsyth County Sheriff's Deputies, the Forsyth County Sheriff's Office (FCSO) would assume all law enforcement responsibilities within the FCCH including, but not limited to, enhanced screening of the public (magnetometer wand and searches), common area patrols, responding to all calls for service, etc. Allied guards would be solely responsible for monitoring the three screening stations for visitor entry and monitoring applicable cameras.

By relocating the three Allied CPO positions to other areas of the County, General Services proposes to eliminate three full-time guard positions at an FY25 rate of \$16.69/hr. These three guard positions are frequently vacant and the higher-level security CPO positions are of greater need at the HHS campus. This reduction of guard positions would decrease the Allied Security contract by \$104,146 and will offset the increased amount for the Sheriff Deputy positions.

Manager's Recommendation: No Recommendation

Board Action: BOCC approved \$94,200 to enhance security contract at Health and Human Services Campus

ATTORNEY

<u>Title of ASL</u>: Senior Assistant County Attorney

Revenue	\$ -	
Net County Dollars	\$135,392	

Description of Request:

The County Attorney is requesting to change a vacant DSS Paralegal position to a Senior Assistant County Attorney position to address different areas of need. This position would require at least five years of North Carolina local government experience, preferably in litigation and would establish a 3-step career ladder for employees, comparable to like-sized local governments. Winston-Salem, Guilford County, and Durham County all have three levels of attorney positions below the City or County Attorney.

During the pandemic, a paralegal position was left vacant in DSS. Because of better organization and closer supervision, there is no longer a need for five paralegals in the DSS division. In the past year, in anticipation of this position change being granted, the Attorney's Office has assumed additional work approving insurance requirements for contracts and oversight of outside legal counsel, which had been handled by Risk Management. The County Attorney also now reviews all bidding packages submitted to City-County Purchasing to ensure that County departments follow Board bidding policies. Without additional legal staffing, the County Attorney believes this work is not sustainable.

Manager's Recommendation: Position not included in FY25 Recommended Budget

TAX ADMINISTRATION

Title of ASL: Spatialist

Net County Dollars	\$52,520			
Revenue	\$ -			
Expenditure	\$52,520			

Description of Request:

Tax Administration is requesting funds for an additional component to a software application it currently has a subscription for called Spatialist. This software specializes in bringing real estate data into a user-friendly online platform that provides transparency and data visualization to the public. Spatialist also offers many targeted applications. "Property Portal" will be the new display of property record data. Tax Administration seeks to add the applications of "Community" and "Comper for Citizens". Community allows consumers to search and summarize appraisal data by Area, Type, or Time. Deed, Permit, and Tax bill data is also made available. Sales trends can also be observed. Comper for Citizens allows for an efficient way to search for subject properties with highly customizable search criteria while also reviewing sales to determine suitability of value and select/understand comparable sales.

These two products will assist the public to understand the basis for the increase in property values anticipated with the 2025 reappraisal. The adoption of these applications will remove the need to support the Tax Parcel Viewer and the Sales App.

Manager's Recommendation: No Recommendation

TAX ADMINISTRATION

<u>Title of ASL</u>: Full-Time Appraiser Technician position

Expenditure	\$65,778		
Revenue	\$ -		
Net County Dollars	\$65,778		

Description of Request:

Tax is requesting funding for one full time Appraiser Technician position, which will assist the department with the 2025 revaluation. Over the last several years, the Tax office has experienced significant turnover in appraisal staff.

The Tax Office has developed a strategy to prepare for the 2025 revaluation that includes a contract with Vincent Valuation that is included in the Manager's Recommended Budget. This contract provides personnel for the reappraisal work as vacancies occur. Additionally, Tax has hired two part-time employees who retired from the County to assist with the revaluation.

The addition of the Appraiser Technician is the last step in a three-part solution to complete the 2025 revaluation to meet the required goal and statutory deadlines. This request includes salary, benefits, and equipment.

Manager's Recommendation: No Recommendation

Title of ASL: Strategies for Forsyth County Retention/Recruitment

Net County Dollars	\$3,187,571			
Revenue	\$0			
Expenditure	\$3,187,571			

Description of Request:

Human Resources is requesting the following strategies to improve the retention and recruitment of Forsyth County employees. The County continues to experience vacancies and high turnover rates in some areas. To address this problem and to improve employee morale, the following strategies are proposed for county-wide implementation.

The following strategies can be applied individually or combined as needed.

5% 401K Contribution for All Eligible Employees		\$ 2,607,705
Wellness Days (2)		\$ 206,078
Juneteenth Holiday		\$ 103,039
6 weeks Paid Parental Leave		\$ 98,060
Longevity Bonus		\$ 172,689
Service Credit for Leave Accruals		\$ -
	Total	\$ 3,187,571

Manager's Recommendation: No Recommendation

Title of ASL: The A. Bailey Legacy Foundation for Women

Net County Dollars	\$263,000
Revenue	\$ -
Expenditure	\$263,000

Description of Request:

The Legacy Mom-4-Mom Program is a 3- year program that will impact the lives and legacy of mothers in Forsyth County community. The mission of the Program is to mentor and equip mothers of school-age children to achieve a college education and inspire them to leave a legacy of academic, personal, and professional success for their children and the community. The program is for a target audience of disadvantage mothers of school-age children in the WSFCS and/or Charter Schools. This is a program that assist disadvantage mothers in the opportunity to further their education through the Legacy Foundation for Women. Participants will take part in a series of leadership/professional development that will equip them for success as a parent, a person, and a professional. The components of the program are Mentorship, Leadership/Professional Development & Internship.

- 1. The Legacy Foundation will provide mothers with academic support to further their education. Each participant will receive support specifically for their unique need. The support given may consist of GED Courses, College Advisory Sessions, and more with the goal of enrolling into a 4-year or 2-year university.
- 2. Participants will participate in a series of 10 professional development sessions given by the Legacy Foundation for Women that will be held once per month for 2-hours per session. The sessions will include a parenting session, financial counseling, interviewing 101, etcetera. The Legacy Foundation for Women will work closely with community partners such as Truliant Federal Credit Union, Dress for Success, & more to facilitate these sessions.
- As a part of the program, each mother will receive one-on-one mentorship throughout the program that will be provided through Legacy Foundation. Participants will be paired with professionals in the Forsyth County community in their desired field of study, particularly W-S Legacy Award recipients.
- 4. Participants will complete an internship in their desired field & the organization support with job placement.

Participants will be selected through an application process that includes an essay and interview with the Legacy Foundation Advisory Board. Participants must be mothers of school-age children in the WSFCS or Charter School as well as agree to attend the leadership/professional development & mentorship.

Legacy Foundation for Women will start with a goal of 15 selected participants (\$5,000 per participant). The program is a 3-year program for College Prep, Leadership Development, and Internship.

A. Bailey Legacy Foundation for Women did not receive FY24 Government Funding.

Manager's Recommendation: No Recommendation

Title of ASL: ABC of NC Child Development Center

Net County Dollars	\$50,000
Revenue	\$ -
Expenditure	\$50,000

Description of Request:

ABC of NC Child Development Center is requesting \$50,000 to fund required training for front-line staff who provide evidence-based autism-specific services. ABC of NC spends \$5,567 to onboard, train, and credential each Registered Behavior Technician (RBT), a paraprofessional who provides applied behavior analysis (ABA) therapy, before the company begins receiving insurance reimbursement for the employee's therapeutic services provided.

RBT training lasts five weeks and includes CPR, Non-Violent Crisis Intervention, and First Aid certification. ABC of NC offers a pathway to gainful and meaningful employment by providing entry-level employees with onthe-job training and a national certification that is highly in demand and portable across the industry. To accomplish our goal of increasing organizational capacity and serving more families, ABC of NC will hire at least 20 more RBTs in 2024 and 2025, a total of 40 RBTs.

FY24 Government Funding for Agency:

FY24 Total Local Government Funding	Total Funding
Forsyth County ARPA	\$601,898

FY24 Total Funding from Local Government	\$601,898

Manager's Recommendation: No Recommendation

Board Action: BOCC approved \$25,000

Title of ASL: Action4Equity

Net County Dollars	\$64,125
Revenue	\$ -
Expenditure	\$64,125

Description of Request:

Action4Equity is requesting a total of \$64,125 in County funding for FY25.

The Winston-Salem Freedom Schools are six-week summer programs designed to increase literacy, self-esteem, social emotional skills, a love of learning, and civic engagement for children in grades K-12. Through a program model provided by the Children's Defense Fund, students are inspired participants, known as "scholars," who spend their summer learning about and believing in their ability to make a difference.

As of 2024, there are ten Freedom Schools sites serving over 500 scholars from our public schools and their communities. These sites were selected to prioritize WS/FCS students attending schools which were considered under-performing: Kimberley Park Elementary, Forest Park Elementary, Ashley Academy, Winston-Salem Preparatory Academy, Mineral Springs Middle, Ibraham Elementary, Old Town Elementary, Konnoak Elementary, Philo-Hill Middle, and Cook Elementary. The demographic of these scholars almost entirely students of color who attend Title One schools. The program expenses are about \$1250 for a scholar to attend the 6-week program; however, this cost is never passed off to the families.

At the center of the Freedom Schools program is the research-based Integrated Reading Curriculum (IRC) that fosters literacy. Meeting the common core standards, lessons in the IRC consist of project-based learning activities. The goal set forth in the IRC is to give non-readers an overwhelming desire to read. IRC instruction is delivered by college-aged Servant Leader Interns who come from backgrounds like those of our scholars. The books are developmentally appropriate and relate to the scholars' authentic history, culture, and heritage through the eyes of children. Scholars enrolled receive weekly distribution of books to build their home library. Our objectives are to make accessible to make accessible to lower income, students of color a culturally-relevant curriculum and pedagogy program which supports their growth in literacy and reading enthusiasm; making accessible enrichment and field trip opportunities to further their educational experiences; providing nutritious meals; helping their families to engage the wider community and the school system for the support and advancement of their household; instilling a spirit of civic engagement in student and families. County funding will be used immediately to provide this impactful program to fifty scholars, with all funding used for curriculum, books, materials, staffing, and activity expenses.

FY24 Government Funding for Agency:

FY24 Total Local Government Funding	Total Funding
City of Winston Salem FY24 Budget	\$35,000

FY24 Total Funding from Local Government	\$35,000

Manager's Recommendation: No Recommendation

<u>Title of ASL</u>: Addiction Recovery Care Association

Expenditure	\$ 2,584,000
Revenue	> -
Net County Dollars	\$ 2,584,000

Description of Request:

Addiction Recovery Care Association (ARCA) is requesting a total of \$2,584,000 in County funding for FY25.

This is a capital request with infrastructure upfit of the lower level of the ARCA facility located at 5755 Shattalon Drive in Winston-Salem. The lower level of the facility will be utilized for multiple community purposes including Medication Assisted Treatment (MAT), Intensive Outpatient (IOP) groups, family groups, 12 step and recovery-oriented meetings, telehealth groups and individual sessions, continuing education trainings for clinical and medical professionals, and intern/supervision observation groups with local universities and technical schools.

The request is for an upfit, plumbing, parking lot resurface, demolition of abandoned section of the building and required life safety items to meet code.

Item	Amount
Plumbing	\$1,100,000
Demolition of Hallway	\$130,000
Resurface Parking Lot	\$347,000
Upfit Community Space (lower	\$1,007,000
level)	
Total	\$2,584,000

FY24 Government Funding for Agency:

FY24 Total Local Government Funding	Total Funding
Opioid Settlement Fund	\$121,271
Forsyth County ARPA	\$151,554

FY24 Total Funding from Local Government \$272,825
--

Manager's Recommendation: No Recommendation

<u>Title of ASL</u>: Agency for Families in Distress

Expenditure	\$ 20,000
Revenue	\$ -
Net County Dollars	\$ 20,000

Description of Request:

The Agency for Families in Distress is requesting a total of \$20,000 in County funding for FY25. The funding will be used for Community outreach, including advocacy, women, children, youth, public re-education, reorientation, mobilization, and capacity building in local communities; schools, prisons, police, fire rescue departments; in which the voices of women will be used to draw attention and provoke introspection for strategic engagement with stakeholders, using relevant information including data, for the purpose of bridging mental health gaps and the missing link in human development and public safety which are perpetuating violence and trauma in society.

Target Population: Women, children, youth development, education, health sectors; prisons, police and fire rescue services sectors, and community leaders.

Goals:

- i. To distribute advocacy, information, educational (AIE) materials, including books, posters, pamphlets, periodicals and share critical information, including data, on the mental health crisis in society, its root causes and adverse implications for safety and security of women and children, present day survival and collective future of people in various communities.
- ii. The empowerment of communities and institutions to recognize and utilize the value of psychology in building healthy, sustainable societies, encouraging healthy behavior and lifestyle, better choices and decision making, using a Three-Dimensional Psychological Intervention Strategy (3-DPIS) Model.
- iii. Advocacy and mobilization of the cooperation of stakeholders, including women mobilization facilitated through art and culture, including poetry, audio/visual musical performances developed from the musical album, titled "Women Go On!" and the book of poetry, titled, "Womanhood in Peace and Nation Building: A Collection of Poems Heralding A New Dawn".
- iv. Bridging the gaps in knowledge about mental health and the missing link in human development and public safety
- v. Capacity building for women, children, youth development; education, health, first responders, including police and fire rescue services, and prisons sectors, for the transformation and empowerment of the relevant sectors to break the cycle of violence, accelerate human development and public safety

The Agency for Families in Distress did not receive FY24 Government Funding.

Manager's Recommendation: No Recommendation

Title of ASL: Arts Council Incorporated Winston-Salem Arts Council

Expenditure	\$175,000
Revenue	\$ -
Net County Dollars	\$175,000

Description of Request:

The Arts Council of Winston-Salem and Forsyth County is requesting a total of \$175,000 in County funding for FY25. Funding will be used for the Arts Council's campus operations that includes three facilities. They include the Milton Rhodes Center for the Arts located at 251 N. Spruce Street, Hanesbrands Theatre located at 209 N. Spruce Street, and the Arts Council Extension (ACE) Building located at 419 N. Spruce Street.

Funding will also be used to present the Parks Concert Series in Triad and Tanglewood Parks with four concerts offered during 2024. The additional \$75,000 request for funding is due to the significant increase in equipment, technology, security, talent, and labor/stagehands. These costs are, in some cases, double what they were prior to the pandemic. This is a challenge and will not allow us to continue with the same number of concerts unless further funding is received. Due to higher costs, the Arts Council have had to reduce the number in 2024 from 5 to 4. In 2025, an additional \$75,000 would make a major impact, enabling the Arts Council to support artists and arts organizations and helping the parks series attract bigger acts and larger audiences, and potentially allowing the Arts Council to add back a 5th concert.

The Arts Council's goals/objectives are to increase participation in the arts in Forsyth County, grow Forsyth County's economy using the arts, and strengthen Forsyth County's education through the arts. In FY24, the Arts Council received \$4,600,000 in County funding. Special Appropriations included \$75,000 to support programming at County Parks and \$25,000 for operating support. A portion of Forsyth County ARPA (\$3.7M) supported subawards to organizations and local artists.

FY24 Government Funding for Agency:

FY24 General Fund Funding	Total Funding
Special Appropriations	\$100,000

FY24 Total Local Government Funding	Total Funding
Forsyth County ARPA	\$4,500,000
City of Winston Salem ARPA	\$1,000,000
City of Winston Salem FY24 Budget	\$217,360

FY24 Total Funding from Local Government	\$5,817,360
--	-------------

Manager's Recommendation: No Recommendation

Board Action: BOCC approved \$100,000

<u>Title of ASL</u>: Aspire Youth and Family, Inc.

Expenditure Revenue	\$27,086 \$ -
	·
Net County Dollars	\$27,086

Description of Request:

Aspire Youth and Family, Inc. is requesting a total of \$27,086 in County funding for FY25.

Kids At Work is an interpersonal skills development program based around the culinary arts. Youth are a part of the program for 16 weeks and meet for three hours once a week for instruction. The curriculum consists of 24 hands-on lessons that are designed to meet the clients unique learning styles and help them apply the skills in a work environment. Youth aged 15 and older receive ServSafe food safety training and certification exam, making them more marketable for employment.

Kids at Work aims to achieve the following goals:

- 1. To improve interpersonal skills for greater success at home, school, community, and workplace via Say It Straight
- 2. To improve vocational competencies by learning the technical skills of the culinary arts
- 3. To provide marketable ServSafe certification for better employment opportunities
- 4. To reduce recidivism by engaging youth in a positive activity and direction for the future
- 5. To increase protective factors such as positive social supports and improved job expectations via program participation
- 6. To improve physical health by learning and practicing principles in nutrition, food preparation, and appropriate portions

As part of our measurement of the program's effectiveness on the above goals, youth/families are asked to complete pre/post assessments. Court counselors are also asked to report on new court complaints and adjudications to help us track recidivism via NC Join.

FY24 Government Funding for Agency:

FY24 General Fund Funding	Total Funding
Youth Services (Juvenile Crime Prevention Council)	\$107,888

FY24 Total Funding from Local Government	\$107,888

Manager's Recommendation: No Recommendation

MANAGEMENT INFORMATION SYSTEMS COMMUNITY AND

ECONOMIC DEVELOPMENT COMMUNITY GRANTS

<u>Title of ASL Request:</u> <u>Implementing Center for Creative EconomyWi-Fi Coverage in the Hall of Justice</u>

 Expenditure
 \$40,00035,000100,000

 Revenue

 Net County Dollars
 \$100,0003540,000

Description of Request:

Currently, Forsyth County only provides wireless service at the Forsyth County Hall of Just in its jury room. Jury Wi Fi is an extended service by the County for the citizen's convenience.

This ASL request proposes to expand the current Wi-Fi service for the convenience of everyone who visits, works, and serves at the Hall of Justice. This is for the benefit of the public—the County has no statutory responsibility to provide Wi-Fi in the Courthouse.

This proposal offers expanded Wi Fi coverage in the Hall of Justice at two levels:

- 1. Universal coverage throughout the Hall of Justice at a cost estimate of just under \$100,000.
- 2. Coverage in the lobby areas only of the Hall of Justice at a cost estimate of approximately \$58,000.

These proposals are estimates only provided by MIS. The department will need to complete final design and on premise wireless surveys to determine the exact bill of materials required to service the facility depending on the level of coverage approved. The Center for Creative Economy (CCE) is requesting a grantee contribution to help fund the Creative Startups Accelerator and SWERVE programs.

CCE is a local non-profit organization that works with individuals and enterprises that add value to society by making or marketing products and services linked to human creativity through: Ideation; Creation; Production; Distribution; and Use. CCE's mission is to serve as a catalyst for innovation by driving product and business development, stimulating connections between innovators and businesses, and promoting economic development and job growth through regional programs, infrastructure, and professional development. CCE has two primary programs that work to meet these goals: Creative Startup Accelerators and Swerve.

CREATIVE STARTUPS ACCELERATOR – CCE is the Southeastern host for the nation's leading startupe accelerator for creative entrepreneurs. The program supports Triad and NC-based creatives and attracts businesses nationally to come to NC to accelerate their creative enterprises. In 2016, the Creative Startups Winston-Salem launched 10 creative companies that created 14 jobs and \$496,000 in revenues.

_

SWERVE - the hub for creative enterprises in NC's Piedmont Triad area, brings creative professionals* together at lively, informative monthly meetups, and through a growing online community. If you own a creative business or are planning to start one, join Swerve to tap into a local network of collaborators, mentors, and new business contacts.

This request will increase CCE's ability to fund their core programs that aid local creative enterprises and individuals in their effort to build and scale creative entrepreneurial enterprises.

Formatted: Font: +Headings (Cambria)

Formatted: Font: (Default) +Body (Calibri), 10.5 pt

Formatted: List Paragraph, Bulleted + Level: 1 + Aligned at: 0.25" + Indent at: 0.5"

Formatted: Font: (Default) +Body (Calibri), 10.5 pt

Formatted: Font: (Default) +Body (Calibri), 10.5 pt

Formatted: Font: (Default) +Body (Calibri), 10.5 pt

Formatted: List Paragraph, Bulleted + Level: 1 + Aligned at: 0.25" + Indent at: 0.5"

MANAGEMENT INFORMATION SYSTEMS COMMUNITY AND

ECONOMIC DEVELOPMENT COMMUNITY GRANTS

The Center for Creative Economy has received funding from the County in the past including \$9,000 in FY20 and FY21 and then increasing to \$25,000 in FY22, FY23, and FY24.

CCE received \$25,000 from—Forsyth County's funding will add to a long list of existing funders that includes the City of Winston-Salem, The Winston-Salem Foundation, the Kenan Institute for the Arts, the Flow Foundation, Wake Forest Innovation Quarter, the James G. Hanes Fund, Action Coach, BB&T, Inmar, the Keenan Institute, Womble Carlyle, Wells Fargo, Kilpatrick Townsend, and many others. in FY24.

FY24 Government Funding for Agency;

FY24 General Fund Funding
Community and Economic Development Dept.

\$25,000

FY24 Total Local Government Funding	Total Funding
City of Winston Salem FY24 Budget	\$25,000

FY24 Total Funding from Local Government \$50,000

Manager's Recommendation: No Recommendation. No recommendation.

Board Action: BOCC approved \$25,000 No action taken on this item. No action taken on this request.

Formatted: Font: +Headings (Cambria)

Formatted: Font: 10.5 pt

Formatted: Tab stops: 4.44", Left

Formatted: Font: Not Italic

Formatted: Font: 10.5 pt

Formatted: Font: 10.5 pt

Title of ASL: Children's Law Center of Central North Carolina

Revenue	\$ -
Net County Dollars	\$50,000

Description of Request:

The Children's Law Center of Central North Carolina (CLC) is requesting \$50,000 for operating support to work as advocates for children suffering the consequences of their parents' domestic violence.

CLC is a 501(c)(3) non-profit dedicated to addressing the legal needs of children in Chapter 50 high-conflict custody cases and Chapter 50B civil domestic violence cases. District Court judges appoint CLC Guardians Ad Litem to protect the best interests of children in court proceedings and to prepare comprehensive reports which provide an objective overview of family situations. The reports include specific recommendations tailored to ensure impacted children are placed in the safest home environments possible. CLC is the only organization in central North Carolina that advocates in court on behalf of vulnerable children exposed to domestic violence.

The ultimate goal is to enable children to grow up in safe environments and to become emotionally healthy adults. CLC has been instrumental in developing the procedures for Chapter 50B civil domestic violence cases in Forsyth County and is a longstanding partner agency of Safe on Seven. CLC has provided a voice for more than 1,500 children since 2005.

In FY24, the Children's Law Center of Central North Carolina received \$890,000 from the County. All funds were used to expand and continue legal advocacy for children and work to build healthy families in Forsyth County.

FY24 Government Funding for Agency:

FY24 General Fund Funding	Total Funding
Special Appropriations	\$50,000

FY24 Total Local Government Funding	Total Funding
Forsyth County ARPA	\$840,000

FY24 Total Funding from Local Government	\$890,000

Manager's Recommendation: No Recommendation

Board Action: BOCC approved \$50,000

Title of ASL: City Lights Ministry

Net County Dollars	\$50,000	
Revenue	\$ -	
Expenditure	\$50,000	

Description of Request:

City Lights Ministry is requesting a total of \$50,000 in County funding for FY25. Camp Heal is a free day camp for inner-city children and children whose parents are on opioids. Camp Heal stands for "helping everyone achieve life, love and laughter."

Camp Heal is for ages 5-12 with class rotations of drug prevention, suicide prevention, and body safety, along with sports and games. With the implementation that would take place with funding, City Lights Ministry would be able to host more children, provide more effective materials and to cover the cost of the bus route, meals, and t-shirts for the children, and gain more staff to help care for each child. The future goals of Camp Heal would be to host more children in Winston Salem and be able to have two bus drivers to sustain the growth in numbers. With more funding, City Lights Ministry would be able to ensure that each child gets to escape their day-to-day stress while learning helpful tools to enhance the quality of life.

City Lights Ministry did not receive FY24 Government Funding.

Manager's Recommendation: No Recommendation

Title of ASL: City of Winston-Salem

Expenditure	\$441,669	
Revenue	\$ -	
Net County Dollars	\$441,669	

Description of Request:

The City of Winston-Salem is requesting \$441,669 in financial assistance from Forsyth County to operate a program to provide services related to the implementation of a Coordinated Entry System (CES). Coordinated Entry is a standardized method to connect people experiencing homelessness to the resources available in a community. The U.S. Department of Housing and Urban Development (HUD) requires that every community that receives State or Federal funds for programs serving persons experiencing homelessness operates a coordinated entry system that assesses and prioritizes people experiencing homelessness for all assistance within the Continuum of Care, including Emergency Shelter, Transitional Housing, Permanent Supportive Housing (PSH), Rapid Rehousing (RRH), and other interventions. Forsyth County funds will be used to pay for the staffing costs for operations of the project.

The overall goal of the Coordinated Entry Program is to facilitate the most efficient way to connect individuals with the best and most appropriate resources to make homelessness rare, brief, and one-time (non-recurring). People experiencing homelessness and at imminent risk of homelessness will be able to get comprehensive information and assistance through a coordinated system of referrals. They will receive referrals quickly and the referrals will be to housing and programs for which they are eligible. The most vulnerable homeless households will be identified and prioritized for receiving emergency shelter and permanent housing. Eligible households who are not able to be housed immediately and qualify based on their vulnerability score, will still be provided with information and referrals and other available assistance to assist in their housing crisis.

In addition, in coordination with street outreach, engagement work will be carried out to provide connection and services to homeless households who may not otherwise receive CES services. All households will be assessed for the diversion program. All clients seeking assistance should be offered referrals for all programs for which they are eligible and qualified, based on vulnerability score and prioritization policies. Homelessness prevention services will be offered for households at imminent risk of losing housing.

Manager's Recommendation: No Recommendation

SPECIAL APPROPRIATIONS

Title of ASL: Crisis Control Ministry

Net County Dollars	\$85,000
Revenue	\$ -
Expenditure	\$85,000

Description of Request:

Crisis Control Ministry is requesting a total of \$85,000 in County funding for FY25. For over 50 years, Crisis Control Ministry (CCM) has served the most vulnerable residents of Forsyth County. In FY2022-23, CCM served more than 29,000 people in our community, through our financial assistance, the free pharmacy and food pantries. CCM operates two of only a few client-choice pantries in Forsyth County, one in downtown Winston-Salem and one in Kernersville.

Our Kernersville office has been a pillar in the community for 47 years, providing critical services to those in need. Now, after 43 years at 431 Bodenhamer St., our facility desperately requires renovations to continue meeting the ever-growing needs of our community. Any funds awarded from Forsyth County will be used to help cover a portion of the cost of a full renovation of CCM's Kernersville Offices.

The COVID-19 pandemic required us to transition to an order form model that, while necessary for health protection of our clients and volunteers, prevented our clients from being able to shop in-person for their own food at the pantry. Through the pandemic and now in the post-pandemic economy, demand at our food pantries skyrocketed. Even after restrictions were lifted, our facility simply could not accommodate safe, in-person shopping with the sheer volume of neighbors we now serve. We owe it to our clients to provide an upgraded pantry with ample space, better refrigeration, and a layout designed for efficiency and compassion, that would allow us to serve the increased need in our community.

We have begun the preparation work for renovations by drawing up plans and securing a survey, but we need the county's support to see this project through to completion by June 2025. The renovations include not only a remodeled food pantry, warehouse, and sorting area, but also a new dedicated volunteer lobby and conference space. With a larger and better food pantry layout, we can restore client-choice, in-person shopping and continue providing fresh produce, meat, dairy, bread, and dry goods that support good nutrition and better health. We can sort donations in an organized, safe, and sanitary environment. Most importantly, we can serve this community with the excellence it deserves.

For over four decades, our Kernersville office has uplifted the struggling, fed the hungry, and restored dignity. Please help us renovate our aging facility so we can continue this critical work for the next fifty years and beyond. Your support will transform lives right here in Forsyth County.

Crisis Control Ministry did not receive FY24 Government Funding.

Manager's Recommendation: No Recommendation

Board Action: BOCC approved \$25,000

Title of ASL: Crossnore Communities for Children

Revenue Net County Dollars	\$ -
Expenditure	\$100,000

Description of Request:

Crossnore Communities for Children (Crossnore) is requesting \$100,000 to support the continued expansion of its Youth Independent Living (YIL) program. YIL supports foster youth in their critical transition to adulthood and independent living.

YIL services are designed for older adolescents who have been separated from their homes, may have been disconnected from long-term family relationships, and may have assumed parenting responsibilities. These youth need skills and support to lead self-sufficient, healthy, productive, and stable adult lives. Youth receiving these services at Crossnore are in state custody, living in foster care and have faced numerous challenges due to multiple, changing living arrangements. These challenges include a lack of: connection to effective support for academic achievement and personal financial education; competency and security, access to employment preparation and jobs and sources of encouragement to save and start accumulating assets.

Crossnore provides a continuum of independent living opportunities for youth. The program provides subsidized housing (in supervised cottages, on-site apartments and or community-based rental properties), case management, clinical services and independent living skill building to youth ages 16 to 21 who are currently in and/or aging out of foster care. The program is built on the framework of growth, change, hope and healing. The program guides and develops character, educational and vocational identity, cognitive skills, responsibility, respect, managing emotions, and planning for the future of older youth and young adults who have been a part of the child welfare system.

FY24 Government Funding for Agency:

FY24 General Fund Funding	Total Funding
Special Appropriations	\$50,000
Department of Social Services	\$1,271,000

FY24 Total Funding from Local Government	\$1,321,000

Manager's Recommendation: No Recommendation

Title of ASL: Downtown Winston-Salem Partnership, Inc.

Expenditure	\$ 20,000
Revenue	\$ -
Net County Dollars	\$ 20,000

Description of Request:

The mission of the Downtown Winston-Salem Partnership Inc. is to define, secure, and organize the necessary community, financial, and human resources necessary to effectively create and promote a dynamic revitalization plan for downtown Winston-Salem, which will benefit the entire community.

To continue strengthening the core of the largest municipality in Forsyth County, Winston-Salem, through business recruitment and support, marketing, and special events, the Downtown Winston-Salem Partnership (DWSP) requests County funding of \$20,000 for FY25.

The Downtown Winston-Salem Partnership received \$150,000 from the City of Winston-Salem in FY24.

FY24 Government Funding for Agency:

FY24 General Fund Funding	Total Funding
Community and Economic Development Dept	\$20,000

FY24 Total Local Government Funding	Total Funding
City of Winston Salem FY24 Budget	\$150,000

FY24 Total Funding from Local Government	\$170,000
--	-----------

Manager's Recommendation: No Recommendation

Board Action: BOCC approved \$20,000

Title of ASL: Elizas Helping Hands

Expenditure	\$15,000
Revenue	\$ -
Net County Dollars	\$15,000

Description of Request:

Eliza's Helping Hands, Inc. is requesting a continued \$15,000 in funding for FY25. They are a local non-profit whose mission is to provide quality services to victims and survivors of all types of domestic abuse. Their focus is to serve men, women, and children affected by domestic violence, sexual assault, human trafficking, and other violent crimes that affect the community.

Services include crisis intervention, safety planning, needs assessments, case management, and referrals. Support groups are also offered for victims of domestic abuse, for those grieving the loss of a domestic violence homicide victim, and families and friends of victims. Additional services include assisting with securing childcare in the community to reduce barriers to employment, providing counseling services, job readiness programs, court advocacy services, mediation, and supervised visitation.

Funding would be used to offset the cost of their District Court Mediation Program, which would include funding for staff, office supplies, court copies, parking, and technical transition set up.

This organization received \$15,000 through the Special Appropriations process from Forsyth County in FY23 and FY24.

FY24 Government Funding for Agency:

FY24 General Fund Funding	Total Funding
Special Appropriations	\$15,000

FY24 Total Local Government Funding	Total Funding
City of Winston Salem FY24 Budget	\$5,000

FY24 Total Funding from Local Government	\$20,000
--	----------

Manager's Recommendation: No Recommendation

Board Action: BOCC approved \$15,000

Title of ASL: Experiment In Self-Reliance

Net County Dollars	\$75,000
Revenue	\$ -
Expenditure	\$75,000

Description of Request:

Experiment in Self-Reliance is requesting \$75,000 for support for its IDA Program. This program leads to first-time homeownership, adds value to the community by stabilizing neighborhoods, improving public safety, increasing stability in the workforce, assisting low-income households in staying off public assistance permanently, and adds to the tax base.

The purpose of the New Century IDA program is to assist low-wealth households to become economically self-sufficient and build assets in preparation for becoming a first-time homeowner, microenterprise owner, or to work on a post-secondary education. The homeownership component is always available; the business and education options vary in availability based on match funding. The IDA program is a collaborative effort with ESR being the lead agency. The Forsyth County Housing Department, Financial Pathways of the Piedmont, the Center for Home Ownership, Habitat for Humanity, and the Forsyth County DSS are the major collaborative partners.

Forsyth County's New Century IDA Program currently has more than 650 graduates. These graduates have purchased homes averaging \$118,000 in value that produces an appreciating asset accumulation total of more than \$50 million. Since its inception, the program has turned one million dollars in original Assets for Independence Act (AFIA) funding into more than \$60,000,000 in accumulated assets for our clients.

In FY24, ESR received \$90,000 in Special Appropriations (\$50K for IDA Program and \$40K for Operating).

FY24 Government Funding for Agency:

FY24 General Fund Funding	Total Funding
Special Appropriations	\$90,000
Department of Social Services	\$11,000
Department of Community & Economic Development	\$38,500

FY24 Total Local Government Funding	Total Funding
Forsyth County ARPA	\$241,500
City of Winston Salem ARPA	\$341,010
City of Winston Salem FY24 Budget	\$161,110

FY24 Total Funding from Local Government
--

Manager's Recommendation: No Recommendation

Board Action: BOCC approved \$50,000

Title of ASL: Experiment In Self-Reliance (General)

Expenditure	\$90,750
Revenue	\$ -
Net County Dollars	\$90,750

Description of Request:

Experiment in Self-Reliance is requesting \$90,750 for operating support for FY25.

This request is to support agency operations and as such supports all ESR's programming to some degree. It supports personnel, space, supplies, contracts, communication, travel, and training. Most funding sources do not provide sufficient operations funding to cover the costs of providing for the necessities of case management. This funding will increase the amount of funding available to operate our Forsyth Free Tax (VITA) program.

In FY24, ESR received \$90,000 in Special Appropriations (\$50K for IDA Program and \$40K for Operating). Other funding is listed below.

FY24 Government Funding:

FY24 General Fund Funding	Total Funding
Special Appropriations	\$90,000
Department of Social Services	\$11,000
Department of Community & Economic Development	\$38,500

FY24 Total Local Government Funding	Total Funding
Forsyth County ARPA	\$241,500
City of Winston Salem ARPA	\$341,010
City of Winston Salem FY24 Budget	\$161,110

FY24 Total Funding from Local Government	\$883,120
--	-----------

Manager's Recommendation: No Recommendation

Board Action: BOCC approved \$40,000

<u>Title of ASL</u>: Family Services, Inc.

Expenditure	\$500,000
Revenue	\$ -
Net County Dollars	\$500,000

Description of Request:

Family Services, Inc. is requesting a total of \$500,000 in County funding for FY25. Funding will be used for planning and construction of a new Domestic Violence Shelter.

For over 115 years, Family Services (FSI) has been improving the lives of children and families in Forsyth Co. by ensuring their safety and well-being. One of the many ways this is accomplished is through the Family Services' Domestic Violence Shelter (DVS). Located at a confidential address in Winston-Salem, the DVS building is 94 years old, outdated, expensive to maintain, and ill-equipped to meet a changing community and society. FSI is seeking funding to replace the DVS at the current site, owned by Family Services. The 21,000 sq. ft. building will have a trauma-informed design and provide safe emergency housing for survivors of domestic violence, human trafficking, and sexual assault, and in many cases, their children.

Family Services is forming a Building Committee to lead the process of selecting an architect and general contractor. Family Services expect these decisions to be made by mid-2024, so that demolition and construction can begin in 2025.

The Campaign is in the planning and recruiting stages. Family Services anticipate that the quiet phase will launch in the spring of 2024 and continue through the end of this year. The public phase will launch when the campaign has reached at least 80% of the goal, expected in early 2025. It is Family Services goal to have all funds committed by June 30, 2025.

FY24 Government Funding for Agency:

FY24 General Fund Funding	Total Funding
Behavioral Health	\$60,600
Youth Services (Juvenile Crime Prevention Council)	\$100,000

FY24 Total Local Government Funding	Total Funding
Forsyth County ARPA	\$1,127,661
City of Winston Salem FY24 Budget	\$47,000

FY24 Total Funding from Local Government	\$1,335,261

Manager's Recommendation: No Recommendation

Board Action: BOCC approved \$100,000

Title of ASL: Friendship Resource Center

Expenditure	\$75,000
Revenue	\$ -
Net County Dollars	\$75,000

Description of Request:

Friendship Resource Center is requesting a total of \$75,000 in County funding for FY25. In North Carolina the number of food deserts is increasing. In 2014, it was pointed out that North Carolina contains approximately 349 low-income food deserts. Such numbers were increased due to the COVID-19 pandemic. Also, food deserts within the State impacts other aspect of residents' lives, which included the health disparity, financial resources availability, and the mental trauma that the lack of healthy food options causes. Furthermore, 80 out of 100 counties within North Carolina have a food desert, and it is increasing throughout the state.

With regards to Winston-Salem and Forsyth County, "1 out of 6" children faces hunger daily. Hence, the numbers are much higher in the disenfranchised, under-served, low-income communities. The food insecurities are taken a toll on many children within Forsyth County. However, the Friendship Resource Center Food Pantry provides food to these residents/children on a weekly basis.

There are over 20 food deserts that exist in Winston-Salem and Forsyth County, concentrated primarily in the East Winston communities of the city. These communities are facing food insecurity, poverty, redlining, and institutional racism which are the root cause of the problem.

Thus, the funding would be utilized for the food pantry program for the purchases of food items and the operational cost of the food pantry. The food pantry operates on a weekly basis to help provide much needed food items to the residents of Forsyth County.

Since the Friendship Resource Center Food Pantry already exists the funding would allow an additional 36 months to operate on behalf of the residents. With this additional funding, Friendship Resource Center Food Pantry will be able to assist approximately 100 more new residents a month with food distribution.

Friendship Resource Center did not receive FY24 Government Funding.

Manager's Recommendation: No Recommendation

Title of ASL: H.A.R.R.Y. Veterans Community Outreach Services, Inc.

Expenditure	\$75,000
Revenue	\$ -
Net County Dollars	\$75,000

Description of Request:

H.A.R.R.Y. Veterans Community Outreach Services is requesting \$75,000 for Fiscal Year 2025.

The mission of H.A.R.R.Y. Veterans Community Outreach Services is to address the health, social, economic and institutional issues that impact a health and wholesome quality of life for the men/women who have and continue to serve in our Armed Services. Goals and objectives include being a network of veterans, their eligible family members, family members of active duty service members and patriotic members of the community that support and assure "the promise to make whole" our veterans; engaging the veterans in wholesome activities to assist in their transition back into their communities to include participation in community events through Outreach and engagement; providing emergency financial assistance (not to exceed \$500) for delinquent utilities, rental and housing deposits, vehicle insurance/minor repairs, and replacement of household items; providing support for out-of-pocket expenses and co-pays for services rendered to veterans from non-VA medical facilities; and creating Veteran Network partnerships to address the untimely delivery of compensable benefits, access to quality health care within and/or by way of non-VA medical facilities; veteran Caregiver fiduciary rights/laws, and equality in female veterans receiving/requiring benefits and/or services.

Supportive services bridge the gap for veterans and their eligible family member/s that find themselves faced with financial challenges. The emergency needs include services and benefits that include minimal financial assistance for housing, food, utilities, transportation, license/fuel for employment, co-pays for medical specialist. A needs assessment is outlined to determine individualized assistance for obtaining services and benefits. Grant funds will be used to offset staffing salaries, operation expenses and program implementation.

FY24 Government Funding for Agency:

FY24 General Fund Funding	Total Funding
Special Appropriations	\$75,000

FY24 Total Local Government Funding	Total Funding
City of Winston Salem FY24 Budget	\$25,000

|--|

Manager's Recommendation: No Recommendation

Board Action: BOCC approved \$75,000

<u>Title of ASL</u>: Healing Ministries

Expenditure	\$64,000
Revenue	\$ -
Net County Dollars	\$64,000

Description of Request:

Healing Ministries is requesting a total of \$64,000 in County funding for FY25.

Healing Ministries: "Mother's with Purpose" is a results driven employment bridge program that focuses on the 3 E's of family self-sufficiency (Encourage, Empower, Employ). This program is designed for single mothers who have experienced unemployment or underemployment for at least 6 of the last 12 calendar months and whose household income is at or below 120% of the Federal Poverty Level. The Program will use county funds to correct the underlying issues that inhibit long-term, gainful and career based employment with Single Mothers in Forsyth County. Those underlying issues are Self Accountability, Education and Skill Development, Family planning and management, Childcare, Mental and Emotional health, financial planning, and strong support circles.

With this model, "Mother's with Purpose" will take 10 mothers over a period of 10 months and accomplish the following:

- Encourage- Thoroughly assess the mental, emotional, social, and economic needs of each participant. Build Career plans based on personal career assessments and interest. Conduct group and individual mental/emotional health therapy. Bring in former participants and local success stories of women who experienced hardship to share how they overcame. Hold sessions 3 times per week.
- Empower: Develop individualized case plans that require each participant to further needed education, develop gainful employment skills, address and correct economic short comings through financial literacy and planning, learn evidence-based parenting skills, be trained on successful time and work etiquette, and learn interview skills. Our Program will provide childcare for each session, and each participant will be given access to our network of church partners to provide childcare once they are employed free of charge, then on a sliding scale fee.
- Employ: As our focus is on long-term, gainful and career-based employment, each participant will be partnered with an expert in their field and be given a paid opportunity to job shadow. During the program, each participant will be paid \$400 per month as they work their full-time job of becoming self-sufficient.

Healing Ministries did not receive FY24 Government Funding.

Manager's Recommendation: No Recommendation

<u>Title of ASL</u>: Horizons Residential Care Center

Revenue Net County Dollars	\$ - \$500,000
Expenditure	\$500,000

Description of Request:

Horizons is humbly seeking Forsyth County Special Appropriations assistance in the execution of it's fast-moving and innovative Housing Initiative whose focus has remained on serving individuals with profound intellectual and developmental disabilities and complex/compounding medical needs.

Horizons is requesting \$500,000 be appropriated to the construction of two 6-bed homes on the main Horizons campus on Horizons Lane in Rural Hall. All clients will then be moved from their current home at Horizons' Arches facility (on Bethabara Park Blvd. in Winston-Salem) into the two 6-bed homes. The Horizons Housing Initiative is already in progress and this request is meant to support the rising costs associated with construction. Horizons has contracted with Workplace Architecture + Design of Winston-Salem to manage the entirety of the project.

While the overall project will consist of future phases, Horizons is only seeking Special Appropriations assistance with Phase 1 (the building of two 6-bed homes).

The Horizons Housing Initiative Phase 1 Timeline:

- Construction Contract Executed- March 25th, 2024
- Construction Commence April 8th, 2024
- Construction Complete February 10th, 2025

In FY24, Horizons was awarded \$1.9M in County ARPA funding for the two free-standing residential units with six beds each, on the Rural Hall Campus.

FY24 Government Funding for Agency:

FY24 General Fund Funding	Total Funding
Behavioral Health Services	\$90,000

FY24 Total Local Government Funding	Total Funding
Forsyth County ARPA	\$1,900,000

FY24 Total Funding from Local Government	\$1,990,000

Manager's Recommendation: No Recommendation

Board Action: BOCC approved \$50,000

Title of ASL: Housing Authority of Winston-Salem

Revenue	\$ -	
Net County Dollars	\$ 2,000,000	

Description of Request:

The Housing Authority of Winston-Salem is requesting a total of \$2,000,000 in County funding for FY25. The funding will be used to support the Choice Neighborhood Initiative (CNI) project in and around the Cleveland Avenue Homes community. Phase I, The Brown School Lofts was recently completed. Phase II will be located on the eastern portion of the existing Cleveland Avenue Homes. It will have a total of 72 units in mixed income housing (25 designated for extremely low income families, 16 designated for low-income families, and 31 unrestricted market rate units).

Phase II is facing a \$2M funding gap. This infusion will close the existing funding gap, allowing the project to move forward in a timely manner.

Manager's Recommendation: No Recommendation

Title of ASL: HUSTLE Winston-Salem

Expenditure	\$150,000	
Revenue	\$ -	
Net County Dollars	\$150,000	

Description of Request:

HUSTLE Winston-Salem is requesting a total of \$150,000 in County funding for FY25.

HUSTLE hosted a very successful weekly Marketing Outside the Box educational program for 5 years. We believe it's time to take it to the next level. Marketing support remains a significant need among entrepreneurs and small business owners of color in the area. The Business Marketing Package is intended to provide wraparound marketing services, such as: marketing workshops, free basic marketing materials package and/or backoffice marketing and design support for a 6–12-week period, per business owner. The program will also provide a marketing "lottery" for entrepreneurs to receive funding for their most pressing needs. The lottery would happen twice a month virtually, and support would be provided via ad campaigns or similar business marketing services.

HUSTLE Winston-Salem did not receive FY24 Government Funding.

Manager's Recommendation: No Recommendation

Title of ASL: Imprints Cares

Expenditure	\$250,000	
Revenue	\$ -	
Net County Dollars	\$250,000	

Description of Request:

Imprints Cares is requesting a total of \$250,000 in County funding for FY25.

Through a systems-level approach, Imprints Cares Pediatric Parenting Connections (PPC), a program within the international evidence-based Parents as Teachers (PAT) model, is shown to reduce logistical barriers by improving coordination and service delivery within the health system. PPC aims to address social drivers of health by streamlining the referral pipeline, connecting parents to evidence-based resources, and ensuring children complete all recommended health and developmental assessments prior to kindergarten. This program integrates certified Parents as Teachers Family Educators in pediatrics offices that serve high Medicaid populations including Atrium Wake Forest Baptist Health and Novant Health pediatrics. PPC meets parents where they are and integrates:

- Positive parenting
- Intensive home-visitation
- Mental/behavioral health
- Developmental support services

The impact of PPC is tracked through qualitative and quantitative metrics that include indicators of normal child development; indicators of adverse childhood experiences; changes in parental behavior; and preventative health including breastfeeding, well-child visits, health literacy, and vaccinations.

Through a partnership with Wake Forest School of Medicine, pediatric residents are required to attend Imprints Cares orientation and shadow a Parents as Teachers home visit. Exposing future pediatricians to the social aspects of health offers a unique perspective beyond the clinic walls and into the context of the families and community they serve.

Funding from the County will be used once ARPA funds are exhausted, which is projected to be in September/October 2024. We will use funding to maintain our current level of programming while we finalize a Medicaid and Medicaid Managed Care sustainable reimbursement model. ARPA funding has been instrumental in scaling our PPC program, Imprints Cares now need to sustain that growth. Imprints Cares is currently working with CCR Consulting Group and both major health systems in Winston-Salem to design and implement a strategic plan that will result in a revenue generating model for the PPC program. The current timeline to achieve this goal is 18 months, or June 2025.

FY24 Total Local Government Funding	Total Funding
Forsyth County ARPA	\$3,337,462
City of Winston Salem ARPA	\$500,000

FY24 Total Funding from Local Government	\$3,837,462

Manager's Recommendation: No Recommendation

Title of ASL: Kaleideum

Net County Dollars	\$ 275,000	
Revenue	\$ -	
Expenditure	\$ 275,000	

Description of Request:

Kaleideum is requesting a continued \$275,000 to support the annual operating expenses of the Museum. These funds support the areas of greatest need including sponsoring free admission for all WSFCS students, programming for Title I school visits, enhancing pedagogically-sound programming, and designing or updating engaging, new exhibit spaces.

The goal of the operating fund is to support and grow the Museum to best fulfill its mission. This can be seen through an increase in attendance, private donations, marketing exposure, membership numbers, school participation, etc. County funding is leveraged extensively.

The \$275,000 Kaleideum has received annually from the County helps the museum raise an additional \$950,000+ from the community at large in annual support.

FY24 Government Funding for Agency:

FY24 General Fund Funding	Total Funding
Special Appropriations	\$275,000

FY24 Total Local Government Funding	Total Funding
Forsyth County ARPA	\$100,000
City of Winston Salem FY24 Budget	\$172,360

FY24 Total Funding from Local Government	\$547,360

Manager's Recommendation: No Recommendation

Board Action: BOCC approved \$275,000

Title of ASL: Kernersville Chamber of Commerce, Inc.

Expenditure	\$ 5,172
Revenue	\$ -
Net County Dollars	\$ 5,172

Description of Request:

Kernersville Chamber of Commerce, Inc. is requesting a total of \$5,172 in County funding for FY25.

The mission of the Kernersville Chamber of Commerce is to serve the needs of its membership to advance the interest of economic development and enhance the quality of life in Kernersville.

The Kernersville Chamber of Commerce has received \$5,172 from the County since FY14. Prior to FY14, the Kernersville Chamber received \$8,513 for several years.

The Kernersville Chamber of Commerce received \$31,250 from the Town of Kernersville in FY24.

FY24 Government Funding for Agency:

FY24 General Fund Funding	Total Funding
Community and Economic Development Dept.	\$5,172

FY24 Total Funding from Local Government	\$5,172
--	---------

Manager's Recommendation: No Recommendation

Board Action: BOCC approved \$5,200

Title of ASL: LEAD Girls of NC

Net County Dollars	\$35,000
Revenue	\$ -
Expenditure	\$35,000

Description of Request:

Learning Everyday Accomplishing Dreams (LEAD) Girls of NC is requesting a total of \$35,000 in County funding for FY25.

LEAD provides innovative leadership and personal development programming for girls ages 9-16 in Forsyth County. LEAD give girls the foundation they need to find their voices to counter bullying and challenge peer pressure, avoid risk behaviors such as smoking, dropping out of school and teen pregnancy, and lead them to chart a positive course for their futures. LEAD Girls offer an evidence-based, structured series of 45 minute to one-hour workshops hosted during elective periods at partner schools, as well as community-based programs with workshops that meet after school and/or on Saturday mornings. LEAD Girls also host regular office pop ups, a fall leadership expo for girls and their parents/guardians, a physical wellness event, as well as a two-week LEAD fashion entrepreneurs summer camp.

In the fall of 2023, LEAD Girls began a five-year, pilot program for 18 middle school girls to explore STEAM (Science, Technology, Engineering, Arts and Mathematics).

In 2023, LEAD Girls served 353 girls from 41 schools and provided 11,531 support hours. Led by trained LEAD facilitators, LEAD Girls offered programming for fifth graders at Cook Literacy Model School and Middle Fork Academy, and middle school students at Flat Rock Middle School, Mineral Springs Middle School, Paisley Middle School, Philo-Hill Magnet Academy, and Wiley Magnet Middle School. LEAD Girls also work with fifth-tenth graders at Crossnore Communities for Children at LEAD's downtown office and another 25+ girls participate through Saturday sessions.

In 2024, LEAD Girls are exploring further expansion into Main Street Academy along with Clemmons and Walkertown Middle Schools.

LEAD Girls 2024-25 organizational goals are to: (1) Recruit 375 girls ages 9 to 15 from Forsyth County to participate in LEAD Girls, providing 17,500 support hours; (2) Expand LEAD school partnership network with two or more schools that host in-school workshops; (3) Reduce barriers for LEAD girls by providing transportation to/from special LEAD sponsored events.

LEAD Girls is requesting \$35,000 in County funds. \$30,000 will be used to support and expand program operations for 30 girls to participate and receive 1,800 support hours. An additional \$5,000 will help LEAD to address transportation for LEAD parents and students to reduce barriers of outreach.

LEAD Girls of NC did not receive FY24 Government Funding.

Manager's Recommendation: No Recommendation

Title of ASL: Living Is Finally Enjoyable W-S, Inc

Net County Dollars	\$100,000
Revenue	\$ -
Expenditure	\$100,000

Description of Request:

Living Is Finally Enjoyable W-S, Inc., (LIFE W-S, Inc.) is requesting a total of \$100,000 in County funding for FY25.

LIFE W-S, Inc.'s, primary goal is to assist homeless families with children in moving from homelessness to having their own home. LIFE W-S, Inc.'s first project will be to purchase a single-family house. The house will need to be large enough to accommodate a family unit of up to six individuals. Funds from the county will be used to help purchase the house and create a comfortable home setting for our eligible clients who are transitioning from homelessness. The first house will be available for the first family within 12 months of receiving funding.

LIFE W-S, Inc., homes are intended to be transitional housing. LIFE W-S, Inc. will partner with organizations that can provide the necessary resources, education, counseling, and financial assistance needed for families to move into and maintain permanent housing.

With money from the county, LIFE W-S, Inc. expect to achieve goal within 12 months. Any unused funds from the first home will go toward purchase of a second home. County funds will be used to buy and maintain LIFEW-S, Inc.'s first home for people in transition. And begin working toward acquisition of more homes as needed. In the event LIFE W-S, Inc. is unable to secure funds to build a house, funds will be used to rent property to fulfill the needs.

LIFE W-S, Inc.'s overarching goal is to provide transitional housing and additional resources to families who lack shelter so that they can be safe and secure while they are in the process of obtaining affordable housing. Currently there is no administrative overhead. All of the funding will go to buy and up-fit homes for homeless families.

LIFE W-S, Inc. did not receive FY24 Government Funding.

Manager's Recommendation: No Recommendation

<u>Title of ASL:</u> Memorial Industrial Community Development Corporation

Expenditure	\$125,000
Revenue	\$ -
Net County Dollars	\$125,000

Description of Request:

Memorial Industrial Community Development Corporation (MICDC) is requesting a total of \$125,000 in County funding for FY25.

While implementing a five-acre three-year lease agreement with the County, MICDC harvested in excess of 8,333 pounds of locally grown food including tomatoes, potatoes melons, okra, corn, beans collards, peppers, garlic, cabbage, lettuce peas, squash, cucumbers and beets. (making MICDC the largest minority operated farm in the County). Eighty five percent of the produce was donated to community residents, black farmers at Liberty Street Farmer's Market, nonprofit community organizations including Project HOPE and churches. This was achievable via hard work by dedicated workers and a network of community partnerships with local community-based organizations, churches and tremendous support from the County.

County funds will allow the farm to employ additional staff and increase volunteers' activities and equipment to continue small plot learning gardening activities.

Goals/objectives:

- 1. Provide a place where prospective farmers and gardeners are given temporary, exclusive, and affordable access to small parcels of land and infrastructure and training to hone their skills in farming business.
- 2. Provide access to educational opportunities and a site for hands-on practice for aspiring farmers and community gardeners in Forsyth County
- 3. Establish a network of farmers and community gardeners to meet, share ideas and resources, receive research-based information, and improve their skills and efforts towards food production.
- 4. Promote awareness to under-served residents of available community resources including partnerships with schools, nonprofits, churches and public agencies.

FY24 Government Funding for Agency:

FY24 Total Local Government Funding	Total Funding
Forsyth County ARPA	\$60,000

FY24 Total Funding from Local Government	\$60,000

Manager's Recommendation: No Recommendation

Board Action: BOCC approved \$5,000

Title of ASL: Miracles In Sight

Net County Dollars	\$100,000
Revenue	\$ -
Expenditure	\$100,000

Description of Request:

In 2023, Miracles In Sight applied for a \$500,000 non-recurring appropriation for our Capital Campaign to purchase a building in Forsyth County, and to up-fit it with offices and a specialized lab to meet industry and regulatory requirements. Miracles In Sight received a \$100,000 appropriation from the County. Miracles In Sight \$5,000,000 campaign goal, raised \$2,808,411 (56% of goal).

Miracles In Sight is requesting a \$100,000 in County funding for FY25.

Miracles In Sight completed the purchase of the building in Clemmons in the spring of 2023. The new space will provide the following: 25,920 sq. ft. of space on two levels, with generous space for future expansion; a 2.27-acre site; 62 parking spaces; a location with convenient access to I-40; and better security. The successful completion of this project will enable Miracles In Sight to achieve the following objectives:

- Continue to be the largest provider of eye tissue in NC to restore, preserve, and enhance eyesight and to support research to treat blinding eye diseases.
- Provide a dedicated space to train physicians and ophthalmic technicians on surgical procedures and handling human tissue.
- Build a dedicated space for innovation and product development.
- Raise awareness of Miracles In Sight and its mission as well as educating the public about the need for eye donations;
- Build on our history of being fiscally responsible by owning our own space and having control over that space, which will include a specialized lab.
- Retain 100 skilled jobs with the desire to add jobs after the space is completed; and
- Increase safety protocols to help protect employees who work in the lab, which is staffed 24/7.

All funding from the County will be used for the up fit of the existing shell building located in Clemmons, NC. Construction is scheduled to be completed in the late fall of 2024.

FY24 Government Funding for Agency:

FY24 General Fund Funding	Total Funding
Special Appropriations	\$100,000

FY24 Total Funding from Local Government	\$100,000

Manager's Recommendation: No Recommendation

Board Action: BOCC approved \$50,000

<u>Title of ASL</u>: Morris Transportation LLC

Net County Dollars	\$15,000
Revenue	\$ -
Expenditure	\$15,000

Description of Request:

Morris Transportation LLC is requesting a total of \$15,000 in County funding for FY25.

Morris Transportation LLC proposes to enhance accessibility and inclusivity in non-emergency medical transportation services within the County. County funds will be used to implement several key initiatives, including technology upgrades, driver training programs, and community outreach efforts. The proposed timeline for implementation spans six months from the receipt of funding.

County Funds Allocation:

Technology Upgrades (\$10,000): Implement advanced scheduling systems and mobile applications to streamline service coordination.

Driver Training Programs (\$5,000): Conduct comprehensive training programs for drivers to handle diverse passenger needs and emergencies effectively.

Community Outreach and Marketing Campaigns (\$5,000): Launch targeted marketing campaigns to raise awareness about services within underserved communities.

Timeline for Implementation:

Month 1-2: Procurement and implementation of technology upgrades.

Month 3: Initiate driver training programs.

Month 4-5: Launch community outreach and marketing campaigns.

Month 6: Evaluate project outcomes and make necessary adjustments.

Goals/Objectives:

Enhance Service Efficiency: Implementing technology upgrades to streamline service coordination, reduce waiting times and enhance overall efficiency.

Improve Service Quality: Conducting driver training programs to ensure drivers are well-equipped to handle diverse passenger needs, fostering positive client experiences.

Expand Service Reach: Launching community outreach and marketing campaigns to raise awareness about services within underserved communities, increasing utilization and accessibility of transportation services.

Overall, the project aims to optimize operations, improve service quality, and promote inclusivity in non-emergency medical transportation services within the County.

Morris Transportation LLC did not receive FY24 Government Funding.

Manager's Recommendation: No Recommendation

Title of ASL: MUSE Winston-Salem

Net County Dollars	\$250,000
Revenue	\$ -
Expenditure	\$250,000

Description of Request:

MUSE Winston-Salem—the Museum of Understanding, Storytelling, & Engagement (MUSEws)— is requesting a total of \$250,000 in County funding for FY25.

MUSEws is conducting a capital campaign with a preliminary budget of \$2.6 million to renovate its new downtown home (located in the City of WS-owned building at 226 South Liberty Street) and transform it into a community history museum that will host dynamic exhibitions, curated conversations, and public programs and performances in a welcoming place where everybody's story matters.

The funds requested from the county would help to renovate 13,000 square feet of space; to design, fabricate, and install historical exhibits and immersive visitor experiences in two main galleries; to upfit a flexible multipurpose "community room" gallery with capacity to host traveling exhibitions, curated conversations, public programs and cultural performances, field trips, and other community gatherings; and to improve the building's facade and lobby. MUSEws is currently finalizing design and construction plans and will begin construction in January 2025, installing exhibits in mid-2025, and opening to the WS/FC public in late 2025.

In all that MUSEws does, it will center its Vision "to unite our community through a deeper understanding of history and therefore each other, where all people, curious about the experiences of others, can connect and belong, so that we may fulfill our potential as one city, reaching confidently toward its future while rooted proudly in its past."

MUSEws did not receive FY24 Government Funding.

Manager's Recommendation: No Recommendation

Board Action: BOCC approved \$50,000

Title of ASL: Neighborhood's Hands

Net County Dollars	\$150,000	
Revenue	\$ -	
Expenditure	\$150,000	

Description of Request:

Neighborhood's Hands is requesting \$150,000 in FY25 to assist with its Workforce Development Program. Funding would be used to assist residents with computer training, allow residents to attend job skills & job interviewing seminars, help residents to establish resumes for potential employers, thereby, assisting them to obtain gainful employment, along with their transportation if needed. Funding would also be used to hire additional employment coordinators to assist the residents through the program.

In FY24, Neighborhood's Hands received \$100,000 for Workforce Development and \$200,000 for Food Pantry.

FY24 Government Funding for Agency:

FY24 General Fund Funding	Total Funding
Special Appropriations	\$100,000

FY24 Total Local Government Funding	Total Funding
Forsyth County ARPA	\$200,000

FY24 Total Funding from Local Government	\$300,000

Manager's Recommendation: No Recommendation

Board Action: BOCC approved \$100,000

<u>Title of ASL</u>: Neighbors for Better Neighborhoods

Revenue - Net County Dollars	\$ - \$120,000
	\$ -
Expenditure	\$120,000

Description of Request:

Neighbors for Better Neighborhoods (NBN) is requesting a total of \$120,000 in Special Appropriation funding in FY25.

The Forsyth County Community Wellness and Violence Prevention Initiative by Neighbors for Better Neighborhoods (NBN) targets social determinants of health, prioritizing teens' and young adults' mental wellbeing in areas with toxic stress and heightened crime. NBN advocates a proactive, holistic approach to community wellness by leveraging insights from ongoing work and health models, including Cure Violence. Strategically focusing on the migration of residents from concentrated poverty neighborhoods to rural areas, NBN is continuing to improve the Social Determinants of Health in Forsyth County.

GOALS/OBJECTIVES:

- 1. Mental Health and Trauma-Informed Support:
- 2. Social Determinants of Health Assessment:
- 3. Community Engagement and Education:
- 4. Youth Mentorship Programs:
- 5. Crisis Response and De-Escalation Training:
- 6. Aftercare and Long-Term Support:

COUNTY FUNDS ALLOCATION:

- 1. Program Implementation and Mental Health Workshops:
- 2. Community Engagement and Education:
- 3. Crisis Response and De-Escalation Training:
- 4. Aftercare and Long-Term Support:

TIMELINE FOR IMPLEMENTATION:

July - December (2024): Initiate mental health workshops, assessments, and educational programs. January - June (2025): Expand mentorship, crisis response, and aftercare for sustained positive outcomes.

This initiative envisions a comprehensive strategy, integrating mental health support, community engagement, and strategic interventions, promoting overall well-being and violence prevention.

FY24 Government Funding:

FY24 General Fund Funding	Total Funding
Special Appropriations	\$100,000

FY24 Total Local Government Funding	Total Funding
Forsyth County ARPA	\$1,080,398
City of Winston Salem ARPA	\$750,000

FY24 Total Funding from Local Government	\$1,930,398

Manager's Recommendation: No Recommendation

Title of ASL: Old Salem, Inc.

Net County Dollars	\$125,000	
Revenue	\$ -	
Expenditure	\$125,000	

Description of Request:

We are requesting a total of \$125,000 for three programs:

- 1. A pilot program with the WSFCS to fund field trips for Title I elementary school third graders (\$25,000)
- 2. The second phase of our ongoing AV/lighting needs to improve sound and lighting for in-person programming (schools group visits, tours, conferences, seminars, etc.) and to make Old Salem programming accessible by livestreaming and recording of video that can be played at a later date (\$40,000)
- 3. Support for retaining current staff. (\$60,000)

The objective for the first two items is to increase accessibility to the important programming that Old Salem offers on the history of the people who lived in the town of Salem, including the Moravians, the enslaved and later freed and indigenous people. Ongoing support for salaries, with a focus on retaining current staff, will help continue to build back from the dramatic losses took while being fully or partially closed due to the pandemic from 2020 until 2022.

FY24 Government Funding for Agency:

FY24 General Fund Funding	Total Funding
Special Appropriations	\$100,000

FY24 Total Local Government Funding	Total Funding
Forsyth County ARPA	\$391,875
City of Winston Salem ARPA	\$731,813
City of Winston Salem FY24 Budget	\$212,870

FY24 Total Funding from Local Government	\$1,436,558

Manager's Recommendation: No Recommendation

Board Action: BOCC approved \$125,000

<u>Title of ASL</u>: Piedmont Triad Film Commission

Net County Dollars	\$ 30,000
Expenditure Revenue	\$ 30,000

Description of Request:

The mission of the Piedmont Triad Film Commission is to create job opportunities, generate revenues, elevate regional visibility, and advocate economic development within the Piedmont Triad counties. To accomplish these goals, the Piedmont Triad Film Commission promotes and markets the twelve-county region in order to recruit and facilitate the production of feature films, television programs and commercials in the region.

To enhance the ability of the Film Commission to recruit film and still photography productions to Forsyth County, the Piedmont Triad Film Commission requests \$30,000 in County funding for FY25.

Cuts to the North Carolina film incentive have negatively impacted the recruitment of large production projects, however, the Film Commission with a total budget of \$120,000, recruited and facilitated several independent films, commercials and still photography shoots to the area over the last year. These productions created \$25.4 million of direct local expenditures and employed local crew technicians.

FY24 Government Funding for Agency:

FY24 General Fund Funding	Total Funding
Community and Economic Development Dept	\$35,000

FY24 Total Local Government Funding	Total Funding
City of Winston Salem FY24 Budget	\$37,910

FY24 Total Funding from Local Governmen	nt \$72,910

Manager's Recommendation: No Recommendation

Board Action: BOCC approved \$30,000

Title of ASL: Reynolda House, Inc.

Net County Dollars	\$ 75,000
Revenue	\$ -
Expenditure	\$ 75,000

Description of Request:

Reynolda House requests \$75,000 from Forsyth County to support the Museum's efforts to provide free admission for Forsyth County library card holders and those receiving SNAP/EBT benefits, as well as strengthen efforts to educate visitors. Funding will underwrite lost revenue from free admissions and support two critical staff members who welcome, orient, and engage with visitors, so that all local residents feel encouraged to find delight and renewal at Reynolda.

With an investment from Forsyth County, the Museum will be empowered to advance its mission to explore the beauty and complexity of the American story in a space that fosters belonging and to advance its long-term strategic directions, namely to 1) evolve with our visitors, 2) uphold excellence in practice and place, 3) create an environment where people thrive, and 4) align finances with aspirations. With your support, Reynolda House and Forsyth County will advance our shared goals to support a community which is safe and healthy, convenient and pleasant to live in, with educational, cultural, and economic opportunities for all.

Reynolda House, Inc. received \$5,000 in the FY24 Adopted Budget.

FY24 Government Funding for Agency:

FY24 General Fund Funding	Total Funding
Special Appropriations	\$5,000

FY24 Total Funding from Local Government	\$5,000

Manager's Recommendation: No Recommendation

Title of ASL: RiverRun International Film Festival

Revenue Net County Dollars	\$ - \$ 15,000
_	
Expenditure	\$ 15,000

Description of Request:

The RiverRun Film Festival is requesting \$15,000 from the County for FY24. Funds will be used to continue presenting its festival and year-round programing.

RiverRun's vision is to unite communities through film. In the past six years, programming has expanded to connect fully with the community through the annual festival, the Indie Lens Pop-Up Series, Films with Class, and year-round screenings.

Goals include:

- Increase number of participants served annually via our festival & year-round screenings.
- Further increase virtual screenings offered to the community.
- Further increase the number of free screenings offered to the community.
- Increase community partnerships to ensure we reach all segments of the Winston-Salem/Forsyth County population.

FY24 Government Funding for Agency:

FY24 General Fund Funding	Total Funding
Special Appropriations	\$15,000

FY24 Total Local Government Funding	Total Funding
City of Winston Salem FY24 Budget	\$45,920

I	FY24 Total Funding from Local Government	\$60,920

Manager's Recommendation: No Recommendation

Board Action: Approved – One Time Funding

<u>Title of ASL</u>: Senior Services, Inc.

Net County Dollars	\$ 400,000
Revenue	\$ -
Expenditure	\$ 400,000

Description of Request:

Senior Services Inc. is requesting \$400,000 for their Meals-on-Wheels program for FY25.

Senior Services provides a variety of services that assists the county's most vulnerable seniors to remain at home by providing home-delivered meals rather than being placed in skilled or nursing care facilities. Based on information obtained from the agency, over the last 20 years, 90% of the organization's expenses have gone to direct services with only 10% to combined fundraising and administrative expenses. To minimize costs, Senior Services currently relies on 1,700 community volunteers to help seniors in a variety of ways.

In FY16, the Board of Commissioners increased the allocation for Senior Services by \$175,000 which was designated totally for the Meals-on-Wheels program. This increased the total County appropriation to Senior Services to \$325,000 in continuing funds: \$50,000 for general operating support and \$275,000 for the Meals-on-Wheels program. Funding increased by \$45,000 in FY17 to \$370,000 and increased to \$375,000 in FY22. In FY22, an additional \$200,000 was approved for their Creative Connections Campaign. Again, the FY23 Adopted Budget included \$380,000 for Senior Services and the FY24 Adopted Budget included \$375,000.

FY24 Government Funding for Agency:

FY24 General Fund Funding	Meals on Wheels	Total Funding
Special Appropriations/Aging Services	\$325,000	\$375,000
Department of Social Services	\$80,000	\$231,753

FY24 Total Local Government Funding	Meals on Wheels	Total Funding
Home and Community Care Block Grant (HCCBG)	\$445,470	\$1,349,287
Forsyth County ARPA	\$0	\$2,500,000
City of Winston Salem ARPA	\$0	\$450,000

FY24 Total Funding from Local Government	\$850,470	\$4,906,040

Manager's Recommendation: No Recommendation

Board Action: \$385,000 Approved - One Time Funding

<u>Title of ASL</u>: S.G. Atkins Community Development Corp.

Net County Dollars	\$ 200,000
Revenue	\$ -
Expenditure	\$ 200,000

Description of Request:

S.G. Atkins Community Development Corporation (SGACDC) is requesting a total of \$200,000 in County funding for FY25.

SGACDC is a non-profit organization started by Winston-Salem State University and is currently expanding the popular Enterprise Center shared-use commercial kitchen with a \$1 million grant for construction from the Economic Development Administration and a \$300,000 matching grant from Forsyth County. \$200,000 more funds are needed for staff expansion.

The new 4,000 square foot kitchen will be finished in October 2024 and will serve up to 50 new kitchen users. To accommodate demand, SGACDC organization needs to build staff capacity to provide management of new users, train users of new equipment and maintain compliance with the Division of Environmental Health food establishment regulations. Integrating the new shared-use kitchen will require additional staff - an administrative/financial specialist and a kitchen operations specialist. These two positions will fill out the SGACDC leadership team and ensure that the organization will be able to manage existing and new projects.

This year, in addition to the shared-kitchen opening, SGACDC is partnered with another non-profit to construct a multi-family structure to house four families, and will complete to four single-family homes between July 1, 2024, and June 30, 2025. Adding new staff with the expanded kitchen and housing production is necessary for successful management of these projects. The three full-time business counselors are at capacity providing workshops and individual counseling to a client database of over 400 Black-owned and women-owned businesses.

FY24 Government Funding for Agency:

FY24 Total Local Government Funding	Total Funding
Forsyth County ARPA	\$758,500
City of Winston Salem ARPA	\$600,000

FY24 Total Funding from Local Government	\$1,358,500

Manager's Recommendation: No Recommendation

Title of ASL: Smart Start of Forsyth County

Revenue Net County Dollars	\$ - \$123,009
Revenue	\$ -
Expenditure	\$123,009

Description of Request:

Smart Start of Forsyth County is requesting a total of \$123,009 in County funding for FY25 for its Career Pathways Intiative.

The Career Pathways Initiative's specific services include four (4) key components: on-the-job learning, job-related training, professional development, and coaching. These services will be available over the first funded years, including curricular education and training, success coaching in workforce development (W.F.D.), professional certification, and job placement through apprenticeship for participating childcare providers. The program's ultimate goal is to equip participants with an associate degree in early childhood education, Child Development Associate (C.D.A.) credentials, a developing understanding of the Quality Rating Improvement System (Q.R.I.S.) standards, and hands-on preparation as an early childcare professional serving children aged 0-8. Through this trajectory, the Career Pathway Initiative aims to solve the Forsyth County landscape's shortage of early childcare workers.

To achieve these goals, the Career Pathway Initiative (C.P.I.) will establish an advisory committee with various stakeholders to provide services that work to construct an Early Childhood Education Workforce Development pipeline. These potential stakeholders will include, but are not limited to, Private childcare, Family Services, NC Pre-Kindergarten, Winston-Salem/Forsyth County School system, Forsyth Tech Community College, the Council of Professional Recognition (C.D.A. Council), N.C. Community College System, the Pre-Kindergarten Priority, and Greater Winston-Salem, Inc. This advisory committee will be developed through a series of meetings that will continue throughout C.P.I. programming.

Additionally, the Career Pathway Initiative will develop an apprenticeship program in collaboration with Apprenticeship NC, a collaborative effort between N.C.'s Department of Labor and the N.C. Community College System. As a registered apprentice, participants will be able to meet an employer's needs while receiving a progressive wage scale. Apprenticeship NC will provide an apprenticeship consultant who will guide the development of the program and liaise with agents of the local community college system for educational instruction.

The Career Pathway Initiative aims to recruit up to 10 childcare providers, including those in the Place Matters footprint—additionally, a C.P.I. The manager will recruit up to 15 potential participants for the apprenticeship.

FY24 Government Funding for Agency:

FY24 Total Local Government Funding	Total Funding
Forsyth County ARPA	\$3,700,000
City of Winston Salem ARPA	\$1,010,000

FY24 Total Funding from Local Government \$4,710,000
--

Manager's Recommendation: No Recommendation

Title of ASL: The Shepherd's Center

Revenue	\$ -
Net County Dollars	\$65,000

Description of Request:

The Shepherd's Center of Greater Winston-Salem and the Shepherd's Center of Greater Kernersville are requesting a total of \$65,000 in County funding for FY25. Of the total funding request, \$40,000 would be for the Shepherd's Center of Greater Winston-Salem and \$25,000 for the Shepherd's Center of Kernersville.

Both receive limited funding from the State through the Home and Community Care Block Grant (HCCBG) program and State General Purpose Funding, which accounts for less than 10% of their total operating budgets. The Shepherd's Center is an interfaith ministry that promotes and supports successful aging by providing direct services with a focus on healthy aging, volunteer opportunities, and enrichment programs for older adults.

Services include health and wellness senior center activities, transportation, minor home repairs and support services for family caregivers.

FY24 Government Funding for Agency:

FY24 General Fund Funding	Total Funding
Special Appropriations/Aging Services	\$55,000

FY24 Total Local Government Funding	Total Funding
HCCBG	\$139,062
Forsyth County ARPA	\$300,000
City of Winston Salem FY24 Budget	\$15,000

FY24 Total Funding from Local Government	\$509,062

Manager's Recommendation: No Recommendation

Board Action: \$35,000 Approved for Shepherd Center Winston Salem and \$24,000 Approved for Kernersville – One Time Funding

Title of ASL: The Wells Center, Inc. for Women in Transition

Net County Dollars	\$ 200,000
Expenditure	\$ 200,000
Revenue	\$ -

Description of Request:

The Wells Center, Inc. for Women in Transition is requesting a total of \$200,000 in County funding for FY25.

The Ray of Hope Project is a transformative initiative by the Wells Center. It aims to empower approximately 50 women, who were previously inmates at the Forsyth Detention Center, by providing them with a life-changing opportunity. The main objective of this project is to reintroduce women that have been incarcerated at the Forsyth detention center and are set to be released back to society.

Funds will be used to send the women to reputable rehab centers across North Carolina. This is to recalibrate their minds and set them up to be useful in society. The funds will also help to organize aftercare support programs to initiate a reintegration process for them.

The Wells Center aims to achieve this in 3 phases over the space of 9 months between March - November 2024. The first phase is to take in 20 women, while the last 2 phases will take in 15 women each.

Method: To achieve all these, we will take the following steps:

Needs Assessment and Selection:

- a. Collaborate with Forsyth jail to identify eligible candidates seeking recovery from substance abuse.
- b. Conduct interviews and assessments to determine individual needs and readiness for rehabilitation.
- c. Select women committed to addressing and overcoming their substance abuse challenges. We will do this in 3 tranches. First batch will be 20, second batch 15, and third batch will be 15.

Rehabilitation Placement:

- a. Research and partner with reputable rehab centers in North Carolina.
- b. Match participants to appropriate programs based on their specific needs and preferences.
- c. Facilitate the enrollment process, including coordinating transportation and handling logistics.

Aftercare and Reintegration Support:

- a. Develop an aftercare plan in coordination with rehab centers for each participant.
- b. Connect participants with local support groups, recovery mentors, and community resources.
- c. Provide ongoing counseling and monitoring to support long-term recovery and successful reintegration.

By supporting this project, we can create a positive impact on the lives of these women, fostering their well-being and contributing to a healthier community.

FY24 Government Funding for Agency:

FY24 Total Local Government Funding	Total Funding
Opioid Settlement Fund	\$34,824
City of Winston Salem FY24 Budget	\$5,000

FY24 Total Funding from Local Government	\$39,824

Manager's Recommendation: No Recommendation

Title of ASL: The Winston-Salem Symphony

Net County Dollars	\$ 25,000
Revenue	\$ -
Expenditure	\$ 25,000

Description of Request:

The Winston-Salem Symphony is requesting a total of \$25,000 in County funding for FY25.

The Winston-Salem Symphony (WSS) plans to reintroduce a family concert series in Forsyth County for the 2024-25 year, specifically designed for young children and their families. The series will feature two family concerts:

- Sleepover at the Museum (Oct. 4-5, 2024): This concert will be held at Kaleideum in October, with performances on Friday evening and Saturday morning. The concert is based on Karen LeFrak's children's book "Sleepover at the Museum" and is a multimedia experience that combines music and storytelling. The story follows Mason as he celebrates his birthday with a sleepover at the museum, exploring different exhibits to find the perfect place to spend the night. Young audience members can be a part of Mason's birthday sleepover fun by wearing their favorite pajamas to the concert (note that attendees will not actually sleep at the museum; that is just the name of the book/composition.)
- 2. Peter and the Wolf (April 12, 2025): The second concert will feature Sergei Prokofiev's perennial favorite "Peter and the Wolf" for orchestra and narrator. The concert will take place in April at John Fitzpatrick Auditorium at Kernersville Elementary, with two performances that afternoon if demand is high enough. This classic musical tale and all the animal characters will be brought to life by the Winston-Salem Symphony, providing a captivating experience for children and their families.

The primary goal of this project is to ensure that diverse families and children of all ages can experience and benefit from live music. Both concerts have educational components; "Sleepover at the Museum" has its own curriculum guide and encourages literacy as a children's book while "Peter and the Wolf" introduces each orchestral instrument as a different animal character and has accessible book adaptations. Both events will provide opportunities for children to experience the excitement and joy of watching a live orchestra with their family members.

To make these concerts accessible to all, county funds will be used to offset musician fees. This will allow the WSS to adopt a "pay what you will" pricing model, ensuring that families of all economic backgrounds can enjoy these cultural and educational experiences.

The implementation of this project will take place over the course of the 2024-25 season. Venues and guest artists will be contracted in spring and summer 2024 and marketing campaigns for families will primarily be in the month before each event.

The Winston-Salem Symphony did not receive FY24 Government Funding.

Manager's Recommendation: No Recommendation

Title of ASL: Triad Cultural Arts, Inc.

Net County Dollars	\$ 101,150
Expenditure Revenue	\$ 101,150

Description of Request:

Triad Cultural Arts, Inc. is requesting a total of \$101,150 in County funding for FY25.

Triad Cultural Arts, Inc. is seeking funding for the African American Heritage Collective (AAHC), an educational initiative dedicated to shaping a narrative of Black life in Forsyth County for the betterment of our community. The primary objective of AAHC is to offer essential and readily accessible resources and immersive experiences to educators for students. Our goal is to highlight and celebrate the rich heritage of local Black Americans, fostering an environment where diversity is embraced, and students are empowered to drive meaningful change. The resources provided by AAHC encompass:

Pop Up Museums and Salons: – A series of traveling Black History exhibits which include pull-up banners, video, and online exhibits. Salons include a school assembly with a speaker and/or performing arts.

- The Wellness Keepers A photographic exhibit of local physicians to serve as celebration and to inspire a new generation of health care professionals.
- The Green Book The highlights the local significant sites related to American travel during the "Jim Crow" era of legal segregation.
- Rooted In Race: A Community's Journey to School Integration An exhibit that explores school desegregation and the efforts to improve school quality in Winston-Salem.
- Sankofa A panel exhibit that looks back at local activism, 19th century churches, historically black schools, and 20th century businesses and a look forward to the future.
- Heritage Site Visits Two tangible remnants of the past, offer a glimpse into our community's struggles, triumphs, and evolution over time.
- The Shotgun House Legacy Site Restored, architecturally significant shotgun house located in Happy Hill, the city's first planned Black neighborhood.
- The Oak Grove School Restored African American one room schoolhouse dating back to 1910.
- Cultural Tours Tours of key landmarks, cultural centers and some of the city's most treasured historic gems.

The funds will be used to (1) hire an Education Programs Manager to direct and manage the research, development and design and oversee the implementation; (2) purchase supplies for exhibit materials and (3) cover some fees for students from Title 1 schools. Timeline would be as follows:

- July/August Hiring of the Education Programs Manager
- September-December Research and design phase. Scheduling of exhibits and tours. Awareness campaign
- January May Exhibits go out to organizations, tours and heritage site visits are held.

Triad Cultural Arts, Inc. did not receive FY24 Government Funding.

Manager's Recommendation: No Recommendation

Title of ASL: Triad Restorative Justice

Net County Dollars	\$ 23,000
Revenue	\$ -
Expenditure	\$ 23,000

Description of Request:

Triad Restorative Justice (TRJ) is requesting a total of \$23,000 in County funding for FY25.

TRJ's Restorative Aggression Replacement Training (RESTART) was created for undisciplined &/or delinquent youth ages 11-18 with moderate-high risk for gang involvement, criminal activity or escalated behavior problems at school & demonstrate anger management needs. Program combines restorative conferencing with Aggression Replacement Training (ART), a 10-week, 3-hour per week, training program for youth. Curriculum is evidence-based & features three interrelated components. In addition to classes, youth & family participate in restorative dialogs as part of intake & completion process.

TRJ requests funds to expand RESTART. Currently TRJ is funded by JCPC to provide services to 32 youth FY 2024-25. That number does not meet the need, evidenced by our referral numbers. This year we reached 32 youth early in February.

FY 2023-24 TRJ intentionally nurtured relationships with SROs resulting in significantly increased SRO referrals. That means decreased referrals to DJJ, which is great! However, TRJ had to pull back from SRO relationship building due to lack of capacity/resources to meet the increased number of referrals.

County funding would allow TRJ to provide RESTART to an additional 10 youth.

RESTART goals:

- Help youth develop self-management skills, including anger management, to improve capacity to respond positively & constructively in challenging situations
- Help youth develop interpersonal, pro-social skills to increase capacity to participate positively as a community member
- Help reduce gang & crime activity in WS/FC via prevention & lower recidivism rates
- Support School-Justice Partnership initiative to offer services that do not fuel the school-to-prisonpipeline

FY24 Government Funding for Agency:

FY24 General Fund Funding	Total Funding
Youth Services (Juvenile Crime Prevention Council)	\$66,534

FY24 Total Funding from Local Government	\$66,534
--	----------

Manager's Recommendation: No Recommendation

<u>Title of ASL</u>: Union Community Development Corporation

Net County Dollars	\$ 350,000
Revenue	\$ -
Expenditure	\$ 350,000

Description of Request:

Union Community Development Corporation is requesting a total of \$350,000 in County funding for FY25.

Union CDC will provide an extended STEAM After-School Achievement Program: Emphasizing Literacy, Math, and Technology learning experiences and skills. The After-school program is defined as a safe space, with structured activities that convene regularly during the hours after school and offer activities to help children learn in a fun, creative environment and develop into responsible youth through our social and emotional learning (SEL).

Activities will cover topics such as reading, math, science, and the arts using technology(computers, smart boards). Programs will also offer new experiences such as community service, tutoring, and mentoring opportunities for students of the qualified census tract in grades k-12.

Manager's Recommendation: No Recommendation

Board Action: \$100,000 Approved - One Time Funding

Title of ASL: United Way of Forsyth County

Net County Dollars	\$ 500,000
Revenue	\$ -
Expenditure	\$ 500,000

Description of Request:

United Way of Forsyth County (UWFC) is requesting a total of \$500,000 in County funding for FY25.

The proposal outlines the initiative to establish the UWFC CEC in partnership with the YMCA Reach Center, aiming to address economic and educational disparities through a comprehensive, place-based approach. Community empowerment is a process of enabling residents to increase control over their lives, typically through engagement, ownership, and action that explicitly aims at social and economic justice. It adopts a holistic, family-centered approach, emphasizing education and economic mobility.

Inspired by the United Way Family Success Center model, the CEC plans to offer job training, financial counseling, a two-generational coaching approach, initiatives for education and lifelong learning, health wellness and fitness programs, and community empowerment strategies. At the core of the UWFC CEC are three main pillars. First, to foster Economic Mobility by offering tailored programs that range from job training to financial counseling. Next, Education remains a focal point, with initiatives to provide high-quality Pre-K, and lifelong learning opportunities for the entire family. Lastly, understanding the multifaceted challenges families face, UWFC will provide family-centered Wraparound Services to families enrolled in our pre-kindergarten program hosted at the Winston Lake YMCA.

The United Way of Forsyth County proposal details a phased implementation strategy with a 24-month timeline which stresses community engagement, leveraging existing partnerships, extensive training, and implementing a strong evaluation framework to ensure sustainability and effectiveness. Our request from Forsyth County is for \$500,000 toward our overall budget of \$1.7 million. This appropriation would include, \$50,000 for community engagement and user-centered design, \$300,000 for renovations and furnishing for the pre-k classrooms, \$25,000 for developing strategic partnerships and agreements, \$50,000 for program development and curriculum design; and \$75,000 toward comprehensive training on Family Centered Coaching for all staff and partner agencies.

FY24 Government Funding for Agency:

FY24 General Fund Funding	Total Funding
Special Appropriations	\$10,000

FY24 Total Local Government Funding	Total Funding
City of Winston Salem ARPA	\$358,955
City of Winston Salem FY24 Budget	\$202,930

FY24 Total Funding from Local Government	\$571,885

Manager's Recommendation: No Recommendation

Title of ASL: United Way of Forsyth County

Net County Dollars	\$ 50,000
Revenue	\$ -
Expenditure	\$ 50,000

Description of Request:

United Way of Forsyth County is requesting a total of \$50,000 in County funding for FY25.

United Way of Forsyth County's Partnership for Prosperity (P4P) Initiative seeks to build upon the momentum established by successfully implementing its Moving Families Forward model in the Castle Heights neighborhood by expanding into a new community, Salem Gardens. However, P4P has faced difficulty fully engaging with Salem Gardens residents despite clear enthusiasm due to a myriad of barriers rooted in the justice system. This project establishes programming to help residents address the specific urgent civil legal needs they have identified through surveys and community conversations. Because P4P has had a strong presence in Salem Gardens since Summer 2023, program implementation can begin immediately. Funds will secure legal counsel and workshop facilitators focusing on critical areas impacting residents' employability and housing stability: driver's license restoration, expunging criminal charges/convictions, eviction prevention, code enforcement, landlord-tenant rights, and fair housing policies. Funds will also ensure equitable access to programming by removing barriers such as childcare, transportation, food, or lost wages from attending a workshop or clinic session. A portion of funds will support the P4P Community Engagement Associate and P4P Executive Director's time spent organizing and facilitating project activities.

This program's goals are to:

- Host workshops on tenants' rights and responsibilities.
- Establish systems for residents to report unaddressed repairs collectively.
- Create a committee to oversee the allocation and usage of community resources to ensure they are not withheld or misused by property managers.
- Provide legal representation for residents facing retaliatory evictions and share eviction prevention strategies.
- Raise emergency funds to provide rent payments or legal fees to families facing imminent eviction.
- Host clinics focused on unlicensed driving, explaining legal processes, and providing license restoration assistance.
- Collaborate with local policymakers and law enforcement to advocate for reforms in policies targeting unlicensed drivers and enforcing punitive measures.
- Host clinics to help individuals expunge past offenses and reintegrate into society.

FY24 Government Funding for Agency:

FY24 General Fund Funding	Total Funding
Special Appropriations	\$10,000

FY24 Total Local Government Funding	Total Funding
City of Winston Salem ARPA	\$358,955
City of Winston Salem FY24 Budget	\$202,930

FY24 Total Funding from Local Government
--

Manager's Recommendation: No Recommendation

Title of ASL: United Way of Forsyth County

Revenue	\$ -
Net County Dollars	\$ 30,000

Description of Request:

United Way of Forsyth County is requesting a total of \$30,000 in County funding for FY25.

United Way of Forsyth County (UWFC) plays a pivotal role in addressing homelessness through its system-wide support and coordination of the Continuum of Care. UWFC has long been the regional coordinator for NC-500, managing a collaborative partnership with agencies providing case management for rapid re-housing. UWFC is committed to sustaining its role as a backbone organization helping to convene partners, collaborate on solving the causes of homelessness, and catalyze change in our community as we work to end homelessness by strengthening the capacity of the CoC system. This commitment is underpinned by a strategy to leverage diverse funding sources, ensuring the long term viability of our initiatives.

With an experienced leadership team, the System Coordination program aims to enhance the effectiveness and efficiency of homelessness services through the CoC. This aligns with UWFC's broader mission to unite the community and its resources to solve problems no one organization can address alone.

The System Coordination Program currently supports over 150 individuals from 40 agencies working toward common goals like reducing chronic homelessness and enhancing systems efficiency. System Coordination includes providing leadership to the CoC in the implementation of the WSFC CoC Strategic Plan. Key goals for 24/25 are:

- Achieve Functional Zero for Chronic Homelessness and Veterans
- Aid shelters in reducing the average duration of shelter stays with a long-term goal of under 60 days
- Develop CoC-wide diversion strategies to lower new admissions to homelessness
- Assist the CoC in regularly conducting a gap analysis and formulating strategic plans to address identified gaps
- Advocate for the preservation and increase of affordable housing for those experiencing homelessness and housing instability

System-wide coordination includes the administration of the Forsyth Rapid Re-Housing Collaborative (FRRC). This multi-agency project provides supportive services to homeless individuals using a housing-first approach and collects and evaluates data on homeless services.

FY24 Government Funding for Agency:

FY24 General Fund Funding	Total Funding
Special Appropriations	\$10,000

FY24 Total Local Government Funding	Total Funding
City of Winston Salem ARPA	\$358,955
City of Winston Salem FY24 Budget	\$202,930

	FY24 Total Funding from Local Government	\$571,885
--	--	-----------

Manager's Recommendation: No Recommendation

Title of ASL: Winston-Salem Permaculture Collective

Net County Dollars	\$ 26,000
Revenue	\$ -
Expenditure	\$ 26,000

Description of Request:

Winston-Salem Permaculture Collective is requesting a total of \$26,000 in County funding for FY25.

In order to encourage local food production and waste reduction, Winston-Salem Permaculture Collective will be creating a local Community Composting Program. Winston-Salem Permaculture Collective will collect food scraps from neighbors within 1/2 mile of the Southside Food Forest and Community Garden in Southside Winston Salem. This will be done with the most sustainable method possible, via an ebike with a bike trailer.

Compost will be returned in equal measure to households which ask for it; the rest will be used in Southside Food Forest.

Winston-Salem Permaculture Collective intended impact is 50-100 residences in the first year; assuming 1/2 of a 5-gallon bucket of food waste per household per week, this would be 6250-12500 gallons of food waste removed from landfills per year.

Funding is for materials, one part-time staff member, and marketing. Compost will be handled at Southside Food Forest and Community Garden.

Winston-Salem Permaculture Collective did not receive FY24 Government Funding.

Manager's Recommendation: No Recommendation

Title of ASL: Winston-Salem Permaculture Collective

Neveride	Y
Expenditure	\$ 51,000
Revenue	\$ -

Description of Request:

Winston-Salem Permaculture Collective is requesting a total of \$51,000 in County funding for FY25.

Funding is for the Help a Neighbor Plant a Fruit Tree Program.

Purpose – to increase tree canopy, local food production, and biodiversity by helping property owners in EPA disadvantaged areas plant a fruit tree on their property, as well as several support species. The support roles for the fruit tree are as follows - 3x ground cover; 3x pollinator attractor; 1x predator species attractor. The money from this grant will also fund soil and mulch transportation to the property sites. The intended impact is 250 homes.

Materials/Operational Expenditures -

- One part time (15 hrs/wk) staff member, for a duration of one year 20000
- Trailer for moving mulch and soil 1000
- Mulch, 20 cu yd 900
- Topsoil, 16 cu yd 1120
- Marketing Materials 850
- Hoophouse for Plant Propagation and Storage 3500
- Fruit trees (apple, peach, pear, plum, cherry), 50 each 12500
- Ground cover species (phlox, ajuga, heuchera, strawberry, foamflower), 150 of each 6600
- Pollinator attractors (Coneflower, Columbine, Bee Balm, Milkweed, Penstemon), 150 of each 6750
- Predator species attractor (wild carrot, yarrow, lavender, goldenrod, dill), 50 of each 1905

Timeline -

After approval in June/July, hiring of a staff member will begin immediately. Marketing will begin with laminated posters in high foot traffic areas (100 posters budgeted for). There will be rolling applications for fruit tree installation. These plants can be planted year-round. The project's conclusion will be when we run out of viable plants.

Winston-Salem Permaculture Collective did not receive FY24 Government Funding.

Manager's Recommendation: No Recommendation

Title of ASL: YMCA of Northwest North Carolina

Net County Dollars	\$ 500,000	
Revenue	\$ -	
Expenditure	\$ 500,000	

Description of Request:

The YMCA of Northwest North Carolina respectfully requests \$500,000 in capital funding from Forsyth County to support the transformation of the Winston Lake Family YMCA into the REACH Center. The REACH Center, a multi-service provider and resource access hub, is designed to significantly reduce disparities in East Winston, a community predominantly inhabited by people of color, by providing integrated vital services and addressing the social determinants that affect lifelong outcomes.

The YMCA Raised over \$4.4 Million, including \$1 Million in ARPA funding from Forsyth County, in support of this transformative project. The YMCA have also developed partnerships with Novant Health, Goodwill, the United Way and other providers to offer their services at the REACH Center. However, escalating costs and critical infrastructure challenges have led to a funding shortfall. This request for \$500,000 is to address unforeseen plumbing issues encountered during the construction planning. Additional support from the County is pivotal in overcoming these hurdles, ensuring the project's completion within the stipulated timeline of June 2024 to early 2025. This investment will significantly contribute to the well-being and upliftment of the East Winston community, marking a significant step towards equitable health access and economic opportunity.

FY24 Government Funding for Agency:

FY24 Total Local Government Funding	Total Funding
Forsyth County ARPA	\$1,000,000
City of Winston Salem ARPA	\$950,000

FY24 Total Funding from Local Government	\$1,950,000

Manager's Recommendation: No Recommendation

Board Action: \$50,000 Approved - One Time Funding

Title of ASL: Whole Man Ministries

Net County Dollars	\$ 109,000	
Revenue	\$ -	
Expenditure	\$ 109,000	

Description of Request:

Whole Man Ministries is requesting a total of \$109,000 in County funding for FY25.

The Housing for Our Heroes Project has positioned Whole Man Ministries with an initiative that provides affordable permanent housing to homeless veterans with transitional services and now with the opportunity to provide shared housing with wraparound services to even more homeless veterans in Forsyth County. Since its founding in 2013, the Housing for Our Heroes Project has provided 23 homeless veterans and their families with permanent housing and supportive services like, but not exclusive to, job readiness coaching, homebuyer and home maintenance counseling, credit counseling, and financial planning with case management.

Whole Man Ministries mission is to help end veteran homelessness and create first-time homeowners. And now, with the recent construction of an 8 BR/7 BA home, Whole Man Ministries is looking to expand this project to be able to provide supportive housing for homeless veterans to become self-sufficient, employed, and prepare them to move into a permanent residence. The proposed project will initially provide transitional housing for 5 homeless veterans and after 30-45 days to ensure a smooth transition the project will be able to provide transitional housing for 10-14 homeless veterans. This supportive housing model will provide, but not limited to, transitional housing for veterans, 3 meals a day 7 days a week, electricity and water, cable and internet access, and transportation. The requested \$109,000 will be leveraged in the following ways: \$20,000 to employ a part-time house manager, \$10,000 for a part-time custodian, \$5,000 for a part-time chef, \$62,000 to provide housing and services like water, food, cable, computers, laundry rooms, kitchen and bathroom supplies, and \$12,000 to install a backyard fence for privacy. The requested funds will be used over the course of one fiscal year. This project is unique and one of a kind to answer the much-needed demands of homelessness. The funds will help open a new avenue for the County to address the growing population of homelessness and give a pilot for others to follow.

Goal of 10-14 homeless persons a year to benefit from this project, year after year. A gift that keeps on giving.

FY24 Government Funding for Agency:

FY24 Total Local Government Funding	Total Funding
Forsyth County ARPA	\$35,000
City of Winston Salem ARPA	\$450,000

	FY24 Total Funding from Local Government	\$485,000
--	--	-----------

Manager's Recommendation: No Recommendation

Board Action: No Action Taken

Title of ASL: Winston-Salem Industries for the Blind

Revenue	\$ - 	
Net County Dollars	\$ 150,000	

Description of Request:

IFB Solutions is requesting grant funding from the County for \$150,000 to assist in renovating and expanding the existing Winston-Salem property (at 7730 North Point Drive) to sustain over 500 jobs for North Carolina citizens living in and around Forsyth County, many of whom are blind and struggle to find and sustain employment.

The \$3.2 million expansion of IFB Solutions' Winston-Salem facility is crucial for manufacturing complex textile items addressing global geopolitical and national security threats. This project ensures that IFB Solutions will retain Federal DoD contracts valued at over \$78 million annually in Forsyth County.

Over the past fifteen months, IFB Solutions has studied the best way to consolidate our physical footprint to grow production capacity capability and operational efficiencies in our military textiles business.

IFB Solutions determined that renovating and expanding the existing Winston-Salem property to meet the needs of our military is the cost-effective solution that maintains a community support system in Forsyth County, NC for people who are blind. Along with IFB Solutions request for CDBG funding, IFB Solutions is also pursuing an FY 2025 Congressional appropriations, Community Project Funding (CPF) request, and other foundational grants to support this significant economic development opportunity in Forsyth County.

With the requested funding, IFB Solutions will expand the Winston-Salem facility from 13,000 to 16,000 square feet.

This project plays a pivotal role in achieving positive impacts on community employment, economic development, and community support, aligning with IFB Solutions' vision of building life-changing opportunities for people who are blind.

FY24 Government Funding for Agency:

FY24 Total Local Government Funding	Total Funding
City of Winston Salem ARPA	\$300,000

FY24 Total Funding from Local Government \$300,000
--

Manager's Recommendation: No Recommendation

Board Action: No Action Taken

Title of ASL: Winston Salem Black Chamber of Commerce

Revenue \$	-
Net County Dollars \$ 28,	,000

Description of Request:

The Winston Salem Black Chamber of Commerce (WSBCC) is requesting a total of \$28,000 in County funding for FY25. The funding will be used to offer training to the community utilizing the IBM SkillsBuild software and training cohort. WSBCC will purchase 8 moderately priced laptops for participants to use at our headquarters at the SG Atkins Enterprise Center on S Martin Luther King Jr. Drive. The funding will also provide for a part time administrator to facilitate the training program.

The WSBCC is a 501 C 6 non profit established in 2002. The Board consist of Calvin Patterson, President-Treasurer, Gloria Hairston, Vice President, Kendrick Conerly, Secretary, Michael Suggs, Lynetta Blakney and Paulette Duggins. The WSBCC was recognized in 2023-2024 edition of the Triad Business Journal Book of List as one of the top 25 Inno Advocacy non profit organizations for helping 35 start up small businesses. In February, 2024 the WSBCC collaborated with Forsyth Tech's Small Business Center, the Center for Creative Economy and the S G Atkins Enterprise Center to host the 2nd annual Black Business Summit. Over 150 attendees were there. NC Department of Commerce Secretary Machelle Saunders Baker were among the Speakers. The focus of the event was access to capital.

The funding request is for developing the WSBCC Workforce Development Initiative. The IBM SkillsBuild software is a tried and true resource. It focuses on developing customized programs for career development, improving interviewing skills, identifying personal strengths, developing effective communication skills and developing team building skills. The program requires access to it's proprietary software and provide training for a facilitator of the program. \$8,000 will be used to purchase moderately priced laptops. \$20,000 will be used to pay a part time program director. The laptops will have a station charger and be stored at WSBCC offices at the S G Atkins Enterprise Center.

The WSBCC has no funding from a government entity for fiscal year 2024.

Manager's Recommendation: No Recommendation

Board Action: No Action Taken

Effective July 1, 2024 through June 30, 2025

ANIMAL SERVICES

Fee Schedule - Item	FY 2024/2025 Fees
Adoption - Adult Dog (1 yr - 7 yr)	\$100.00
Adoption - Puppies (>1 yr)	\$125.00
Adoption - Senior (> 7 yrs)	\$75.00
Adoption - Adult Cat (1 yr - 7 yr)	\$85.00
Adoption - Kittens (>1 yr)	\$125.00
Adoption - Senior Cats (>7 yr)	\$5.00
Adoption - Seniors adopting Seniors (Age 65+)	NO FEE
Adoption - Veterans/First Responders	15% off fees
Adoption - Livestock/Barn Animals	NO FEE
Adoption - small furried, feathered, reptiles	\$10.00
Transfers to Rescues/Other Shelters	NO FEE
Owner Requested Euthanasia	\$50.00
Rabies Vaccination	\$5.00
Microchip	\$10.00
DHPP Vaccine	\$20.00
FVRCP Vaccine	\$20.00
Bordatella Vaccine	\$20.00
Redemption Fees: (within a 1 year period)	
1st Time - within 5 days of intake - requires Microchip and Rabies	\$0.00
2nd Time - within 5 days of intake - requires Microchip and Rabies	\$35.00 + Boarding
3rd Time - within 5 days of intake - requires Microchip and Rabies	\$75.00 + Boarding
Bite Quarentine Hold - requires Microchip and Rabies	\$10.00 per day + Boarding

^{*}Shelter Director/Asst Director to offer "promos" which will reduce or waive fees depending on shelter population.

^{**}An additional \$100 is levied per dog for those declared a dangerous dog by the FCSO Animal Services Division

SHERIFF'S OFFICE Fee Schedule - Item FY 2024/2025 Fees Concealed-Carry Weapons Permit - New Application \$90.00 + \$5 Notary Fee Concealed-Carry Weapons Permit - Renewal \$75.00 + \$5 Notary Fee Concealed-Carry Weapons Permit - Duplicate Permit \$15.00 Notary Fee \$5.00 Precious Metal Permit - Application \$180.00 Precious Metal Permit - Certificate of Compliance of an employee \$10.00 Fingerprinting Fee - 2 Cards \$10.00 Fingerprinting Fee - Additional (Per Card) \$5.00 Process Service/Serving Papers - (Per Person Served) In-State \$30.00 Process Service/Serving Papers - (Per Person Served) Out-of-State \$55.00 Returned Check Fee/Charges \$25.00 Pretrial Release Service Fee \$15.00 Jail Fees - State/SMCP Inmates (Per Inmate/Day) \$40.00 Jail Fees - Federal Inmates (Per Inmate/Day) \$95.00 Jail Fees - Other NC County Inmates (Per Inmate/Day) \$95.00 Vehicle Storage or lot of seized property (Per Day) \$10.00 Routine visit to Detention Center on-site Medical Clinic \$20/incident 5% on first \$500 (\$25 min.) 2.5% on amount \$501 and above Writs of Execution/Civil Process Fees 3 40% on Billable Inmate Calls Pay Phone Charges at Detention Center 37.5% of Kiosk Sales (Commission) **Detention Center Commissary** 37.5% of Kart (mobile) Sales \$100.00 4 Pet License for Dangerous Dog

Notes

1-\$40.00 goes to the State

Animal Violation Penalties

1st Offense

2nd Offense

- 2- Or maximum amount in inmate's commissary account; no fee for indigent inmates
- 3- Excludes "interstate" calls, which are 0% per the FCC
- 4- As declared by the Forsyth County Sheriff's Office Animal Services Division; 90% remitted to WS/FCS
- 5- Remitted to the WS/FCS

\$50.00 5

\$75.00 5

Emergency Services		
Fee Schedule - Item	FY 2024/	2025 Fees
Ambulance Services - Basic Life Support (Non-Emergency)	\$	325.00
Ambulance Services - Basic Life Support (Emergency)	\$	532.00
Ambulance Services - Advanced Life Support (with no Transport)	\$	266.00
Ambulance Services - Advanced Life Support (Non-Emergency)	\$	363.00
Ambulance Services - Advanced Life Support (Emergency)	\$	577.00
Ambulance Services - Advanced Life Support (Comprehensive Transportation)	\$	743.00
Ambulance Services - Specialty Care Transport	\$	878.00
Ambulance Services - Medic Unit Transport	\$	266.00
Ambulance Services - Mileage (rate per loaded mile) inside/outside County	\$	8.92
Fire Inspections - Permit Application Fee	\$	50.00
Fire Inspection - Annual Inspection	\$	-
Fire Inspection - First Reinspection for Non-Compliance (if corrections are made)	\$	-
Fire Inspections - First Reinspection for Non-Compliance (if no corrections made)	\$	50.00
Fire Inspections - Second and Subsequent Reinspections for Non-Compliance (no		
corrections made)	\$	100.00
Fire Inspections - Fireworks Permit	\$	50.00
Fire Inspections - Tents and Canopies Permit	\$	50.00
Fire Inspections - Tank Removal	\$	50.00
Fire Inspections - ABC Inspection	\$	50.00
Civil Penalties - Fire Protection Systems	\$	100.00
Civil Penalties - Overcrowding	\$	200.00
Civil Penalties - Blocked Egress/Locked or Blocked Exits	\$	200.00
Civil Penalties - Chapter 10 Code Violations	\$	100.00
Civil Penalties - N.C. Fire Code Violations	\$	50.00
Plan Review - Sprinkler Plans	\$	120.00
Plan Review - Fire Alarm Plans	\$	120.00
Plan Review - Fire Extinguishing System Plans	\$	120.00
Plan Review - Storage Tank Plans	\$	120.00
Performance Test Only - No Plans	\$	60.00
Commercial Building Plan Review - 4,000 - 15,000 Sq. Ft.	\$	125.00
Commercial Building Plan Review - 15,001 - 45,000 Sq. Ft.	\$	325.00
Commercial Building Plan Review - 45,001 Sq. Ft. and Up	\$	800.00
Commercial Building Plan Review - Condo/Multi-Family Complex (Per Phase)	\$	500.00
Commercial Building Plan Review - Cell Towers and Co-Locations (Per Unit)	\$	65.00
Commercial Building Plan Review - Fire Review Consults (Per Inspection Item)	\$	50.00
Public Safety System Fees (Per Year/Per Subscriber Unit)	\$	905.00

Environmental Assistance & Protection		
Fee Schedule - Item	FY 2024/20)25 Fees
Permit Application Fees - Title V - New	\$	12,074.00
Permit Application Fees - Title V - Minor Modification	\$	3,508.00
Permit Application Fees - Title V - 2Q-0300, Significant Modification	\$	8,186.00
Permit Application Fees - Title V - Ownership	\$	70.00
Permit Application Fees - Title V - (PSD or NSR/NAA) - New or Modification	\$	18,279.00
Permit Application Fees - Title V - (PSD or NSR/NAA) - Ownership	\$	70.00
Permit Application Fees - Title V - (PSD and NSR/NAA) - New or Modification	\$	35,551.00
Permit Application Fees - Title V - (PSD and NSR/NAA) - Ownership	\$	60.00
Permit Application Fees - Synthetic Minor - New or Modification	\$	400.00
Permit Application Fees - Synthetic Minor - Ownership	\$	50.00
Permit Application Fees - Exclusionary Small - New or Modification	\$	50.00
Permit Application Fees - Exclusionary Small - Ownership	\$	25.00
Permit Application Fees - Small - New or Modification	\$	50.00
Permit Application Fees - Small - Ownership	\$	25.00
Permit Application Fees - General	50% of the	otherwise applicable fee
Annual Permit Fees - Title V - Tonnage (per ton of emissions)	\$	46.78
Annual Permit Fees- Title V - Complexity Fee (3-6 Federal Programs)	\$	2,924.00
Annual Permit Fees- Title V - Complexity Fee (7+ Federal Programs)	\$	8,771.00
Annual Permit Fees - Title V - Basic	\$	10,262.00
Annual Permit Fees - Title V - Nonattainment	\$	3,924.00
Annual Permit Fees - Synthetic Minor - Basic	\$	1,500.00
Annual Permit Fees - Exclusionary Small - Basic	\$	250.00
Annual Permit Fees - Small - Basic	\$	250.00
Annual Permit Fees - General	50% of the	otherwise applicable fee
Asbestos Renovation Permit Fees	\$0.10 time non-friable have become times the li	er of one percent (1%) of ct price or the total of es the squre footage of asbestos materials that me friable plus \$0.20 inear or square footage sbestos containing
Asbestos Demolition Permit Fees	to exceed of hundred do percent (19 price. (2) T the square asbestos m become fri the linear of	er of the following, not one thousand five ollars (\$1,500): (1) One %) of the contracted the total of \$0.10 times footage of non-friable naterials that have able plus \$0.20 times or square footage of estos containing
Radon Test Kits - Short Term	\$	9.05
Radon Test Kits - Long Term	\$	29.00
Statutory Fees - Copies of records (per page) 318	\$	0.10

Social Services		
Fee Schedule - Item	FY 2024	/2025 Fees
HCWD Fee	\$	50.00
Child Support Application Fee		\$10 - \$25
DNA Paternity Testing Fees	\$	26.00
Adoption Fees - Application Fee for Preplacement Assessments/Reports to the Court	\$	100.00
Adoption Fees - Preplacement Assessment	\$	1,500.00
Adoption Fees - Preplacement Assessment Update	\$	350.00
Adoption Fees - Services to Adult Adoptees (Hourly)	\$	50.00
Adoption Fees - Post Adoption Services (Hourly)	\$	50.00

Public Health		
Fee Schedule - Item	FY 2024/2025 Fees	
Vital Records - Annual Workshop for Funeral Homes	\$	10.00
Medical Records - Copies 101+ pages (Per Page)	\$	0.25
Childbirth Classes (Per Class)	\$	18.00
Tobacco Cessation Intermediate (3-10min)	\$	5.00
Intensive (>10 Min.)	\$	10.00
Clinics & Labs - Nexplanon Insertion	\$	148.00
Clinics & Labs - Nexplanon Removal	\$	170.00
Clinics & Labs - Nexplanon Removal-Re-Insertion	\$	250.00
Clinics & Labs - Venipuncture	\$	8.00
Clinics & Labs - Capillary - Finger/Heel	\$	10.00
Clinics & Labs - TCA Tx - Wart 1-2 Lesions	\$	124.00
Clinics & Labs - Imiquimod		\$2.00
Clinics & Labs - IUD Dev - Insertion	\$	88.00
Clinics & Labs - IUD Removal	\$	109.00
Clinics & Labs - Lipid Panel	\$	16.00
Clinics & Labs - Hepatic Panel (Picolo)	\$	13.00
Clinics & Labs - Urine Chemstrip	\$	7.00
Clinics & Labs - Preg. Test Urine	\$	8.00
Clinics & Labs - Albumin	\$	8.00
Clinics & Labs - Amylase	\$	10.00
Clinics & Labs - Total Bilirubin	\$	9.00
Clinics & Labs - Hemoccult	\$	6.00
Clinics & Labs - Calcium	\$	9.00
Clinics & Labs - Total Cholestorol	\$	8.00
Clinics & Labs - Creatinine	\$	9.00
Clinics & Labs - Glucose	\$	11.00
Clinics & Labs - HgbA1C	\$	12.00
Clinics & Labs - Alkaline Phosphate	\$	9.00
Clinics & Labs - Total Protein	\$	6.00
Clinics & Labs - Thyroid Panel	\$	26.00
Clinics & Labs - Aspartate Aminotransferase	\$	9.00
Clinics & Labs - Alanine Aminotransferase	\$	9.00
Clinics & Labs - Uric Acid	\$	8.00
Clinics & Labs - Basic Matabolic Panel	\$	13.00
Clinics & Labs - Comprehensive Metabolic Panel	\$	13.00
Clinics & Labs - Hematocrit	\$	4.00
Clinics & Labs - Hemoglobin	\$	4.00
Clinics & Labs - CBC with Differential	\$	12.00
Clinics & Labs - CBC w/o Differential	\$	10.00
Clinics & Labs - PPD Administration	\$	25.00
Clinics & Labs - TRUST - RPR	\$	8.00
Clinics & Labs - TRUST - RPR (Quantitative)	\$	14.00
Clinics & Labs - Gram Stain	\$	8.00
Clinics & Labs - Wet Mount	\$	7.00
Clinics & Labs - HEP C Antibody	\$	12.00

Public Health - cont.		
Fee Schedule - Item	FY 2024/	2025 Fees
Clinics & Labs - Lead Test	\$	12.00
Clinics & Labs - Sickle Cell	\$	12.00
Clinics & Labs - HIV (confirmation)	\$	12.00
Clinics & Labs - Chlamydia-Gen-Probe-NAAT-Urogenital and/or Rectal	\$	45.00
Clinics & Labs - GC-Gen-Probe-NAAT-Urogenital	\$	45.00
Clinics & Labs - 1 Vaccine - IM/SQ	\$	25.00
Clinics & Labs - Each Subsequent Vaccine - IM/SQ	\$	20.00
Clinics & Labs Vaccine admin > 18yrs with counseling	\$	45.00
Clinics & Labs Administration of SARSCOV2 Vaccine	\$	65.00
Clinics & Labs Beyfortus Pediatric	\$	20.00
Clinics & Labs Immunization by intranasal or oral route-single	\$	20.00
Clinics & Labs Lab Handling/Preparations/Shipping	\$	2.00
Clinics & Labs - Liver Panel	\$	16.00
Clinics & Labs - HIV (serum HIV-1 Qualitative)	\$	65.00
Clinics & Labs - Trichomoniasis-Gen-Probe-NAAT-Urogenital	\$	45.00
Clinics & Labs - Trichomoniasis-Gen-Probe-NAAT-Urine	\$	45.00
Clinics & Labs - Rotateq	\$	130.00
Clinics & Labs - Meningococcal B (Adult or Child) - Bexsero	\$	220.00
Clinics & Labs - Hep A - Adult	\$	81.00
llinics & Labs - Hep A - Ped	\$	38.00
linics & Labs - Hep AB (Twinrix)	\$	124.00
linics & Labs - HIB Pedvax	\$	45.00
linics & Labs - ActHib (PRP-T)	\$	18.00
Clinics & Labs - Gardasil 9	\$	360.00
linics & Labs - Pneumococcal Conjugate (PCV13)- Prevnar	\$	270.00
linics & Labs - Pneumococcal Conjugate (PCV20)- Prevnar	\$	330.00
Clinics & Labs - DTaP/IPV	\$	75.00
Clinics & Labs - DTaP/IPV/HIB/HepB Vaxelis	\$	146.00
Clinics & Labs - DTaP	\$	33.00
Clinics & Labs - MMR	\$	120.00
Clinics & Labs - MMRV	\$	355.00
Clinics & Labs - IPV/Polio	\$	45.00
Clinics & Labs - Td Adult	\$	41.00
Clinics & Labs - Tdap/Adacel	\$	49.00
Clinics & Labs - Boostrix	\$	47.00
Clinics & Labs - Varicella	\$	222.00
Clinics & Labs - Pneumonia (PPV23)	\$	156.00
Clinics & Labs - Menomune	\$	154.00
Clinics & Labs - Menactra	\$	158.00
Clinics & Labs - Zostavax	\$	394.00
Clinics & Labs - Hepatitis B (Heplisav-B) 2-dose series (Adult)	\$	394.00
Clinics & Labs - Hep B Ped	\$	28.00
Clinics & Labs - Hep B Adult	\$	71.00
Clinics & Labs - Shingrix (Shingles) - Adult	\$	212.00
Clinics & Labs -RSV Beyfortus 0.5 ml	\$	250.00

Public Health - cont.		
Fee Schedule - Item	FY 2024/202	25 Fees
Clinics & Labs -RSV Beyfortus 1.0 ml	\$	250.00
Clinics & Labs - Jynneos	\$	-
Clinics & Labs - Quantiferon	\$	55.00
Clinics & Labs - RSV Abrysvo	\$	179.00
Clinics & Labs - Audiometer Hearing Screening	\$	12.00
Clinics & Labs - OAE Hearing Screening	\$	12.00
Clinics & Labs - Developmental Screening	\$	13.00
Clinics & Labs - Depression Screening	\$	5.00
Clinics & Labs - Vision Screening	\$	12.00
Clinics & Labs - Office/Outpatient Visit - (New) Brief	\$	90.00
Clinics & Labs - Office/Outpatient Visit - (New) Expanded	\$	128.00
Clinics & Labs - Office/Outpatient Visit - (New) Detailed	\$	192.00
Clinics & Labs - Office/Outpatient Visit - (New) Comprehensive	\$	282.00
Clinics & Labs - Office/Outpatient Visit - (New) Comprehensive Hx & Exam (HC)	\$	354.00
Clinics & Labs - Office/Outpatient Visit- (Est) Brief	\$	50.00
Clinics & Labs - Office/Outpatient Visit- (Est) Problem	\$	83.00
Clinics & Labs - Office/Outpatient Visit- (Est) Expanded	\$	114.00
Clinics & Labs - Office/Outpatient Visit- (Est) Detailed	\$	177.00
Clinics & Labs - Office/Outpatient Visit- (Est) Comprehensive	\$	264.00
Clinics & Labs - INIT PM E/M (New) Pat (Inf) Age 0-1	\$	131.00
Clinics & Labs - INIT PM E/M (New) Pat Age 1-4	\$	131.00
Clinics & Labs - INIT PM E/M (New) Pat Age 5-11 (FP)	\$	223.00
Clinics & Labs - INIT PM E/M (New) Pat Age 5-11 (EP)	\$	131.00
Clinics & Labs - INIT PM E/M (New) Pat Age 12-17 (FP)	\$	245.00
Clinics & Labs - INIT PM E/M (New) Pat Age 12-17 (EP)	\$	131.00
Clinics & Labs - INIT PM E/M (New) Pat Age 18-39 (FP)	\$	242.00
Clinics & Labs - INIT PM E/M (New) Pat Age 18-39 (EP)	\$	131.00
Clinics & Labs - INIT PM E/M (New) Pat Age 40-64	\$	289.00
Clinics & Labs - PER PM REEVAL (Est) Pat (Inf) Age 0-1	\$	131.00
Clinics & Labs - PREV VISIT Est Age 1-4	\$	131.00
Clinics & Labs - PREV VISIT Est Age 5-11 (FP)	\$	212.00
Clinics & Labs - PREV VISIT Est Age 5-11 (EP)	\$	131.00
Clinics & Labs - PREV VISIT Est Age 12-17 (FP)	\$	212.00
Clinics & Labs - PREV VISIT Est Age 12-17 (EP)	\$	131.00
Clinics & Labs - PREV VISIT Est Age 18-39 (FP)	\$	180.00
Clinics & Labs - PREV VISIT Est Age 18-39 (EP)	\$	131.00
Clinics & Labs - PREV VISIT Est Age 40-64 (FP)	\$	229.00
Clinics & Labs - Substance Abuse Scrn. 15 Min. Intervention	\$	45.00
Clinics & Labs - M-Chat	\$	-
Clinics & Labs - Rapid HIV - Oraquick	\$	28.00
Clinics & Labs - Rapid HIV - Alere	\$	18.00
Clinics & Labs - Depo-Provera (150mg)	\$	26.00
Clinics & Labs - IUD Device - Paragard	\$	500.00
Clinics & Labs - IUD Device - Kyleena	\$	850.00
Clinics & Labs - IUD Device - Mirena	\$	450.00

Fee Schedule Public Health - cont.

Public Health - cont.			
Fee Schedule - Item		FY 2024/2025 Fees	
Clinics & Labs - IUD Device - Liletta	\$	50.00	
Clinics & Labs - Nexplanon Device	\$	700.00	
Clinics & Labs - Nuva-Ring (3 Mth)	\$	15.00	
Clinics & Labs - Contraceptive Patch (1 Mth)	\$	43.00	
Clinics & Labs - Birth Control Pills (per Pack)	\$	4.00	
Clinics & Labs - Male Condoms	\$	0.09	
Clinics & Labs - PPD Reading Placed Elsewhere	\$	10.00	
Clinics & Labs - Pill Replacement (Per Pack)	\$	5.00	
Clinics & Labs - ERRN STD Screening (Per 15 Min.)	\$	27.00	
Clinics & Labs - TB Nurse Visit (Per 15 Min.)	\$	27.00	

Environmental Health		
Fee Schedule - Item	FY 2024	/2025 Fees
Soil Site Application - 3-6 BR Home (Per Lot)	\$	232.00
SS1 480-1500 GPD (Business or Church)	\$	489.00
SS2 1500-3000 GPD	\$	739.00
SS3 >3000 GPD	\$	2,604.00
REV Revisit	\$	64.00
RED Redraw IP/CA	\$	43.00
LLP LLP System	\$	362.00
TPN T & J Panel New	\$	349.00
CGN Conventional or Alter., Gravity, new	\$	365.00
CGR Conv. or Alter., Grav., T&J Panel Rpr	\$	232.00
PMP Any Pump installation (new only)	\$	71.00
MHP Mobile Home Conn. In Existing Park	\$	133.00
HDR Health Dept. Release	\$	64.00
WCP Water Supply Well Const. NFHC Permit	\$	398.00
DCP Drinking Water Well Const. Permit	\$	489.00
WAB Well Abandonment	\$	176.00
WSB Water Sample, Bacteria	\$	52.00
WSF Water Sample Fluoride	\$	54.00
WSI Water Sample Inorganic	\$	102.00
WSN Water Sample Nitrate/Nitrite	\$	54.00
WSP Water Sample Pesticide	\$	121.00
WSL Water Sample Petroleum	\$	121.00
WSO Water Sample Organic (VOA)	\$	121.00
WSU Water Sample Uranium (plus three metals)	\$	103.00
WIB Water Sample Iron Reducing Bacteria	\$	86.00
WSR Water Sample Sulfate Reducing Bacteria	\$	96.00
WIN Water Supply Inorganic and Nitrate	\$	108.00
SAF Swimming Pool Annual Fee	\$	148.00
SSP Secondary Pool at Same Site	\$	37.00
SPR Swimming Pool Plan Review	\$	269.00
SPRF Swimming Pool Revisit Fee	\$	64.00
FSR Food Service Plan Review		
FRP Foodservice Remodel, Plan Review	\$	140.00
TAP Tattoo Artist Annual Permit Fee	\$	140.00
*TEW Tattoo/Permanent Makeup Artist Educational Workshop Fee Up to 4		
Students	\$	140.00
*TES Tattoo/Permanent Makeup Artist Educational Workshop Fee For Each		
Enrolled Artist beyond 4	\$	36.00
SAP Seafood Mkt Annual Permit Fee		

TFE Temporary Food Establishment Fee

Environmental Health - cont.

Fee Schedule - Item FY 2024/2025Fees

* A Tattoo/Permanent Makeup Artist Educational Workshop is a course of instruction for tattoo/permanent makeup artists which will last no longer than 5 days at one location and for which no fee is charged to apply a tattoo or permanent makeup to a patron, model or customer. The base fee shall be \$100 for the instructor and up to 4 students. The permit fee for each additional student and/or instructor beyond the first 4 artists will be \$26.00 each. 136 LDS Dust Sample (Each) 24 Hour Turn Around LSS Soil Sample (Each) 24 Hour Turn Around 12.00 \$ LPS Paint Chip Sample (Each) 24 Hour Turn Around 10.00 \$ LWS Lead in Drinking Water (Each) 96 Hour Turn Around 36.00 \$ LWS Lead in Drinking Water (Each) 48 Hour Turn Around 49.00 LWS Lead in Drinking Water (Each) 24 Hour Turn Around 83.00

Cleveland Avenue Dental Clinic

Fee Schedule - Item	FY 2024-:	2025 Fees
Periodic oral evaluation - established patient	\$	47.00
Limited oral evaluation - problem focused	\$	68.00
Comp oral evaluation for a patient under three years of age	\$	63.00
Comprehensive oral eval new/established patient	\$	78.00
FMX	\$	125.00
First PA	\$	26.00
Additional PA	\$	21.00
Occlusal Film	\$	32.00
Single Bitewing	\$	21.00
Bitewing - 2 films	\$	32.00
Bitewing - 3 films	\$	47.00
Bitewing - 4 films	\$	57.00
Film/Panoramic	\$	104.00
Prophylaxis - Adult	\$	68.00
Prophylaxis - Child	\$	52.00
Fluoride Topical - Adult	\$	26.00
Fluoride Topical - Child	\$	26.00
Sealant per Tooth	\$	52.00
Caries Preventive Meicament Application Per-Tooth		30.00
Space Maintainer - Fixed - Unilateral	\$	332.00
Space Maintainer - Fixed - Bilateral	\$	466.00
Space Maintainer - Replacement	\$	57.00
Amalgam - 1 surface	\$	114.00
Amalgam - 2 surfaces	\$	145.00
Amalgam - 3 surfaces	\$	1,166.00
Amalgam - 4 surfaces	\$	187.00

Cleveland Avenue Dental Clinic - cont.		
Fee Schedule - Item	FY 2024,	/2025 Fees
Resin-based Composite - Anterior - 1 surface	\$	114.00
Resin-based Composite - Anterior - 2 surfaces	\$	145.00
Resin-based Composite - Anterior - 3 surfaces	\$	171.00
Resin-based Composite - Anterior - 4 surfaces	\$	213.00
Resin-based Composite - Posterior - 1 surface	\$	140.00
Resin-based Composite - Posterior - 2 surfaces	\$	207.00
Resin-based Composite - Posterior - 3 surfaces	\$	254.00
Resin-based Composite - Posterior - 4 surfaces	\$	301.00
PFM Crown	\$	900.00
Band Stabilizer- Per Tooth	\$	95.00
Gold Crown (Cast)	\$	900.00
Recement Crown	\$	78.00
SSC - Primary - under 21	\$	259.00
SSC - Permanent - under 21	\$	270.00
Sedative Filling	\$	52.00
Core Buildup with pin	\$	176.00
Pin Retention per Tooth	\$	47.00
Pulp Cap - direct	\$	52.00
Pulpotomy	\$	140.00
Pulpal Debridement, Primary and Permanent Teeth	\$	170.00
Pulpal Therapy-Anterior	\$	249.00
Pulpal Therapy-Posterior	\$	311.00
RCT-Anterior	\$	539.00
RTC-Bicuspid	\$	642.00
RCT-Molar	\$	828.00
Periodontal scaling & root planing - 4+ teeth per quadrant	\$	176.00
Periodontal scaling & root planing - 1- 3 teeth per quadrant	\$	114.00
Scaling in Presence of Mod to Severe Inflammation	\$	90.00
Full Mouth Debridement	\$	120.00
Denture-Upper	\$	1,015.00
Denture-Lower	\$	1,015.00
Upper Resin Partial	\$ \$	751.00
Upper Resin Partial Upper Metal Partial	\$ \$	751.00 1,044.00
Lower Metal Partial	\$	1,044.00
Upper Flexible Valplast Partial	\$	669.00
Lower Flexible Valplast Partial	\$	669.00
Replace tooth (denture	\$	99.00
Repair Resin Denture	\$	125.00
Repair Cast Framework	\$	137.00
Repair/Replace broken clasp	\$	192.00
Replace Broken Tooth	\$	105.00
Add tooth to partial	\$	156.00
Add clasp to partial	\$	161.00
Upper Reline-Office	\$	182.00
	7	

Cleveland Ave	aniia Dantal	Clinic -	cont
Cievelaliu Avi	enue Deniai	CIIIIIC -	COIIL.

Fee Schedule - Item	FY 2024/2025 Fees	
Lower Reline-Office	\$	182.00
Upper Denture Reline-Lab	\$	311.00
Lower Denture Reline-Lab	\$	311.00
Upper Partial Reline-lab	\$	285.00
Lower Partial Reline-Lab	\$	285.00
Upper Flipper	\$	414.00
Lower Flipper	\$	414.00
Tissue Conditioning-Max	\$	104.00
Tissue Conditioning-mand	\$	104.00
Custom Fabricated Abutment, incl placement	\$	465.00
Rem of Implant Body Not Req Bone Rem Nor Flap Elev	\$	110.00
Repl Mtl To Close Openg Implt Supp Pros Per Implt	\$	114.00
Retainer for resin bonded FPD, Cast metal	\$	450.00
Retainer for resin bonded FPD, Porcelain/Ceramic	\$	450.00
Retainer for resin bonded FPD, Resin	\$	200.00
Extraction coronal remnant	\$	125.00
Extraction-simple	\$	135.00
Extraction-Surgical	\$	207.00
Extraction-Impacted	\$	249.00
Just Right Toothpaste 1.1% NaF with 10% Xylitol	\$	13.00
Allday Dry Mouth Gel	\$	5.00
Allday 5000 Dry Mouth 1.1% NaF Dentifrice	\$	10.00
Emergency Palliative Tx	\$	78.00
Nitrous	\$	78.00
Application of Desensitizing medicament	\$	24.00
Occlusal Guard	\$	373.00
Night Guard	\$	207.00

NC Cooperative Extension

Fee Schedule - Item	FY 2024/2025 Fees
4-H Projects (Varies)	Free - \$25
4-H Curriculum Guides/Kits (Varies)	Free - \$100

COMMUNITY PARKS		
Fee Schedule - Item	FY 2024	/2025 Fees
Belews Lake Park - Picnic Shelter (Daily) Monday - Thursday	\$	85.00
Belews Lake Park - Picnic Shelter (Daily) Friday - Sunday	\$	100.00
C.G. Hill Park - Gazebo Courtyard (Daily) Monday - Thursday	\$	85.00
C.G. Hill Park - Gazebo Courtyard (Daily) Friday - Sunday	\$	100.00
Horizons Park - Softball Field (Hourly)	\$	20.00
Horizons Park - Picnic Shelter (Daily) Monday - Thursday	\$	85.00
Horizons Park - Picnic Shelter (Daily) Friday - Sunday	\$	100.00
Horizons Park-Disk Course-Tournaments (Less than 50 participants)	\$	150.00
Horizons Park-Disk Course-Tournaments (between 51-150 participants)	\$	350.00
Horizons Park-Disk Course-Two Day Tournaments	\$	450.00
Horizons Park-Disk Course-Leagues (Maximum 50 players for league)-Per day	\$	100.00
Joanie Moser Park - Picnic Shelter (Daily) Monday - Thursday	\$	85.00
Joanie Moser Park - Picnic Shelter (Daily) Friday - Sunday	\$	100.00
Joanie Moser Park - Softball Field (Hourly)	\$	20.00
Joanie Moser Park - Pickleball Court (Hourly)	\$	5.00
Joanie Moser Park - Pickleball Court Lessons/Teams (Hourly)	\$	8.00
Joanie Moser Park - Pickleball Court-Tournament (all 9 courts for 10 hours)	\$	450.00
Kernersville Lake Park - Picnic Shelter (Daily) Monday - Thursday	\$	85.00
Kernersville Lake Park - Picnic Shelter (Daily) Friday - Sunday	\$	100.00
Kernersville Lake Park - Paddle Boats (30 Minutes)	\$	5.00
Kernersville Lake Park - Paddle Boats (1 hour)	\$	10.00
Kernersville Lake Park - Row Boats (3 Hours)	\$	5.00
Kernersville Lake Park - Row Boats (6 Hours)	\$	10.00
Triad Park - Walks/5k's {750 or less}	\$	800.00
Triad Park - Walks/5k's {750 or less} + amphitheatre	\$	1,600.00
Triad Park - Walks/5k's {750 - 1,500} amphitheatre included	\$	2,000.00
Triad Park - Concerts {1,500 or less}	\$	2,000.00
Triad Park - Concerts {1,500 or more}	\$	4,000.00
Triad Park - Cross Country (Per Participant)	\$	3.00
Triad Park - Shelter #1 (Daily) Monday- Thursday	\$	135.00
Triad Park - Shelter #1 (Daily) Friday - Sunday	\$	180.00
Triad Park - Shelter #2 - Gazebo - Park Hours		No Charge
Triad Park - Shelter #3 - Gazebo - Park Hours		No Charge
Triad Park - Shelter #4 (Daily) Monday - Thursday	\$	105.00
Triad Park - Shelter #4 (Daily) Friday - Sunday	\$	120.00
Triad Park - Shelter #5 - Gazebo - Park Hours		No Charge
Triad Park - Shelter #6 (Daily) Monday - Thursday	\$	135.00
Triad Park - Shelter #6 (Daily) Friday - Sunday	\$	180.00
Triad Park - Shelter #7 (Daily) Monday - Thursday	\$	135.00
Triad Park - Shelter #7 (Daily) Friday - Sunday	\$	180.00
Triad Park - Shelter #8 - Gazebo - Park Hours		No Charge
Triad Park - Soccer Field (Hourly-2 hour minimum)	\$	20.00
Triad Park - Softball Field (Hourly-2 hour minimum)	\$	20.00
Triad Park - Vendor Area 1 (Daily)	\$	100.00
Triad Park - Vendor Area 7 (Daily)	\$	100.00

COMMUNITY PARKS -co	nt.
---------------------	-----

Fee Schedule - Item	FY 2024/2025 Fees	
Triad Park - Volley Ball Courts (Hourly)	\$	4.00
Triad Park - Woodland Hall (10 Hours) Monday -Thursday	\$	900.00
Triad Park - Woodland Hall (10 Hours) Friday - Sunday	\$	1,200.00
Triad Park - Woodland Hall (Extra Hour)	\$	100.00
Triad Park - Gazebo	\$	45.00
Triad Park-Disk Course-Tournaments (Less than 50 participants)	\$	150.00
Triad Park-Disk Course-Tournaments (between 51-150 participants)	\$	350.00
Triad Park-Disk Course-Two Day Tournaments	\$	450.00
Triad Park-Disk Course-Leagues (Maximum 50 players for league)-Per day	\$	100.00
Union Cross Park - Picnic Shelter (Daily) Monday - Thursday	\$	85.00
Union Cross Park - Picnic Shelter (Daily) Friday - Sunday	\$	100.00
Union Cross Park - Tennis Courts (Hourly)	\$	5.00
Union Cross Park - Tennis Courts (Hourly) Lessons or Teams	\$	8.00
Union Cross Park - Softball Field (Hourly)	\$	20.00
Union Cross Park - Softball Field (Hourly) w/ Lights and Bases	\$	25.00
Union Cross Park - Scoreboard (Daily/per Field)	\$	5.00
Union Cross Park - Concession Building (Hourly)	\$	10.00
Walkertown Community Park - Picnic Shelter (Daily) Monday - Thursday	\$	85.00
Walkertown Community Park - Picnic Shelter (Daily) Friday - Sunday	\$	100.00
Walkertown Community Park - Tennis Courts (Hourly)	\$	5.00
Walkertown Community Park - Tennis Courts (Hourly) Lessons or Teams	\$	8.00
Walkertown Community Park - Softball Field (Hourly)	\$	20.00
Walkertown Community Park - Soccer Field (Hourly)	\$	20.00

TANGLEWOOD PARK

Fee Schedule - Item	FY 2024	1/2025 Fees
Vehicle Entrance Fees - Per Vehicle	\$	2.00
Vehicle Entrance Fees - Per Bus	\$	8.00
Vehicle Entrance Fees - Annual Vehicle Pass	\$	25.00
Vehicle Entrance Fees - Annual Bus Pass	\$	50.00
Facility Rentals - Shelter #1 - Weekday	\$	200.00
Facility Rentals - Shelter #1 - Weekend	\$	250.00
Facility Rentals - Shelter #2 - Weekday	\$	200.00
Facility Rentals - Shelter #2 - Weekend	\$	250.00
Facility Rentals - Shelter #3 - Weekday	\$	200.00
Facility Rentals - Shelter #3 - Weekend	\$	250.00
Facility Rentals - Shelter #4 - Weekday	\$	225.00
Facility Rentals - Shelter #4 - Weekend	\$	300.00
Facility Rentals - Family Shelter	\$	150.00
Facility Rentals - Chapel - Weekday	\$	200.00
Facility Rentals - Chapel - Weekend	\$	275.00
Facility Rentals - Arbor	\$	450.00
Facility Rentals - Barn - Weekday	\$	1,000.00
Facility Rentals - Barn - Weekend	\$	2,400.00

TANGLEWOOD PARK - cont.

Fee Schedule - Item		FY 2024/2025 Fees	
Facility Rentals - Walnut Hall - Weekday	\$	350.00	
Facility Rentals - Walnut Hall - Weekend	\$	500.00	
Facility Rentals - Clubhouse Ballroom	\$	600.00	
Facility Rentals - Full Manor House*	\$	650.00	
Facility Rentals - Manor House Trophy Room with Library and Front Veranda	\$	350.00	
Facility Rentals - Manor House Rock Fireplace Room and 20's Room	\$	300.00	
Facility Rental - Full Manor House {Public Spaces}	\$	600.00	
Facility Rentals - Grill Room	\$	125.00	
Facility Rentals - Concert Shell Area	For	Special Events	
Facility Rentals - The Arbor	\$	450.00	
Wedding Packages - Barn, Manor House, Arbor*	\$	6,000.00	
Wedding Packages - Manor House and Arbor*	\$	4,500.00	
Accomodations - Manor House Double Room (Nightly)	\$	95.00	
Accomodations - Manor House Standard Room (Nightly)	\$	125.00	
Accomodations - Manor House Master Room (Nightly)	\$	150.00	
Accomodations - Cottage # 1, 3, and 4 (Weekly)	\$	600.00	
Accomodations - Cottage # 1, 3, and 4 (Nightly) Two-night minimum	\$	150.00	
Accomodations - Cottage # 2 (Weekly)	\$	900.00	
Accomodations - Cottage # 2 (Nightly) Two-night minimum	\$	200.00	
Accomodations - Lodge Apartment (Weekly)	\$	800.00	
Accomodations - Lodge Apartment (Nightly) Two night minimum	\$	175.00	
Accomodations - Guest House (Weekly)	\$	1,200.00	
Accomodations - Guest House (Nightly) Two night minimum	\$	275.00	
RV Campground - Nightly Rate (6 maximum people per site/per night)	\$	42.00	
RV Campground - Dumping Fee (Per occurance)	\$	25.00	
RV Campground - Shelter	\$	75.00	
Tennis - Hard Courts (Hourly)	\$	5.00	
Tennis - Clay Courts (Hourly)	\$	10.00	
Stables - Guided Trail Rides - Horse (Hourly)	\$	35.00	
Stables - Ponyrides (Hourly)	\$	50.00	
Stables - Hayrides without Entertainment	\$	135.00	
Stables - Hayrides with Entertainment	\$	210.00	
Stables - Pumpkin Pick Hayrides	\$	200.00	
Stables - Carriage Rides (90 Minutes)	\$	350.00	
Stables - Carriage Rides (Each Additional Hour)	\$	100.00	
Mallard Lake - Paddle Boats (Half-Hour)	\$	5.00	
Mallard Lake - Fishing Pass (Daily)	\$	1.50	
Mallard Lake - Fishing Pass (Annual)	\$	30.00	
Aquatic Center - Senior Citizens (55 +) - Daily Pass	\$	7.00	
Aquatic Center - Children (3-5 yrs.) - Daily Pass	\$	7.00	
Aquatic Center - Children (2 and under) - Daily Pass		Free	
Aquatic Center - Camground & Manor House Guests	\$	6.00	
Aquatic Center - Group Rate	\$	6.00	
Aquatic Center - All Others - Daily Pass	\$	8.00	
Aquatic Center - Family Season Pass (Up to 5 family members & Gate Pass)	\$	500.00	

TANGLEWOOD PARK - cont.		
Fee Schedule - Item	FY 202	4/2025 Fees
Aquatic Center - Family Season Pass (Up to 2 family members & Gate Pass)	\$	250.00
Aquatic Center - Individual Season Pass	\$	150.00
Aquatic Center - Seniors (55+) - Season Pass	\$	125.00
Aquatic Center - Children (3-5 yrs.) - Season Pass	\$	125.00
Golf - Green Fees & Cart Fees - Championship Course - Weekdays	\$	56.00
Golf - Green Fees & Cart Fees - Championship Course - Weekends	\$	66.00
Golf - Green Fees & Cart Fees - Championship Course - Juniors (17 & Under) - Weekdays/Weekends	\$	38.00
Golf - Cart Fee Members - Championship Course - (regular) - Weekdays	\$	17.00
Golf - Cart Fee Members - Championship Course - (juniors/seniors) - Weekdays	\$	13.00
Golf - Green Fees - Championship Course - Weekdays	\$	39.00
Golf - Green Fees - Championship Course - Weekends	\$	49.00
Golf - Walking Fee - Championship Course - Weekdays	\$	39.00
Golf - Walking Fee - Championship Course - Weekends	\$	49.00
Golf - Walking Fee - Championship Course - Seniors (55+) - Weekdays	\$	24.00
Golf - Walking Fee - Championship Course - Juniors (17 & Under) - Weekdays/Weekends	\$	24.00
Golf - Twilight Rates - Championship Course - After 4:00pm beginning April 1	\$	38.00
Golf - Club Rental - Championship Course	\$	25.00
Golf - Green Fees & Cart Fees - Reynolds Course - Weekdays	\$	36.00
Golf - Green Fees & Cart Fees - Reynolds Course - Weekends	\$	42.00
Golf - Cart Fee Members - Reynolds Course - (regular) - Weekdays	\$	17.00
Golf - Cart Fee Members - Reynolds Course - (juniors/seniors) - Weekdays	\$	13.00
Golf - Green Fees - Reynolds Course - Weekdays	\$	27.00
Golf - Green Fees - Reynolds Course - Weekends	\$	31.00
Golf - Walking Fee - Reynolds Course - Weekdays	\$	27.00
Golf - Walking Fee - Reynolds Course - Weekends	\$	31.00
Golf - Walking Fee - Reynolds Course - Seniors (55+) - Weekdays	\$	17.00
Golf - Walking Fee - Reynolds Course - Juniors (17 & Under) - Weekdays/Weekends	\$	17.00
Golf - Twilight Rates - Reynolds Course - After 4:00pm beginning April 1	\$	28.00
Golf - Annual Membership - Senior (55+) - Both Courses - Weekdays	\$	1,525.00
Golf - Annual Membership - Senior (55+) - Reynolds Course - Weekdays	\$	750.00
Golf - Annual Membership - Individual - Both Courses - Weekdays/Weekends	\$	2,300.00
Golf - Annual Membership - Senior Family - Both Courses - Weekdays	\$	2,000.00
Golf - Annual Membership - Family (up to 4 members) - Both Courses - Weekdays/Weekends	\$	3,250.00
Golf - Annual Membership - Two-Family Members - Both Courses - Weekdays/Weekends	\$	2,900.00
Golf - Annual Membership - Junior (17 & Under) - Both Courses - Weekdays/Weekends	\$	1,525.00
Golf - Annual Membership - Junior (17 & Under) - Reynolds Course - Weekdays/Weekends	\$	750.00
Golf - Annual Membership - Driving Range	\$	450.00
Golf - Par 3 - Individual (Monday-Friday)	\$	11.00
Golf - Par 3 - Individual Senior (Monday-Friday)	\$	8.00
Golf - Par 3 - Individual Children - 12 & under (Monday-Friday)	\$	8.00
Golf - Par 3 - Weekend (Per Player)	\$	12.00
Golf - Par 3/Driving Range - Club Rental	\$	1.00
Golf - Driving Range - Basket of Range Balls (Small)	\$	4.00
Golf - Driving Range - Basket of Range Balls (Medium)	\$	7.00
Golf - Driving Range - Basket of Range Balls (Large)	\$	12.00

Library		
Fee Schedule - Item	FY 2024/2025 Fees	
Library Cards - Non-Residents (Annual Fee)	\$	25.00
Late Charges - Videos/DVDs (Per Day)	\$	2.00
Late Charges - Videos/DVDs (Maximum fine per item)	\$	20.00
Late Charges - eBook Readers (Per Day)	\$	5.00
Late Charges - eBook Readers (Maximum fine per item)	\$	250.00
Late Charges - Interlibrary Loans	Assessed by lending institution	
Library Card Replacement* - First Replacement	\$	1.00
Library Card Replacement* - Each Subsequent Replacement	\$	5.00

^{*}Library cards are replaced for free in certain qualifying circumstances

Smith Reynolds Airport

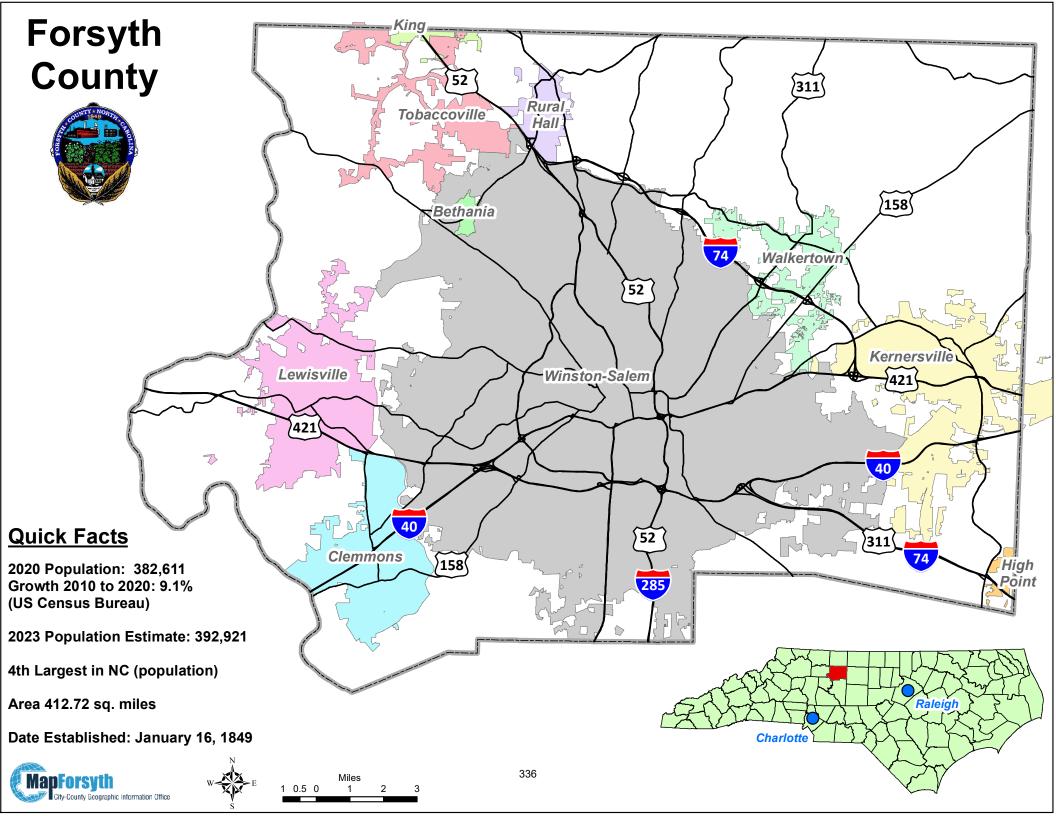
Fee Schedule - Item	FY 2024/20245Fee	S
Fuel Flowage Fees		
Fuel Flowage Fee - Per Gallon	\$	0.10
Aircraft Landing Fees		
Aircraft Landing Fees - Commercial Landing Fee per 1,000 pounds	\$	1.35
Aircraft Landing Fees - Non-Commercial Landing Fee per 1,000 pounds	\$	1.35
Aircraft Landing Fees - Acting on behalf of the military under the jurisdictional contr	ol of	
the armed forces of the United States or the National Guard	Exempt	
Tiedown Rates and Transient Aircraft Parking Apron		
South Ramp - All Classes of Aircraft (per space) Day	\$	10.00
South Ramp - All Classes of Aircraft (per space) Month	\$	50.00
Main Terminal Ramp - Class 1 (Per Day) - Wingspan less than 40 feet	\$	20.00
Main Terminal Ramp - Class 2 (Per Day) - Wingspan between 40 and 90 feet	\$	40.00
Main Terminal Ramp - Class 3 (Per Day) - Wingspan between 90 and 130 feet	\$	70.00
Main Terminal Ramp - Class 4 (Per Day) - Wingspan over 130 feet	\$	160.00
Blimp Storage and Operations (Per Day)	\$	150.00
Hangar Rates		
Airport Owned Small T-Hangars (Per Month)	\$	290.00
Airport Owned Large T-Hangars (Per Month)	\$	395.00
Corporate Hangar 2 Transiant Day Rates	80% of FBO's fee	
Land Rents		
	10%-12% of Fair Market Value and/or appraised value of land per annum or as	
	otherwise approve	d by Forsyth County
Non-Aviation Landside Rent		
Airside Unimproved (Raw Ground) - per SF/year	\$	0.35
Airside Improved - (Ramp) - per SF/year	\$	0.45
Office Rent		
Terminal Building	\$20/SF/Year	

MapForsyth		
Fee Schedule - Item	FY 2024/20	25 Fees
Printed Maps - 8.5" x 11"	\$	0.25
Printed Maps - 11" x 17"	\$	0.25
Printed Maps - 18" x 24"	\$	5.00
Printed Maps - 24" x 36"	\$	10.00
Printed Maps - 34" x 44"	\$	15.00
Digital Maps - 8.5" x 11" (Web or Pdf)	\$	-
Digital Maps - 11" x 17" (Web or Pdf)	\$	-
Digital Maps - 18" x 24" (Web or Pdf)	\$	-
Digital Maps - 24" x 36" (Web or Pdf)	\$	-
Digital Maps - 34" x 44" (Web or Pdf)	\$	-
Reports - Buffer Reports (Per Page)	\$	1.00
Reports - Address Mailing Labels (Per Page)	\$	1.00
Reports - Community Analyst Report (Per Page)	\$	1.00
GIS Data - Raster (Already Created)	Free Download	
GIS Data - Vector (Already Created)	Free Download	
GIS Data - Raster Creation	GIO Figures the Rates	
GIS Data - Vector Creation	GIO Figures the Rates	
Special Projects	GIO Fig	ures the Rates
Returned Check Fee	\$	25.00
Shipping & Handling	Actual Charges	
General Services		
Fee Schedule - Item		1/2025 Fees
Hall of Justice ID Badges - First Issue	\$	10.00
Hall of Justice ID Badges - Bi-Annual Renewal	\$	10.00
Hall of Justice ID Badges - Replacement	\$	10.00
Tax	514.000	10005.5
Fee Schedule - Item		/2025 Fees
1/2 Map	\$	2.00
Full Map	\$	3.00
Property Cards	\$	0.50
Beverage License Application Fee - New Business - On-Premises Beer	\$	25.00
Beverage License Application Fee - New Business - Off-Premises Beer	\$	5.00
Beverage License Application Fee - New Business - On-Premises Wine	\$	25.00
Beverage License Application Fee - New Business - Off-Premises Beer	\$	25.00

Board of Elections		
Fee Schedule - Item	FY 2024/20	25 Fees
Printed Maps (color or b/w) - 8.5" x 11"	\$	0.25
Printed Maps (color or b/w) - 11" x 17"	\$	0.25
Printed Maps (color or b/w) - 18" x 24"	\$	5.00
Printed Maps (color or b/w) - 24" x 36"	\$	10.00
Printed Maps (color or b/w) - 34" x 44"	\$	15.00
Digital Maps (Pdf) - all sizes	\$	-
Statistics & Data - Printed Lists (100 Pages +)	\$	25.00
Statistics & Data - E-mail	\$	-
Statistics & Data - Copies (One-sided Sheet)*	\$	0.10

^{*} First 10 pages are free; not for recurring visits

Register of Deeds		
Fee Schedule - Item	FY 2024/20245 Fees	
Real Estate Instruments		
Deeds of Trust & Mortgages - First 35 Pages	\$	64.00
Deeds of Trust & Mortgages - Each Subsequent Page	\$	4.00
Standard Document - First 15 Pages	\$	26.00
Standard Document - Each Subsequent Page	\$	4.00
Plats - Per Sheet	\$	21.00
Non-Standard Document	\$	25.00
Satisfaction Instruments	\$	-
Multiple Instruments as One (Each)	\$10	+ Recording Fee
Certified Copy - First Page	\$	5.00
Certified Copy - Each Subsequent Page	\$	2.00
Uncertified Copy (Per Page)	\$	0.25
UCC Filings		
1-2 Pages in Writing	\$	38.00
3-10 Pages in Writing	\$	45.00
Each Subsequent Page over 10	\$	2.00
Written Response for Information	\$	38.00
Copy of Statement (Per Page)	\$	2.00
Vital Records		
Birth or Death Certificate (Certified Copy)	\$	10.00
Birth or Death Certificate (Uncertified Copy)	\$	0.50
Out-of-County Death Certificate	\$	24.00
Laminate Birth Certificate (Wallet Sized)	\$	11.00
Out-of-County Birth Certificate	\$	24.00
State Search Fee	\$	14.00
Delayed Birth Certificate	\$	20.00
Amendment	\$	35.00
Legitimation	\$	35.00
Marriage Licenses		
Marriage License	\$	60.00
Marriage License Copy (Certified)	\$	10.00
Marriage License Copy (Uncertified)	\$	0.50
Delayed Marriage License	\$	20.00
Marriage License Correction	\$	10.00
Other Services		
Notary Public	\$	10.00
Notarial Acts (Each - Signature)	\$	5.00
Comparing Copy for Certification	\$	5.00
Thank a Veteran Photo ID	\$	-
Recording Military Discharge	\$	-
Military Discharge Copy	\$	-



FORSYTH COUNTY, NORTH CAROLINA 2024-2025 BUDGET ORDINANCE

BE IT ORDAINED BY THE BOARD OF COMMISSIONERS OF FORSYTH COUNTY AS FOLLOWS:

SECTION 1. REVENUES AND APPROPRIATED FUND BALANCES. It is estimated that the revenues and appropriated fund balances of the funds as listed below will be available during the fiscal year beginning July 1, 2024, and ending June 30, 2025, to meet the appropriations as set forth in Section 2. All fees, commissions, and sums paid to or collected by any County official, officer, employee, or agent for any service performed by such official, officer, employee, or agent in his official capacity shall inure to the benefit of the County and become County funds.

GENERAL FUND

TAXES		\$ 423,866,374
LICENSES & PERMITS		823,191
INTERGOVERNMENTAL		53,233,076
CHARGES FOR SERVICES		35,885,352
EARNINGS ON INVESTMENTS		7,251,500
OTHER REVENUES		13,546,486
OTHER FINANCING SOURCES		15,773,859
APPROPRIATED FUND BALANCES 2006 Education Debt Leveling 2016 Public Improvement Debt Leveling Courthouse Debt Leveling SCAAP Rollover Sheriff MAT Grant Youth Services DSS Behavioral Health Finance Register of Deeds LEOSSA General County Unreserved	1,665,965 4,723,272 1,775,201 59,369 130,493 322,863 1,067,674 466,238 110,122 45,659 3,176,786 19,795,160	33,338,802

GENERAL FUND REVENUES AND APPROPRIATED FUND BALANCES \$ 583,718,640

LAW ENFORCEMENT EQUITABLE DISTRIBUTION SPECIAL REVENUE FUND

INTERGOVERNMENTAL 20,000 **EARNINGS ON INVESTMENTS** 2.000 APPROPRIATED FUND BALANCE 178,811 \$200,811

EMERGENCY TELEPHONE SYSTEM SPECIAL REVENUE FUND

APPROPRIATED FUND BALANCE \$833,000 833,000

O. MOSER SPECIAL REVENUE FUND

EARNINGS ON INVESTMENTS 500 APPROPRIATED FUND BALANCE 49,500

\$50,000

TOTAL REVENUES AND APPROPRIATED FUND BALANCES \$ 584.802.451

SECTION 2. APPROPRIATIONS. The following amounts are hereby appropriated to the County Manager for the operation of the Forsyth County Government and its departments and agencies for the fiscal year beginning July 1, 2024, and ending June 30, 2025. In administering the programs authorized under this ordinance, the County Manager is authorized to make transfers from one appropriation (including Contingency) to another within the same fund or financial plan. Any such transfer shall be reported to the Board of Commissioners at its next regular meeting and shall be recorded in the minutes of that meeting. Appropriations for land and new buildings included in this Ordinance may be expended only after approval by the Board of Commissioners.

Subject to a pre-audit certificate thereon by the Chief Financial Officer, if applicable, and approval as to form and legality by the County Attorney, the Chairman of the Board of Commissioners, or the County Manager and/or his designee, in coordination with the Clerk to the Board are hereby authorized to execute the necessary documents and agreements and any amendments thereto on behalf of Forsyth County within funds included in the Budget Ordinance for the following purposes: (1) Grant agreements for County, City, State, or Federal funds to public and nonprofit organizations; (2) Leases with Forsyth County, as Lessee, of normal and routine business property where the annual rental of each is not more than \$50,000; (3) Consultant, professional, license, maintenance service, and other routine business agreements where the annual compensation of each is not more than \$50,000; (4) Purchase of software, apparatus, supplies, materials, information technology equipment and other equipment where formal bids are not required by law; (5) Applications and agreements for acceptance and distribution of State, Federal, public, and non-profit organization grant and other funds, and funds from other governmental units or other entities for services to be rendered; (6) Construction or repair work where formal bids are not required by law; (7) Agreements for liability, health, life, disability, casualty, property, workers compensation and other insurance, and payments and third party agreements associated with such insurance; (8) Faithful performance bonds for employees and bonds for the Sheriff and Register of Deeds; (9) Agreements authorizing payment for court ordered placements of individuals; (10) Agreements for the care, maintenance and support of juveniles in the custody of the Forsyth County Department of Social Services; (11) Fee or income generating contracts without regard to the amount generated; (12) Agreements discussed and agreed to in the budget adoption process as specifically listed in Appendix A of the budget ordinance; (13) Agreements to pay court-ordered amounts, to pay workers compensation claims, and to settle claims pursuant to the Policy Regarding Settlement of Certain Negligence and Tort Claims Against Forsyth County in Limited Circumstances; and (14) Agreements to retain outside legal counsel and to pay litigation expenses, as recommended by the County Attorney.

Appropriations for the Winston-Salem/Forsyth County Schools are subject to allocation by purpose, function, and project as shown below. Increases or decreases in the amount of County Current Expense and Capital Outlay appropriations allocated to a purpose, function, or project for the Winston-Salem/Forsyth County Schools of 25% or more must receive the prior approval of the Board of Commissioners. If any amendments to these appropriations are required to reflect changes in State or Federal funding, such amendments shall be submitted by the School System to the County on or before October 18, 2024.

For Fiscal Year 2024-25, the total annual County Maintenance of Effort funding for behavioral health services is \$4,026,677. This appropriation is found within Behavioral Health Services set forth below in addition to \$100,000 in Emergency Services for the Community Paramedicine Program, \$250,000 in the Department of Social Services for Child and Adult placements, and \$431,673 in the Sheriff's Office for the Men's Behavioral Health Unit at the Law Enforcement Detention Center. Additionally, \$466,238 of Behavioral Health Reserved Fund Balance is appropriated, including \$327,241 for a Women's Expanded Behavioral Health Services program in the Sheriff's Office at the Law Enforcement Detention Center and \$138,997 for pilot programs in Behavioral Health Services.

GENERAL FUND

EMERGENCY MANAGEMENT	596,140
EMERGENCY SERVICES	27,849,477
SHERIFF	75,868,716
FAMILY JUSTICE CENTER	400,417

ENVIRONMENTAL ASSISTANCE AND PROTECTION	I	3,043,975
BUILDING INSPECTIONS		602,540
ANIMAL SHELTER		1,453,036
YOUTH SERVICES		2,463,715
HEALTH AND HUMAN SERVICES		486,256
SOCIAL SERVICES		57,477,546
PUBLIC HEALTH		27,711,295
BEHAVIORAL HEALTH SERVICES		6,390,236
FORSYTH TECHNICAL COMMUNITY COLLEGE Current Expense Capital Outlay	\$ 11,696,690 455,000	12,151,690
WINSTON-SALEM/FORSYTH COUNTY SCHOOLS Instructional Programs Regular Special Population Alternative School Leadership Co-Curricular School Based Support Budget Reserve (Classified Pay) Computer Refresh (one-time) Total Instructional Programs Support Services Support and Development Special Population Support Alternative Programs Support Technology Support Operational Support Financial and Human Resources Accountability System-Wide Pupil Support Policy, Leadership & Public Relations Total Support Services Ancillary Services Community Services Nutrition Services Nutrition Services Non-Programmed Charges Charter Schools Capital Outlay Regular Special Population Operational Support Accountability Systemwide Transfer to Education Facilities Fund Transfer to County Facilities Fund	\$54,291,367 9,018,081 2,669,342 16,604,492 4,644,508 19,489,212 500,000 2,071,000 \$109,288,002 \$2,422,632 608,294 400,188 2,521,024 31,753,749 6,457,033 1,029,302 1,440,232 3,744,206 \$50,376,660 \$65,905 13,959 \$79,864 \$10,288,349 \$857,208 135,000 2,970,748 1,500 2,000 1,735,000 1,735,000 1,706,805	477 444 400
Transfer to County Facilities Fund Total Capital Outlay	1,706,805 \$7,408,261	177,441,136
N.C. COOPERATIVE EXTENSION SERVICE		2,237,070

GENERAL FUND APPROPRIATIONS		\$ 583,718,640
DEBT SERVICE		88,758,055
OPERATING BUDGET SUBTOTAL		\$494,960,585
NON-DEPARTMENTAL Motor Vehicle Subfund General Contingency County-wide Salary Savings Other Services & Adjustments Employee Salary Adjustments Reserve for Community Grants Prior Year Encumbrances	\$ 2,250,000 950,000 (4,000,000) 8,228,648 4,685,781 295,000 1,800,000	14,209,429
COMMUNITY GRANTS		1,922,250
TAX ADMINISTRATION		8,649,306
REGISTER OF DEEDS		1,733,634
BOARD OF ELECTIONS		2,687,097
COMMUNICATIONS		607,481
COUNTY COMMISSIONERS & MANAGER		2,147,539 1,717,567
PURCHASING ATTORNEY		128,140
MAPFORSYTH		1,269,967
MANAGEMENT INFORMATION SERVICES		9,288,865
HUMAN RESOURCES		2,218,061
GENERAL SERVICES		18,676,227
FINANCE		2,573,439
BUDGET & MANAGEMENT		670,341
PLANNING & DEVELOPMENT SERVICES		1,900,560
AIRPORT		3,788,880
COMMUNITY AND ECONOMIC DEVELOPMENT Transfer to 2025 Housing GPO	\$4,387,613 60,000	4,447,613
PARKS		10,247,595
LIBRARY		9,903,349

LAW ENFORCEMENT EQUITABLE DISTRIBUTION SPECIAL REVENUE FUND

EQUIPMENT AND PAYMENTS TO OTHER AGENCIES \$ 200,811

EMERGENCY TELEPHONE SYSTEM SPECIAL REVENUE FUND

PROJECTS \$833,000

O. MOSER SPECIAL REVENUE FUND

ASSISTANCE TO THE ELDERLY

\$ 50,000

TOTAL APPROPRIATIONS

\$ 584,802,451

SECTION 3. CONTINGENCY. Contingency funds shall be used only for unanticipated fiscal requirements affecting the continuing operations of departments of County government.

SECTION 4. COMPENSATION AND ALLOWANCES OF ELECTED OFFICIALS. The salaries of elected officials, including County Commissioners, the Sheriff, and the Register of Deeds, are adjusted effective July 1, 2024, in accordance with the average performance adjustment for eligible regular employees of 3.63%. The compensation for the Board of Commissioners shall be as follows: (1) For the fiscal year beginning July 1, 2024, and ending June 30, 2025, compensation for the Chairman shall be \$1,275 bi-weekly; compensation for the Vice-Chair shall be \$1,184 bi-weekly; and compensation for other Commissioners shall be \$1,094 bi-weekly. (2) In-county travel and expense allowance is included in the annual compensation for each Commissioner. (3) Out-of-county travel and expenses shall be reimbursed to each Commissioner in accordance with actual expenses incurred consistent with prevailing County policy. (4) Fringe and related benefits will be furnished in accordance with funds budgeted.

Compensation for the Winston-Salem/Forsyth County Board of Education shall be the equivalent of 75% of the Board of County Commissioners salaries for the respective positions.

SECTION 5. SHERIFF'S AND REGISTER OF DEEDS' EMPLOYEES. Pursuant to the provisions of N.C.G.S. 153A-103, the Sheriff and the Register of Deeds have the exclusive right to hire, discharge, and supervise the employees in their respective offices, subject to legal limitations, and each deputy appointed by the Sheriff and the Register of Deeds shall serve at the pleasure of the Sheriff and the Register of Deeds respectively; however, the Board of County Commissioners shall fix the number of employees in the offices of the Sheriff and the Register of Deeds, subject to the Board's further authority to review the use and necessity of the Sheriff's and the Register of Deeds' vacant positions, in any manner, including but not limited to, the County's vacancy review process. The total number of authorized full-time positions in the Sheriff's Office may not exceed 586, and the total number of authorized part-time positions in the Sheriff's Office may not exceed 24. Of the total authorized positions in the Sheriff's Office may not exceed 285. The total number of authorized full-time positions in the Register of Deeds Office may not exceed 21.

SECTION 6. AD VALOREM TAX LEVY. There is hereby levied for the fiscal year beginning July 1, 2024, and ending June 30, 2025, an ad valorem property tax on all property having a situs in Forsyth County as listed for taxes as of January 1, 2024, at a rate of \$0.6778 on each one hundred dollars (\$100) assessed value of such property pursuant to and in accordance with the Machinery Act of Chapter 105 of the North Carolina General Statutes and other applicable laws. Property shall be assessed at one hundred percent (100%) of its true value. The estimated revenues from the ad valorem property tax set out in Section 1 of this ordinance are based on an estimated collection rate of ninety-nine and thirty-three hundredths percent (99.33%) of the levy.

SECTION 7. DEBT LEVELING PLANS. It has been the resolve of the Board of County Commissioners that establishing a financial plan for the payment of debt is a fiscally responsible method of managing the tax implications of approved debt issuances.

Forsyth County established the following financial plans for existing debt:

- Four and three tenths cents (4.3¢) of the \$0.6778 tax rate is designated solely for the Education Debt Leveling Plan.
- Fifty-five hundredths cents (0.55¢) of the \$0.6778 is designated solely for the 2016 Library Debt Leveling Plan.
- Five and forty-five hundredths cents (5.45¢) of the \$0.6778 is designated solely for the 2016 Public Improvement Bonds Debt Leveling Plan.
- One and two tenths cents (1.2¢) of the \$0.6778 is designated solely for the 2019 Courthouse Debt Leveling Plan.

SECTION 8. LEVY OF PRIVILEGE LICENSE AND OTHER TAXES. To the extent authorized by law, there is hereby levied all County license taxes as authorized by Chapters 105 and 153A of the North Carolina General Statutes (see list of Privilege Licenses in the Appendices of the 2024-2025 Annual Budget Document) and such other taxes as provided in the ordinances and resolutions duly adopted by the Board of Commissioners.

SECTION 9. TAX LEVIES FOR FIRE AND FIRE/RESCUE PROTECTION DISTRICTS. Forsyth County shall maintain a separate revenue fund for each fire and fire/rescue protection district set forth in column (1) below. The following special revenue funds have been previously established or are hereby established to account for the collection of taxes for the districts. There is hereby levied an ad valorem property tax in the districts shown below at a rate set forth in column (2) below per one hundred dollars (\$100) assessed valuation of taxable property as listed for taxes as of January 1, 2024, having a situs within the districts shown below. The revenues estimated from these levies are shown in column (3) below. In addition, where indicated, the amount of Fund Balance shown in column (4) below is appropriated and authorized for payment to the appropriate district. The totals shown in column (5) below are hereby appropriated for the legal purposes for which each district was created, i.e., fire protection or fire and rescue protection. Totals shown in column (6) below reflect Sales Tax proceeds allocated to Fire Tax Districts based on the ad valorem method of distribution, to be transferred to the General Fund to support fire services.

(1)	(2)	(3)	(4)	(5)	(6)
					Sales Tax
					Proceeds and
	Tax	Revenue	Fund Balances	Total	Transfer to
District	Rate	Estimated	Utilized	Appropriation	General Fund
Beeson Cross Roads	.0950	\$395,495	\$15,000	\$410,495	\$114,647
Beeson Cross Rds. SD	.0950	42,758	3,500	46,258	12,316
Belews Creek	.1100	525,751	23,164	548,915	147,588
City View	.1000	49,164	1,270	50,434	14,170
Clemmons	.0800	2,717,724	74,000	2,791,724	584,852
Forest Hill	.1200	13,768	1,173	14,941	4,059
Griffith	.1100	316,799	3,705	320,504	70,563
Gumtree	.1225	110,246	5,782	116,028	32,084
Horneytown	.1500	389,913	11,199	401,112	113,774
King (Forsyth County)	.0850	671,001	0	671,001	195,154
Lewisville	.0900	2,096,459	56,034	2,152,493	561,435
Mineral Springs	.1200	272,691	16,254	288,945	78,201
Mineral Springs SD	.1200	11,261	162	11,423	3,277
Mt. Tabor	.0850	97,726	5,500	103,226	28,111
Old Richmond	.1150	658,542	11,458	670,000	157,257
Piney Grove	.1400	1,064,267	26,984	1,091,251	301,195
Rural Hall	.1050	595,937	18,000	613,937	170,237
Salem Chapel	.1400	150,016	554	150,570	43,017
South Fork	.0800	7,247	100	7,347	1,646
Talley's Crossing	.1000	247,797	8,861	256,658	71,078
Triangle	.0920	139,137	1,033	140,170	39,270
Union Cross	.1350	461,966	8,092	470,058	131,976
Vienna	.0850	872,127	42,000	914,127	246,789
Walkertown	.1000	479,649	12,725	492,374	136,889
West Bend	.0900	68,951	2,283	71,234	18,666
Countywide Fire	.0039	519,316	0	519,316	148,819
Total		\$12,975,708	\$348,833	\$13,324,541	\$3,427,070

<u>SECTION 10. EMPLOYEE HEALTH BENEFITS INTERNAL SERVICE FUND.</u> The following financial plan for expenses for the Employee Health Benefits Internal Service Fund is hereby approved.

Estimated Revenues		Estimated Expenses		
Premiums	\$34,351,608	Administrative Fees	\$ 3,936,163	
Net Assets Utilized	<u>1,891,465</u>	Claims	31,096,982	
		Wellness	1,079,304	
		Faith Health Chaplaincy	115,624	
		Operating Supplies	<u>15,000</u>	
TOTAL	\$36.243.073	TOTAL	\$36.243.073	

SECTION 11. CAPITAL IMPROVEMENT PLAN. The Proposed 2025-2030 Major Capital Improvements Program included in the Capital Improvements Plan Section of the FY 2024-2025 Annual Budget Document is included for information only. Final approval of any project is subject to subsequent action by the Board of Commissioners.

SECTION 12. LAW ENFORCEMENT OFFICER SPECIAL SEPARATION ALLOWANCE FUND. The Fiscal Year 2024-2025 Adopted Budget includes \$3,176,786 of fund balance previously held in the General Fund for the future payment of Law Enforcement Special Separation Allowance benefits. This fund balance has accrued over several years and the Chief Financial Officer is directed to no longer reserve these funds moving forward.

SECTION 13. AMERICAN RESCUE PLAN ACT FUNDS. The adopted budget includes a transfer of \$3,235,351 in American Rescue Plan Act funds from the Pandemic Relief Special Revenue Fund. This funding is from interest earnings that have been appropriated within the Pandemic Response Special Revenue Fund and reversions and is \$2,829,364 less than the \$6,064,715 that has been appropriated the past three fiscal years as part of the revenue loss calculation for the 2020 calendar year as outlined in the Treasury guidance. These funds will be used by the County to provide government services, including operating expenses for public safety and emergency services, as set forth in this budget.

SECTION 14. FEDERAL PROCUREMENT POLICY MICRO-PURCHASE THRESHOLD. The County has qualified as a low-risk auditee in accordance with the criteria set forth in 2 C.F.R. § 200.520. Therefore, in accordance with 2 C.F.R. § 200.320(a)(1)(iv)(A) and the applicable provisions of North Carolina law and in order to promote the expeditious and efficient purchase of goods and services, the County hereby self-certifies the following micro-purchase thresholds:

- (a) \$30,000 for the purchase of apparatus, supplies, materials, or equipment;
- (b) \$30,000 for the purchase of construction or repair work;
- (c) \$50,000 for the purchase of services not subject to competitive bidding under North Carolina law; and
- (d) \$50,000 for the purchase of services subject to the qualifications-based selection process in the Mini-Brooks Act, G.S. 143-64.31; provided that such threshold shall apply to a contract only if the County has exercised an exemption to the Mini-Brooks Act, in writing, for a particular project pursuant to G.S. 143-64.32. The Board of Commissioners hereby delegates authority to grant such exemptions to the County Manager. If the exemption is not authorized, the micro-purchase threshold shall be \$0.

In the event that the County receives funding from a federal grantor agency that adopts a threshold more restrictive than those contained herein, the County shall comply with the more restrictive threshold when expending such funds.

The County shall maintain documentation to be made available to a federal awarding agency, any pass-through entity, and auditors in accordance with 2 C.F.R. § 200.334.

SECTION 15. GRANTEE ORGANIZATION AGREEMENTS.

- (a) The Board of Commissioners is concerned that the County's strong financial condition at present may create unrealistic expectations among some grantee organizations that County financial support will continue indefinitely or regularly increase in the future. There may also be a perception in the community that the County is always a likely source of financial assistance for various capital fund drives or special projects. The County's first priorities must always be those services and functions which counties are required by law to provide. Because the County's revenues are very responsive to changes in the local economy, even a slight economic downturn might require a reduction or withdrawal of County support for such organizations, projects and fund drives. A caution to this effect shall be added to grant agreements for Fiscal Year 2024-2025.
- (b) All grant agreements shall also provide that grantee organizations shall immediately notify the County of any substantive changes in their other sources of financial support which might cause them to seek additional County funding in the current year, or in future years, which County funding may not be forthcoming or available.

SECTION 16. WINSTON-SALEM/FORSYTH COUNTY SCHOOLS FUNDING.

(a) Teacher Supplements - It is the intention of the Forsyth County Board of Commissioners that teacher supplement payments funded by the County be used solely to supplement teacher compensation. On March 3, 2020, the citizens of Forsyth County approved the Article 46 Sales Tax Referendum which provided additional funding to the County which may be used for any purpose. It is the intent of the Forsyth County Board of Commissioners that revenue generated from Article 46 will be used entirely for supplemental income for teachers over and above the base year funding level, and these funds will not be used to supplant any prior current expense of the Board of Education's budget. The baseline amount for teacher supplements shall be \$19,798,498 (the amount paid in Fiscal Year 2019-20, excluding the \$3,696,017 funded by the County with a temporary 1-cent property tax). The Board of Education shall report back to the Board of Commissioners annually by December 31 a report that includes the amount it paid for teacher supplements in the prior year as well as a teacher supplement

- schedule demonstrating progress toward achieving the goal of competitiveness with the top five school systems in North Carolina.
- (b) One-Time Funding The Fiscal Year 2024-2025 Adopted Budget includes funding for Winston-Salem/Forsyth County Schools in the amount of \$177,441,136. Of this allocation, \$1,706,805 is one-time funding for bus and school radios that will be transferred to the County Facilities Fund for the County's Radio Upgrade Project. Additionally, \$2,071,000 is directed to be used for a Computer Refresh for Students and Staff, which is approximately half of the request from Winston-Salem/Forsyth County Schools for the computer refresh project.
- (c) Use of Funds As referenced above, the Fiscal Year 2024-2025 Adopted Budget includes funding for Winston-Salem/Forsyth County Schools in the amount of \$177,441,136. It is the intent of the Board of County Commissioners that the increased funds over Fiscal Year 2024 are to be used for their request for Pre-K and for Social Workers.

SECTION 17. FEE SCHEDULE. The fees set forth in the Appendices of the FY 2024-2025 Annual Budget Document, which is incorporated herein by reference, are hereby approved and adopted effective July 1, 2024.

SECTION 18. COUNTY PAY PLAN. The county pay plan, set forth herein in Attachment B, which is incorporated herein by reference, is hereby adopted effective August 17, 2024. The County Manager is directed to implement the pay plan. The County Manager is also authorized to reclassify positions within the same fund, as deemed appropriate and as recommended by the compensation/classification consultant or Human Resources Director.

SECTION 19. BOARD DIRECTED INITIATIVES.

- 1. Conduct a fire study to determine the adequacy of the fire tax and service districts to create a more equitable level of fire and rescue service across the system.
- In light of dramatically increasing property valuations throughout the County, which will be recognized in the 2025 property tax revaluation, communicate with the Volunteer Fire Departments regarding the potential of revenue-neutral fire district tax rate adjustments in Fiscal Year 2025-2026.
- 3. Facilitate a Board discussion and provide proposed criteria and a process for community grants.
- 4. Facilitate a Board discussion and provide proposed criteria and a process for pay-go projects.
- 5. Communicate with WSFCS leadership regarding the \$500,000 allocated in a budget reserve until the Board of Education can provide a comprehensive compensation/classification recommendation for classified salaries, including an estimate of the implementation costs.

SECTION 20. PAY-GO PROJECTS. Pay-Go Projects that are identified by the Board of Commissioners and/or staff will be brought back to the Board of Commissioners for further consideration once the fiscal year closes and year-end results identify possible amounts available for projects that meet the criteria approved by the Board of Commissioners in the above referenced Board Directed Initiative.

SECTION 21. EFFECTIVE DATE. This Ordinance shall become effective July 1, 2024.

Appendix A

Monarch	\$146,200 – Behavioral Health Project 1 \$34,100 – Behavioral Health Project 2	\$180,300
Daymark Recovery Services, Inc.	Behavioral Health	\$1,000,000
Financial Pathways of the Piedmont, Inc.	Behavioral Health	\$19,800
The Enrichment Center-An Affiliated Chapter of the ARC	Behavioral Health	\$19,000
Pathways to Self-Reliance	Behavioral Health	\$5,000
MOJI Coffee and More	Behavioral Health	\$25,000
Imprints Cares	Behavioral Health	\$50,000
Young Men's Christian Association of Northwest North Carolina	Behavioral Health	\$25,000
Union Community Development Center	Behavioral Health	\$25,000
The Shalom Project, Inc.	Behavioral Health	\$40,000
Horizons Residential Care Center	\$40,000 – Behavioral Health Project 1 \$50,000 – Behavioral Health Project 2	\$90,000
Mental Health Association in Forsyth County	Behavioral Health	\$30,000
School Health Alliance for Forsyth County	Behavioral Health	\$99,770
NAMI North Carolina, Inc.	Behavioral Health	\$4,080
	\$50,000 – Behavioral Health Services	Ţ :,; : 3 0
Family Services, Inc.	\$82,215 – JCPC Strengthening Families Program	\$132,215
Nuestra Comunidad, Inc.	Behavioral Health	\$75,000
Forevith Technical Community College	\$162,181 – Behavioral Health	
Forsyth Technical Community College	\$231,673 – NC Opioid Settlement	\$393,854
Exchange Club Center for the Prevention of Child Abuse of North Carolina, Inc.	\$10,000 – Behavioral Health Services \$65,000 – NC Opioid Settlement \$78,000 – JCPC Parent/Teen Solutions Program \$59,700 – JCPC Knock Out Program \$34,400 – JCPC PATTS Program	\$247,100
Greentree Peer Support Program	\$78,000 – Behavioral Health Services \$72,826 – NC Opioid Settlement	\$150,826
Winston-Salem DSA	Behavioral Health	\$2,000
Partners Health Management	Behavioral Health	\$30,000
Addiction Care Recovery Association, Inc.	NC Opioid Settlement	\$88,650
Advancing Forward Healthcare, PLLC	NC Opioid Settlement	\$39,000
ASKK LLC	NC Opioid Settlement	\$20,734
ATS of North Carolina, LLC	NC Opioid Settlement	\$300,000
City with Dwellings	NC Opioid Settlement	\$65,500
HOPE Counseling & Consulting Services, Inc.	NC Opioid Settlement	\$25,000
Insight Human Services, Inc.	\$211,908 – NC Opioid Settlement \$45,000 – JCPC Juvenile Psychological Evaluations Program	\$211,908
Into the Wild	NC Opioid Settlement	\$19,040
Open Hearts Healing Minds Corporation	NC Opioid Settlement	\$15,000
Southern Family Medicine, Inc.	NC Opioid Settlement	\$60,000
The Twenty, Inc.	NC Opioid Settlement	\$20,000
The Wells Center, Inc.	NC Opioid Settlement	\$70,000
Twin City Harm Reduction Collective Young Women's Christian Association of	NC Opioid Settlement \$83,335 – NC Opioid Settlement	\$480,300
Winston-Salem and Forsyth County, Inc.	\$71,010 – JCPC Teen Court Program \$86,935 – JCPC Work and Earn It Program	\$241,280

Authoring Action	JCPC Just Us Program	\$33,333
Aspira Vauth & Family Inc	JCPC Kids at Work, The Connection, and	\$125,191
Aspire Youth & Family, Inc.	Forward Focus Forsyth Programs	\$125,191
Triad Restorative Justice	JCPC RESTART and Impact Circles	\$80,000
That Residiative Justice	Programs	\$60,000
Youth Collaborative Inc.	JCPC Project X Program	\$191,568
KRE8ivU, Inc.	JCPC A.R.I.S.E. Forsyth Program	38,000
ABC of North Carolina	Community Grants	\$25,000
Arts Council	Community Grants	\$100,000
Children's Law Center	Community Grants	\$50,000
Crisis Control Ministry	Community Grants	\$25,000
Eliza's Helping Hands	Community Grants	\$15,000
Experiment in Self-Reliance	Community Grants	\$90,000
Friendship Resource Center	Community Grants	\$25,000
HARRY Veterans Community Outreach	Community Grants	\$75,000
Memorial Industrial CDC	Community Grants	\$5,000
Neighborhood's Hands	Community Grants	\$100,000
Old Salem	Community Grants	\$125,000
RiverRun Film Festival	Community Grants	\$15,000
Union Community Development Corporation	Community Grants	\$100,000
Center for Creative Economy	Community Grants	\$25,000
Kernersville Chamber of Commerce	Community Grants	\$5,200
Piedmont Triad Film Commission	Community Grants	\$30,000
Senior Services	Community Grants	\$385,000
Shepherd's Center of Winston-Salem	Community Grants	\$35,000
Shepherd's Center of Kernersville	Community Grants	\$24,000
Family Services	Domestic Violence Center Capital Campaign	\$100,000
Miracles in Sight	Capital Campaign	\$50,000
MUSE Winston-Salem	Capital Campaign	\$50,000
YMCA	Reach Center Capital Campaign	\$50,000
Horizons	Capital Campaign	\$50,000